

Monitoring, Evaluation, and Reporting Indicator Reference Guide



MER 2.0 (Version 2.7) September 2023

THIS PAGE IS INTENTIONALLY LEFT BLANK.

Table of Contents

Table of Contents	3
Tables & Figures	5
Abbreviations	6
Acknowledgments	8
Overview	9
Person-Centered Monitoring	
MER Reporting Requirements	
Disaggregated Monitoring	
Location:	
Age:	
Sex:	
Key Populations:	
Priority Populations:	
Types of PEPFAR Support:	
Disaggregation Types:	
Required Disaggregations:	
Conditional Disaggregations:	
Optional Disaggregations:	
PEPFAR Support to Communities and Sites	
DSD:	
TA-SDI:	
Support in Centrally Supported Areas:	
Age Disaggregations:	
Host Country National Program	
Host Country Targets	
Host Country Results	
Reporting MER Results in DATIM	
Routine Data Cleaning & Completeness Checks	
Data Entry and Review Process Overview	
Implementing Partner Review Process	
Agency Review Process	
Interagency Review Process	
Data Review Completeness Tools	
MER Data Cleaning and Completeness Review Favorites	
Auto-Population of HTS_TST Modalities:	
Auto-Sum Numerators and Denominators:	
MER Indicator Narratives	
Guiding Narrative Questions	
Implementing Mechanism (IM) Indicator Narratives	
USG Technical Area Indicator Narratives	
USG Public OU level Technical Area Indicator Narratives	
Host Country Indicator Targets & Results Narratives	
Justification Narrative	
Source Narrative	
Initiative-Specific Narratives	
Calculated Indicators	
Standardized Health Data Exchanges & Surveillance Systems	26
Commitment to data transparency	26
Key Updates and Changes: MER v2.6.1 to MER v2.7	27

Indicator Trainings:	27
New Disaggregations:	27
Indicator Definition Clarifications	28
Changes in Reporting Frequency:	28
Retired Disaggregations:	28
Retired Indicators	28
How to Read a PEPFAR Indicator Reference Sheet	34
PREVENTION INDICATORS	35
AGYW_PREV	
GEND_GBV	44
KP_MAT	
KP_PREV	49
OVC_SERV	54
PP_PREV	64
PrEP_CT	69
PrEP_NEW	72
TB_PREV	75
VMMC_CIRC	78
TESTING INDICATORS	
CXCA_SCRN (including CXCA_SCRN_POS)	
HTS_INDEX	86
HTS_RECENT	93
HTS_SELF	
HTS_TST (including HTS_TST_POS)	
OVC_HIVSTAT	
PMTCT_EID	124
PMTCT_FO	
PMTCT_HEI (including PMTCT_HEI_POS)	
PMTCT_STAT (including PMTCT_STAT_POS)	
TB_STAT (including TB_STAT_POS)	139
TREATMENT INDICATORS	141
CXCA_TX	142
PMTCT_ART	146
TB_ART	148
TX_CURR	150
TX_ML	154
TX_NEW	160
TX_RTT	164
TX_TB	168
VIRAL SUPPRESSION INDICATORS	
TX_PVLS	
HEALTH SYSTEMS INDICATORS	
HRH_PRE	
LAB_PTCQI	
SC_ARVDISP	
SC_CURR	192

HOST COUNTRY INDICATORS	195
DIAGNOSED_NAT	196
TX_CURR_NAT	198
VL_SUPPRESSION_NAT	200
PMTCT_STAT_NAT	202
PMTCT_ART_NAT	204
VMMC_CIRC_NAT	206
VMMC_TOTALCIRC_NAT	207
HRH_STAFF_NAT	208
KP_MAT_NAT	210
MONITORING SPECIAL INITIATIVES	
DREAMS NEXTGEN	212
Cervical Cancer Screening and Treatment	214
APPENDICES	215
Appendix A: Key Populations Classification Document	216
Appendix B: DQA of National and Partner HIV Treatment and Patient Monitoring Systems	217
Appendix C: Site and SNU Attributes and Epidemiologic Estimates	227
Appendix D: Illustrative eligible services for Active OVC beneficiaries (children and caregivers)	229
Appendix E: Global OVC Graduation Benchmarks Matrix	232
Appendix F: COP23 Guidance for Peace Corps Target Setting/Reporting for OVC_SERV Activities	234
Appendix G: Central Support	236
Appendix H: Monitoring Mortality Among PLHIV	239
Appendix I: Proposed HIV-Specific Short Cause of Death List	241
Appendix J: Visual Representation of TX_CURR, TX_ML, TX_NEW, and TX_RTT	242
Appendix K: Points of Data Aggregation for Greater Reporting Accuracy	
Tables & Figures	
Figure 1: PEPFAR Monitoring: Going from Process to Impact	9
Figure 2: Patient-Centered Monitoring in PEPFAR	
Figure 3: Comparison of Patients on Treatment from Different Data Systems in PEPFAR OU	12
Figure 4: Indicator Reporting Frequency and the PEPFAR Fiscal Year	
Table 1: Evolution of PEPFAR Finer Age Bands for Results Reporting	
Table 2: Host Country Indicators by Reporting Level, Targets, and Results	
Figure 5. MER Data Flow from the Site to Country Level	
Figure 6. MER Data Entry and Review Process	
Figure 7. MER Result and Target Review Favorites in DATIM	
Figure 9: Auto-Population of HTS_TST From Associated Indicators	
Figure 10: Calculated Indicator Examples	
Table 3: Indicator Summary Table	
Table 4: Frequency of Reporting Table	
Figure 11: PEPFAR MER Indicators Infographic	33

Abbreviations

ART antiretroviral therapy

ARV antiretroviral BF breastfeeding

CBS case-based surveillance

COD cause of death

COP PEPFAR Country Operational Plan
CQI continuous quality improvement
CRVS civil registration and vital statistics

CXCA cervical cancer

DATIM Data for Accountability, Transparency, and Impact

DQA data quality assessment

DREAMS Determined, Resilient, Empowered, AIDS-free, Mentored, and Safe

DSD direct service delivery
EID early infant diagnosis
EMR electronic medical record

FSW female sex worker

FY fiscal year

FBO

GAM UNAIDS Global AIDS Monitoring

faith-based organization

GBV gender-based violence
HCW health care worker
HEI HIV-exposed infant
HIVST HIV self-testing

HRH human resources for health

HTS HIV testing services

IIT interruption in treatment

IM implementing mechanism

IP implementing partner

L&D labor and delivery

LTFU lost to follow-up
KP key populations

KPIF Key Populations Investment Fund
MAT medication-assisted treatment

MER monitoring, evaluation, and reporting indicators

MMD multi-month dispensing

MOH Ministry of Health

MSM men who have sex with men

OVC orphans and vulnerable children

PEP post-exposure prophylaxis

PEPFAR United States President's Emergency Plan for AIDS Relief

PHIA Population-Based HIV Impact Assessment
PITC provider-initiated testing and counseling

PLHIV people living with HIV

PMTCT prevention of mother-to-child transmission

POART PEPFAR Oversight and Accountability Response Team

POCT point-of-care testing
PP priority populations

PrEP pre-exposure prophylaxis

PT proficiency testing

PVLS patient viral load suppression

PWID people who inject drugs
SID sustainability index
SI strategic information

SIMS site improvement through monitoring systems

STI sexually transmitted infection

TA-SDI technical assistance for service delivery improvement

TB tuberculosis

TG transgender people

TX treatment

UNAIDS Joint United Nations Programme on HIV/AIDS

USG United States Government

VL viral load

VLS viral load suppression

VMMC voluntary medical male circumcision

WHO World Health Organization

Acknowledgments

Thank you to the countless individuals across field teams, civil society, implementing partners, and external stakeholders who participated in the MER Refresh surveys and contributed their valued perspectives and feedback.

MER Committee Members: Aliyah Abdul-Wakil (HQ), Shazad Ahmed (HQ), Grace Ajayi (Botswana), Sisay Alemayehu (Rwanda), Maria Au (HQ), Jordana De Leon (HQ), Rebecca Emong (Uganda), Grace Ferguson (HQ), Theunis Hurter (South Africa), Heather Iufer (HQ), Elizabeth Kamga (Cameroon), Brandon Khuu (HQ), Davies Kimanga (Kenya), Gonza Omoro (Kenya), Joe Lara (Mozambique), Neha Mehta (HQ), Vanamala Narasimhan (HQ), Jessica Rose (HQ), Michelle Selim (HQ), Liz Sharp (HQ), Biko Soko (Zambia), Lindsay Templin (Mozambique), Pooja Vinayak (HQ), Stanley Wei (HQ)

Program Area Leads: Shabeen Ally, George Alemnji, Gretchen Bachman, Michelle Chevalier, Emily Coard, Robyn Eakle, Erin Eckstein, Katy Godfrey, Rachel Golin, William Miller, Kristopher Mills, Sarah Nabukera, Paul Pierre, Janet Saul, Liz Sharp, Eric Takang, Hilary Wolf, Michelle Zavila

Data Use for Impact Team (DUIT) Program Area POCs: Marie Davis, Grace Ferguson, Matias Grande, Parviez Hosseini, Sara Herbst, Austin Jones, Lorin Letcher, Phatsimo Masire, Marydale Oppert, Kris Panico, Paige Schoenberg, Michelle Selim, Liz Sharp, Christie Toolin, Steven Towers, Ed Vallejo, Pooja Vinayak, Gabrielle White, Michelle Yang, Nicole Zender

Headquarters Subject Matter Experts: Thank you to the **many** SMEs that contributed their time and expertise into developing and refining the MER indicators.

Overview

PEPFAR's focus on optimizing impact is a driving force behind global efforts to end HIV/AIDS as a public health threat. PEPFAR supports communities and host country governments to reach the UNAIDS 95-95-95 global goals: 95 percent of people living with HIV know their HIV status, 95 percent of people who know their HIV status are accessing treatment, and 95 percent of people on treatment have suppressed viral loads. One key epidemiological parameter of programmatic success is driving the total number of new HIV infections below the total number of deaths from all causes among individuals living with HIV, while also reducing the impact of HIV/AIDS on morbidity and mortality. Progress towards global 95-95-95 targets will be successfully measured, in part, through an effective strategic information framework that not only monitors program outputs, but also key outcomes and programmatic impact.

UNAIDS data shows that many PEPFAR countries have successfully reduced HIV incidence and are at or near global 95-95-95 targets. (Refer to the latest COP Guidance for information on progress towards the UNAIDS targets by country.) As countries reach and maintain their 95-95-95 status, the program monitoring approach will shift to focus on case surveillance and examining viral load suppression gaps to improve programmatic implementation for specific populations not yet at 95-95-95.

Figure 1: PEPFAR Monitoring: Going from Process to Impact



Given the global HIV progress over the past decade, planning, monitoring, and resource allocation must occur at the subnational, community, and site levels in order to achieve the greatest impact. Collection and use of disaggregated data that characterizes the populations (e.g., age, sex, key or priority populations, etc.) served in the lowest geographic areas where HIV services are being provided, and bringing individual level data together across service delivery sites, is critical in understanding where patients are being served and quality outcomes. These data are also important for accountability, commodity planning, and performance management. Overlaying that data with the partners that are supporting the implementation of HIV services can also help us to understand the fidelity with which programmatic interventions are being taken to scale within specific populations and geographic regions.

Globally and within PEPFAR, critical discussions are ongoing around sustainability and the development of a data roadmap that will guide the development and institutionalization of digitized health information systems. GHSD-PEPFAR recognizes that the outcomes of these discussions will provide new opportunities for strengthening and using host country systems for program and patient monitoring. Because discussions are ongoing, MER v2.7 does not explicitly address these topics, but GHSD-PEPFAR anticipates that future iterations will include refined guidance about how to sustainably collect and use data for patient, program monitoring, and accountability.

The objectives of the MER guidance document are to streamline and prioritize indicators for PEPFAR programs; however, MER indicators are not an exhaustive list of all metrics that should be monitored and of analyses that should be conducted by PEPFAR programs and host country governments. PEPFAR programs should continually monitor and assess any acute programmatic issues and collect relevant information for program improvement.

PEPFAR conducts an annual review of MER indicators on to ensure:

- indicators align with the programs planned for implementation and the expectations for both program monitoring and partner management practices;
- indicators reflect any new PEPFAR initiatives and/or emerging programmatic areas;
- indicators align with multilaterals and partner governments to avoid duplication of data collection, where possible;
- continuous alignment within PEPFAR data streams (e.g., HRH, expenditure reporting, SID etc.);

- redundancies are reduced between indicators; and
- the MER guidance and training materials reinforce the relationships within and between indicators.

Granular data by age/sex/population and geography has been a powerful tool to monitor and manage the progress of programs in ending AIDS as a public health threat. As countries continue to reach and maintain progress towards the 95-95-95 targets, there is a need for individual level data systems to address the remaining gaps among specific populations (e.g., clients 15-24 years of age, key populations). Discussions with PEPFAR staff and external stakeholders, as well as feedback submitted through the MER Refresh survey, highlight a need for information based on digitized individual level data systems. Individual level data brought together across service delivery sites can track patients across the clinical cascade and are nimble to assess evolving programmatic questions. Country programs and governments should continue to work to develop individual level EMR, laboratory, surveillance, and other data systems that can monitor patient outcomes in conjunction with other disease areas, especially as the HIV cohort continues to age.

The following indicator requests submitted through the MER Refresh survey are examples of critical information needs that could be answered using individual level data. This information will not be collected through MER this year, but countries should prepare to understand it in the future by utilizing individual level data systems:

- Number of clients with a reactive HIV self-test who received a confirmatory test
- Number of ART patients on specific TPT regimens, including 1HP and 3HP
- ARV patients receiving multi-month dispensation by fine age
- Viral load coverage and suppression among pregnant and breastfeeding women by age
- Individuals with repeated interruptions in treatment, with an understanding of whether these are silent transfers or actual interruptions
- Continuity of treatment for highly mobile clients

Strong surveillance systems are a critical component of a sustainable health systems infrastructure. This has been further illustrated by the COVID-19 pandemic. Health infrastructure, laboratory systems, and surveillance systems developed for HIV have been utilized in the COVID-19 response, with HIV and COVID-19 data reviewed together. Additionally, individual level data from systems across service delivery sites will be integral in determining gaps across the clinical cascade that developed during the COVID-19 pandemic. With countries at or nearing global 95-95-95 targets, it is important that other pandemics or crises do not negatively impact patient outcomes and the health of people living with HIV. Therefore, drilling down to the individual level and tailoring programs to specific populations will be necessary to maintain people on life-long ART and continue to close these final gaps.

PERSON-CENTERED MONITORING

The MER indicators strive to drive program monitoring to a more patient-centered approach. Per the 2022 WHO Consolidated Guidelines on Person-Centred Strategic Information, person-centered monitoring refers to a shift from measuring services (e.g., the number of HIV tests or people on treatment) to monitoring people at the center of their access to linked HIV and health services. In essence, this marks a shift to better support the clients accessing services by focusing more on their individual health outcomes. Figure 2 illustrates this approach within PEPFAR. Data systems for prevention and treatment must be adapted to support the differentiated service delivery models.

Person-centered monitoring and care is a best practice in serving both the needs of the patient and the goals of reaching the UNAIDS 95-95-95 targets more broadly. To reach global targets, all people living with HIV (PLHIV) must be identified, linked immediately to treatment, and have continuity of treatment to achieve viral suppression. If PLHIV do not have easy access to their medication, they are at risk of poor clinical outcomes, ongoing transmission

National Environment Local Environment

Figure 2: Patient-Centered Monitoring in PEPFAR

PEPFAR Systems Person

and costly interventions are needed to track them. Focusing on individual-level data enables a focus on person-centered care, by enabling programs to understand gaps and challenges regardless of where clients seek care depending on their changing needs. Further information on the use of individual level data can be found in Appendix K.

Both the MER Guidance and the 2022 WHO Consolidated Guidelines on Person-Centred Strategic Information underscore the importance of tracing patients whose treatment has been interrupted. PEPFAR defines interruption in treatment (IIT) as no clinical contact for 28 days after the last scheduled appointment or expected clinical contact. This is equivalent to the WHO concept of loss to follow up (LTFU). The use of the 28-day standard for IIT and LTFU is critical to promote timely identification of patient outcomes among patients known to have missed clinical visits or drug pickups. Patients should be traced in an active, safe, and confidential way that assures sustained adherence to treatment moving forward. Health care workers should leverage best practices to reach patients experiencing IIT, while protecting confidentiality. Interruptions in antiretroviral treatment can cause viral load to rebound in as little as 1 to 2 weeks in PLHIV that were previously suppressed on ART. The longer a patient remains off treatment, the greater the likelihood that their viral load will rebound to a point of no longer being undetectable.

Because undetectable viral load means that patients cannot transmit HIV (U=U), it is important to maintain viral suppression among patients on ART. As patients will live full healthy lives taking lifelong ART, it is critical to have differentiated models of services delivery and to ensure patient level data systems include the functionality and provide the information necessary to maintain clients across differentiated service delivery models.

Site level aggregate reporting systems were useful 10 years ago when HIV treatment services were only available to the sickest, patient movement was limited, and ART coverage was 50%. Now, with lifelong ART, test and start, differentiated service delivery models, and over 80% of PLHIV on ART, many countries have digitized service delivery data and are moving to digitized individual level data reporting/surveillance/analytic systems. Using individual level data systems for patient management and program management, at a minimum, requires uniquely identifying individuals and deduplicating their records across sites. One of the PEPFAR-supported countries has done this by scaling EMR implementation, bringing all the EMR data into a data repository, and deduplicating these patient records across all treatment sites. Figure 3 shows the difference between the number of patients on treatment from the (1) aggregate data system, (2) patient level EMR, and (3) de-duplicated patient level data repository. The de-duplicated patient data enabled the country to distinguish true patients with interrupted ART from ones who silently transferred.

Additionally, using the de-duplicated individual level data rather than the aggregate site level data resulted in a more accurate count at 16% fewer patients on treatment, describing the actual patient gaps.

Comparison of Patients on Treatment from (1) Aggregate Data System, (2) Patient Level EMR System and (3) National Data Repository 140,000 120.000 **Number of Patients** 100,000 80.000 60,000 40,000 20,000 0 TX_PVLS N TX_CURR TX_PVLS D Aggregate Data System (ADS) ■ Patient Level EMR ■ National Data Repository (NDR)

Figure 3: Comparison of Patients on Treatment from Different Data Systems in PEPFAR OU

MER REPORTING REQUIREMENTS

Quarterly program results document site-level achievements realized in each quarter of the U.S. government fiscal year (October 1 – September 30). MER data are due on a standard cycle approximately 45 days after each reporting period ends. Refer to the PEPFAR Data Calendar for key deadlines and data cleaning dates.

PEPFAR MER indicators vary in periodicity of reporting. Different indicators reflect different time periods for services being provided. Quarterly indicators are those indicators focused primarily on the clinical cascade: HIV case finding, diagnosis, linkage, treatment, continuity of treatment, and viral load suppression. Semi-annual indicators are those focused primarily on HIV prevention and supply chain monitoring. Annual indicators are those focused primarily on health systems and host country reporting.

Figure 4: Indicator Reporting Frequency and the PEPFAR Fiscal Year







Based on programmatic gaps in case finding, linkages, index testing scale-up, and continuity of treatment, some indicators such as HTS_TST, HTS_TST_POS, HTS_RECENT, HTS_INDEX, TX_ML, TX_RTT, TX_NEW, and linkages should be monitored by PEPFAR programs more frequently (e.g., weekly) than what is required in the MER. Moving to real-time (or near real-time) monitoring of key indicators helps to ensure that rapid actions are taken to course correct areas of underperformance well before the next POART.

Please contact GHSD SI@state.gov with any additional questions about the MER-related reporting requirements.

DISAGGREGATED MONITORING

Disaggregation of data is key to understanding if PEPFAR-supported services are reaching the intended beneficiaries and locations. Triangulation of routine program data with underlying geographic, demographic, and epidemiologic data is fundamental to PEPFAR planning, monitoring, and reporting processes. To ensure that no one in need of services is being left behind, PEPFAR requires the routine disaggregation of data by the following categories, where applicable:

Location: PEPFAR clinical indicators are disaggregated to the facility-level. Where services are provided in the community, data are reported at an intermediate community level (e.g., ward, sub-district, or district). PEPFAR analyses for planning and support focus on the subnational level (e.g., district).

Age: To advance the standardization of patient monitoring and routine health information systems, PEPFAR requires standardized reporting by five-year age bands. PEPFAR programs are required to report on the following standard age groups: <1, 1-4, 5-9, 10-14, 15-19, 20-24, 25-29, 30-34, 35-39, 40-44, 45-49, and 50+. Starting in FY23, the age bands for all treatment and viral suppression indicators were expanded to 50-54, 55-59, 60-64, and 65+. It is recommended that country teams review data on life expectancy and new infections and prepare to extend in-country and/or national reporting systems beyond the 50+ age band threshold as appropriate.

Sex: PEPFAR Indicators are disaggregated by biological sex (male or female), where applicable.

Key Populations: Reporting of key population disaggregations has been required since FY 2020 for settings where it is safe to collect this data. Both clinical and key population-specific partners should complete these disaggregations, but only if it is safe to maintain these files and report. **The first priority of data collection and reporting of program data for key populations must be to DO NO HARM!** These data must be managed confidentially to ensure the identities of individuals are protected and to prevent further stigma and discrimination of key populations.

The key populations disaggregations for clinical indicators are as follows: people who inject drugs, men who have sex with men, transgender people, female sex workers, and people in prison and other closed settings.

Key populations disaggregations are included for the following indicators: KP_PREV, HTS_TST, HTS_RECENT, HTS_SELF, PrEP_NEW, PrEP_CT, TX_NEW, TX_CURR, TX_ML, TX_RTT, and TX_PVLS. However, it is important to note that an individual's inclusion in some key populations is subject to change over time (e.g., an individual may engage in sex work or inject drugs for specific periods in their life) and should be assessed at each clinical encounter to ensure accurate reporting of these disaggregations on indicators such as TX_CURR.

The PEPFAR key populations reporting guidance is designed to avoid double counting and ensure that the KP data reported can be meaningfully interpreted. Despite persons potentially falling into more than one KP disaggregate (e.g., an FSW who injects drugs, MSM that is currently incarcerated), implementing partners should be instructed to **report an individual in only one KP category** with which she/he/they is most identified in MER indicators. This guidance applies to all key populations-associated indicators. Refer to the key populations classification document found in <u>Appendix A</u> for additional information on how to assess the needs of key populations client. Where it is safe to do, individual level data systems are better placed to handle the full intersectional identities and risk behaviors of key populations.

Priority Populations: PP_PREV includes a series of optional priority population types for reporting. Please note that although reporting of the priority populations disaggregation is optional, it is highly recommended.

Types of PEPFAR Support: To understand the level of support and the type of investments being provided, data are disaggregated by either direct service delivery (DSD) or technical assistance for service delivery improvement (TA-SDI). More information on these categories is provided in the section below.

DISAGGREGATION TYPES:

There are 3 categories of MER indicator disaggregations, which can be seen in the indicator reference sheets and the DATIM data entry screens.

Required Disaggregations: Required indicates that this indicator disaggregate is required for all countries that have programming for this area. This means that if the country supports a program area, defined by budget and targets set during the COP process, then it is required to report results.

Conditional Disaggregations: Conditional disaggregates include those for which some additional condition must be fulfilled. There are two main types of conditional indicator disaggregations:

- a. Disaggregations for those programs that have received initiative-specific funds for special programming such as DREAMS. There is also one full indicator, AGYW PREV, that is conditional and based on DREAMS funding.
- b. Disaggregations for which field teams have received permission or a waiver from their PEPFAR Program Manager to report on, such as reporting on the coarse age disaggregations instead of the finer age disaggregations. In this case reporting is considered conditional based on written approval from GHSD-PEPFAR.

Optional Disaggregations: Optional disaggregates should be completed by those for which the indicator is useful to determine the success of their program (e.g., priority population disaggregations in PP_PREV).

PEPFAR SUPPORT TO COMMUNITIES AND SITES

Quarterly site-level monitoring by all PEPFAR implementing agencies and partners has provided granular data that demonstrate important differences in patient outcomes and site performance. These results should be used to prioritize resources, staff, and interventions among sites to determine the appropriate extent of support and monitoring needed based on site-level outputs and quality outcomes.

There are 3 categories of PEPFAR support that correspond to attained, scale-up, sustained and centrally supported areas. In areas where PEPFAR is supporting attained, scale-up, and sustained services the type of support should be categorized as Direct Service Delivery (DSD) or Technical Assistance-Service Delivery Improvement (TA-SDI).

In areas where PEPFAR is not providing support at the site level but is providing financial support at the national or subnational levels, then this support should be characterized as Central Support (CS). DSD and TA-SDI include all sites receiving one or more PEPFAR-supported visits during the year. Importantly, site-level quarterly results, SIMS or other QA/QI data, and CLM data should be analyzed and used to determine the number of program support visits needed each year to optimize the quality of HIV/AIDS services and impact. PEPFAR teams should work with implementing partners to ensure that programmatic data (including MER and SIMS results) are being used in this way. The key is to ensure that PEPFAR-supported sites receive the appropriate number of technical assistance visits based on their performance. Refer to the "PEPFAR-support definition" section within each indicator reference sheet for indicator-specific DSD and TA-SDI descriptions.

DSD: Individuals will be counted as receiving direct service delivery support from PEPFAR when BOTH of the conditions below are met: Provision of key staff or commodities AND support to improve the quality of services through site visits as often as deemed necessary by the partner and country team.

TA-SDI: Individuals will be counted as supported through TA-SDI when the point of service delivery receives support from PEPFAR that meets **the second criterion ONLY**: **support to improve the quality of services through site visits** as often as deemed necessary by the partner and country team.

1. PEPFAR is directly interacting with the patient or beneficiary in response to their health (physical, psychological, etc.) care needs by providing key staff and/or essential commodities for routine service delivery. Staff who are responsible for the completeness and quality of routine patient records (paper or electronic) can be counted here; however, staff who exclusively fulfill MOH and donor reporting requirements cannot be counted. Each indicator reference sheet includes a list of key staff and/or essential commodities that meet this condition.

AND/OR

2. PEPFAR provides an established presence at and/or routinized support for those services at the point of service delivery. Each indicator reference sheet includes a list of activities that count toward support for service delivery improvement.

SUPPORT IN CENTRALLY SUPPORTED AREAS

In areas where PEPFAR is solely providing financial support at the national, regional, or district level, site level support will be through annual visits. However, to support the host country government with quality monitoring, it is recommended that results reported through national health information systems should be jointly monitored with the government on a quarterly basis. SIMS visits may also be conducted at these sites if quality issues are identified.

Due to the financial investments PEPFAR provides at the above-service delivery area in centrally supported sites and SNUs, it is important that results be provided to ensure that quality assurance initiatives are having the intended impact. PEPFAR programs should be focused on supporting the national program in their respective countries to achieve 90% ART coverage (i.e., 95-95-95) for PLHIV; therefore, it is extremely important to understand the services provided to PLHIV across the entire country.

While patient and beneficiary-support activities have transitioned to government or other support, PEPFAR continues to provide support for overarching activities, such as quality assurance and quality improvement (QA/QI) to ensure that patients continue to receive quality services. As such, PEPFAR will continue monitoring activities in centrally supported sites annually via the following indicators: HTS_TST, TX_CURR, TX_NEW, TX_PVLS, PMTCT_STAT, and PMTCT_ART.

Results in centrally supported areas should be reported once annually at Q4 each year. Site-level data in centrally supported areas should be reported on the Central Support (CS) tab of the DATIM data entry screen for each of the 6 indicators required for centrally supported reporting: HTS_TST, TX_CURR, TX_NEW, TX_PVLS, PMTCT_STAT, and PMTCT_ART. For additional information, please refer to Appendix G: Central Support.

AGE DISAGGREGATIONS:

Required reporting on the five-year age bands was introduced in Q1 of FY 2019. Reporting on these age bands will continue in FY 2024. **Methods of extrapolating or estimating age disaggregated results data are not permitted.** If you have questions, contact your PEPFAR Program Manager and GHSD_SI@state.gov. The table below describes the evolution of the standard, required age bands for PEPFAR reporting from FY 2015 through FY 2024. Note that there are some indicator-specific variations to these requirements.

As of FY 2023 Q3, 24% of PLHIV reported in five-year age bands in TX_CURR are above the age of 50. Collection of expanded age data is needed for planning appropriate HIV services for older adults as well as integrated service needs. As the treatment cohort continues to age, the ability to monitor lifelong patient outcomes is critical. In FY 2022, the TX_CURR 50+ age band was expanded to 50-54, 55-59, 60-64, 65+. In FY 2023, these age bands were expanded for all treatment and viral suppression indicators. There will be a 50+ age band option for circumstances where reporting on 50-54, 55-59, 60-64, 65+ is not feasible.

Please note, while age-bands were collapsed for target setting in COP23 (FY24), five-year age bands will still be required for reporting results. The simplified age bands will be available for comparing results to targets in Panorama for FY 24. GHSD-PEPFAR will continue to monitor implementation and trends by the five-year age bands and expects others within PEPFAR to do the same.

Table 1: Evolution of PEPFAR Finer Age Bands for Results Reporting

	Evolution of PEPFAR Finer Age Bands for Results Reporting								
FY 2015	– FY 2016	FY 2	2017	FY 2	2018	FY 2019	– FY 2022		– FY 2024 dicators only
Age	Sex	Age	Sex	Age	Sex	Age	Sex	Age	Sex
<1	M/F	<1	None	<1	None	<1	M/F	<1	M/F
1-4	M/F	1-9	None	1.0	None	1-4	M/F	1-4	M/F
5-9	M/F	1-9	None	1-9	None	5-9	M/F	5-9	M/F
10-14	M/F	10-14	M/F	10-14	M/F	10-14	M/F	10-14	M/F
15-19	M/F	15-19	M/F	15-19	M/F	15-19	M/F	15-19	M/F
20-24	M/F	20-24	M/F	20-24	M/F	20-24	M/F	20-24	M/F
				25-29	M/F	25-29	M/F	25-29	M/F
				30-34	M/F	30-34	M/F	30-34	M/F
25-49	M/F	25-49	M/F	35-39	M/F	35-39	M/F	35-39	M/F
				40.40	N4 / F	40-44	M/F	40-44	M/F
				40-49	M/F	45-49	M/F	45-49	M/F
50+	M/F	50+	M/F	50+	M/F	50+	M/F	50-54	M/F
								55-59	M/F
								60-64	M/F
								65+	M/F

HOST COUNTRY NATIONAL PROGRAM

PEPFAR works closely with host countries, particularly with Ministries of Health, to jointly monitor the HIV response. Monitoring the host country HIV response is critical to understanding both the achievements and the gaps at the subnational level and within specific populations. Host country data are used to inform PEPFAR programs and guide how PEPFAR resources are allocated. The key program areas for monitoring host country targets and results are: prevention of mother to child transmission programs; key populations; voluntary male medical circumcision; and HIV diagnosis and treatment, including viral suppression.

Host country data are needed from both the national and subnational level. The subnational level is considered the organizational level in which the country team has prioritized their program (PSNU). Data on the host country national program are reported to PEPFAR for all subnational units, regardless of PEPFAR funding supporting these geographical areas; so that the total of the subnational results or targets should equal the total number of national results and targets.

Increasingly, individual level surveillance data are critical to implement and used in conjunction with the MOH to capture data from recent infections to deaths.

At the host country national level, to sufficiently monitor its national response, the host country government's national set of indicators should include the minimum set of harmonized global indicators (UNAIDS Global AIDS Monitoring) and additional indicators that represent the needs of the country's program. The PEPFAR Country team should collaborate with the host country government and other stakeholders to make sure that PEPFAR reporting requirements are taken into consideration in the host country's national set. In constructing its own comprehensive set of requirements for monitoring the USG response in support of the host country national program, each PEPFAR country team will review all PEPFAR essential host country national indicators for applicability to the PEPFAR activities being conducted in the host country.

PEPFAR host country national and subnational level indicators represent results obtained within the entire host country regardless of PEPFAR support. All PEPFAR countries should report host country results at Q4 each fiscal year.

Host country results are also reported at the site-level for a subset of indicators. The majority of these facility-level indicators will be reported through the PEPFAR-MOH data alignment process. In FY24, all PEPFAR bilateral programs are expected to report through the PEPFAR-MOH data alignment on an annual basis for the following indicators: HTS_TST, TX_CURR, TX_NEW, TX_PVLS, PMTCT_STAT, PMTCT_ART, and TB_PREV.

HOST COUNTRY TARGETS

Targets for the host country national and subnational indicators should be reported into DATIM during COP. Developing targets for the next year at the national and subnational levels is an important step in understanding the national program and determining geographic investments (including host country, The Global Fund, and other donors). When PEPFAR better understands the target setting process of the national program, then it is better placed to support the program and to fill necessary impactful programmatic gaps. Please describe the target setting process that the host country employs in the narratives and partnering donors. The national targets should cover the next calendar or fiscal year; the timeframe should be indicated in the narratives.

HOST COUNTRY RESULTS

At Q4 of the USG fiscal year, results from the host country systems should be reported up until the most recent month of collection and include 12 months of data. These may not align with the USG fiscal year end results. These data should be collected continuously at the subnational level. Data should be in line with GARPR and UNAIDS reported data, where available, although they may differ due to different reporting periods. In the narratives, please indicate what months the data include (e.g., October 2023-September 2024; or July 2023 to June 2024). Results should be consistently reported on the same time period to be able to monitor trends over time.

Table 2: Host Country Indicators by Reporting Level, Targets, and Results

HOST COUNT	TRY INDICATOR	RS BY REPORTIN	IG LEVEL,	TARGETS, AND RESU	LTS
Host Country Indicator	Re	porting Level		Results vs. Targets I	Requirements
Indicator Name	National	Subnational	Facility	Targets	Results
DIAGNOSED	Х	Х			Х
HTS_TST			X		
TX_NEW			X		
TX_CURR	Х	Х	X	X	Х
TB_PREV			X		
VL_SUPPRESSION	Х	Х		X	Х
PMTCT_STAT	Х	Х	X	X	Х
PMTCT_ART	Х	Х	X	X	Х
VMMC_CIRC	Х	Х		X	X
VMMC_TOTALCIRC	Х	Х		X	Х
HRH_STAFF			Х		Х
KP_MAT	Х	Х			Х

Red X: Designates those indicators collected through the annual MOH data alignment process.

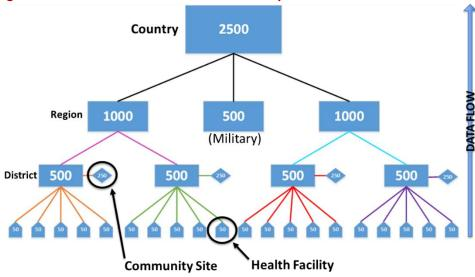
REPORTING MER RESULTS IN DATIM

MER program results are reported in DATIM (Data for Accountability, Transparency, and Impact). Data are reported into DATIM by both implementing partners (IP) and USG staff in country depending on the type of indicator. Please refer to the indicator-specific requirements in the MER for more details.

If you are an implementing partner or USG agency or HQ staff member that needs to access DATIM, visit the following link to request an account: https://register.datim.org/.

Results in DATIM are entered at the facility and community-levels in DATIM and aggregate up to the district, regional and national levels as shown in the data flow diagram below.

Figure 5. MER Data Flow from the Site to Country Level



ROUTINE DATA CLEANING & COMPLETENESS CHECKS

PEPFAR programs are expected to have reviewed, cleaned, analyzed, and interpreted their program results data prior to submission of their results to headquarters. Country teams are expected to conduct routine data cleaning and completeness checks using the Data Review Tool before submitting results in DATIM. For a list of data quality checks used across PEPFAR systems, please refer to the MER Validation Guide on DATIM Support.

There are several levels for data quality checks to be initiated by the responsible person at the site, implementing partner, PEPFAR country agency and interagency, and the headquarters levels. The data quality checks and review include both completeness and logic checks. Completeness checks begin at the site level with routine review of patient level data at the source of collection such as registers, EMRs or patient charts. These patient monitoring tools should be reviewed for entry completeness at each reporting period.

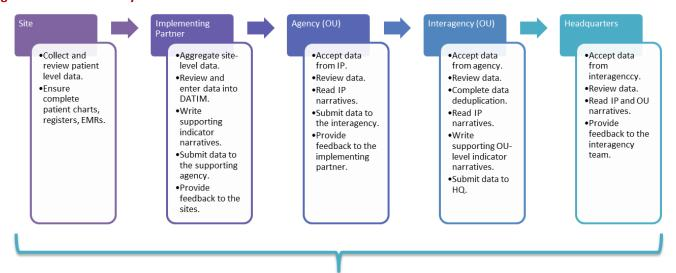
Once implementing partner staff have completed data entry for the reporting period, the IP should confirm the overall completeness of data by reviewing a set of DATIM "Favorites" that display MER indicators' "numerator" value and "denominator" values by disaggregation totals (e.g., total by age/sex, total by service delivery point/test result, total by age/sex/service type, etc.). An overview of DATIM completeness favorites and instructions on how to use them can be found below.

When USG agency staff "Accept" MER results data from IPs within DATIM, these same DATIM Favorites should be reviewed to verify data completeness; if any issues are identified, these should be flagged by the AOR/COR, Activity Manager, or SI point of contact and returned to the IP for corrections or revisions. A set of data validation and logic checks should also be carried out between indicators before data is submitted to Interagency.

DATA ENTRY AND REVIEW PROCESS OVERVIEW

The in-country review of data completeness is a shared responsibility across all stakeholders, including data entry and review by implementing partners, review by agency, and further review and de-duplication data at the Interagency level.

Figure 6. MER Data Entry and Review Process



Responsibility to ensure high quality, accurate data at every level!

Implementing Partner Review Process

- 1. Enter results data.
- 2. Review data for completeness and accuracy.
- 3. If data are complete and accurate, "Submit" data to agency via Data Approvals App.
- 4. If data are <u>incomplete</u>, but can be <u>justified</u>, "Submit" data to agency via Data Approvals App and explain any data completeness issues in indicator narrative.
- 5. If data are incomplete and not justified, return to Step 1.

Once implementing partner staff have completed data entry for the reporting period, they should confirm the overall completeness of data by reviewing the DATIM favorites provided by the "MER Result & Target Review" DATIM dashboard that display MER indicators' "Numerator" value and "Denominator" value by disaggregation totals (e.g., total by age/sex, total by service delivery point/test result, total by age/sex/service type, etc.). If there are data completeness issues, the IP should work to address these problems or acknowledge data completeness limitations within the implementing mechanism indicator performance narrative.

Agency Review Process

- 1. "Accept" data from implementing partner via Data Approvals App.
- 2. Review data for completeness and accuracy.
- 3. If data are <u>complete</u> and <u>accurate</u>, "Submit" data to Interagency via Data Approvals App.
- 4. If data are <u>incomplete</u> but can be <u>justified</u>, "Submit" data to Interagency via Data Approvals App and refer to any data completeness issues identified by partners in the OU-level indicator narrative.
- 5. If data are <u>incomplete</u> and <u>not justified</u>, "Return" data to IP via Data Approvals App and email IP point of contact explaining any issues identified.

Interagency Review Process

- 1. "Accept" data from implementing agency via Data Approvals App.
- 2. Review data for completeness and accuracy.
- 3. Conduct data de-duplication as required across all IMs via the Data De-Duplication App.
- 4. If data are complete, "Submit" data to Global via Data Approvals App.
- 5. If data are <u>incomplete</u> but can be <u>justified</u>, "Submit" data to Global via Data Approvals App and refer to any data completeness issues in indicator narrative.

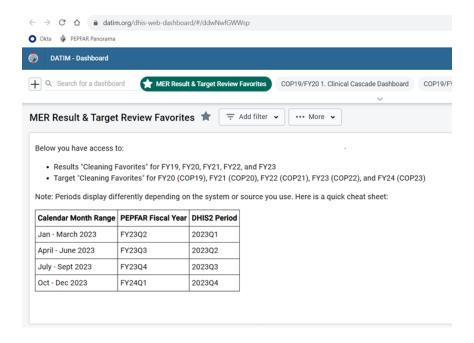
6. If data are <u>incomplete</u> and <u>not justified</u>, "Return" data to agency via Data Approvals App and email agency point of contact explaining any issues identified.

USG Interagency staff should review all submitted data using the DATIM Data Completeness Favorites prior to submission to headquarters; with 3 levels of accountability (IP, agency, interagency), it is expected that data completeness challenges should be identified, addressed, and/or explained as part of the USG technical area indicator narratives. If any data inconsistencies are identified and have not already been documented in the narrative, data must be sent back down to the agency and then to the IP level for the inconsistency to be either reconciled or, if irreconcilable, documented in the narrative.

DATA REVIEW COMPLETENESS TOOLS

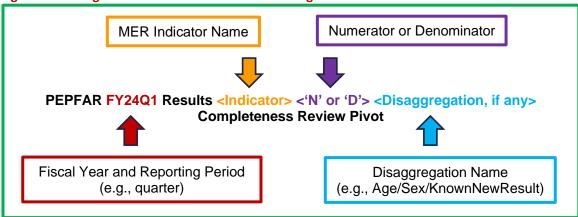
MER Data Cleaning and Completeness Review Favorites (or "Favorites") are saved data query outputs generated from live data within DATIM as submitted by implementing partners. GHSD-PEPFAR has created and shared a list of standard "favorites" globally to help DATIM users validate data for completeness and consistency of entry across their program. These reports emulate the MER data entry screens and allow all DATIM users to review the totals of MER indicators. If the totals are not equal to the users' expected result, users can look at the disaggregated data to see where a data error is present. These favorites are tagged to the "MER Result & Target Review Favorites" dashboard that is accessible to all DATIM users on the main landing page when a user logs into the system as seen in the screenshot below.

Figure 7. MER Result and Target Review Favorites in DATIM



In addition to their availability on the dashboard, the data cleaning favorites can also be found in DATIM's pivot table app. Each canned cleaning favorite uses the following naming convention:

Figure 8. Naming Convention for MER Result and Target Review Favorites in DATIM



If an indicator is calculated by auto-summing other indicators and/or disaggregates, AUTO-SUM" will be present in the favorite's name (as seen underlined in the example for HTS_SELF found below). Also, for testing indicators, "Facility" or "Community" will appear after the fiscal year and reporting section of the favorite name to easily discern testing modalities.

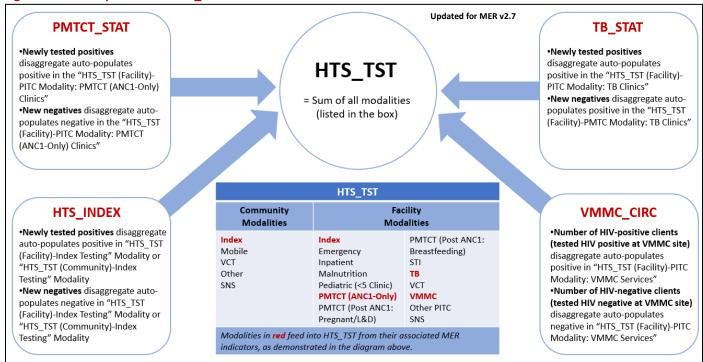
For example, the DATIM favorite to review the results for the distribution of HIV self-test kits (i.e., HTS_SELF) by age, sex, and test kit distribution method is named:

PEPFAR FY24Q1 Results HTS_SELF N <u>AUTO-SUM</u> Age/Sex/HIVSelfTest Directly Assisted/Unassisted Completeness Review Pivot

AUTO-POPULATION OF HTS TST MODALITIES:

The definitions for the PMTCT (ANC1), TB, VMMC, and index HIV testing services modalities have been aligned with their respective parent status indicators (i.e., PMTCT_STAT, TB_STAT, VMMC_CIRC, and HTS_INDEX). Results are no longer entered for these modalities through the HTS_TST indicator directly but are instead entered into the parent indicator and then auto-populated into HTS_TST in an effort to reduce data entry redundancy and reinforce the relationships between indicators. For example, results entered for TB_STAT newly tested positives will auto-populate into the TB modality for HTS_TST within DATIM. DATIM users will still see these modalities on the data entry screen but will no longer be able to enter data directly into the modalities. Once data are entered for the parent indicator, they will be copied into the relevant data entry form for the corresponding HTS modality. For further details, see the diagram below and review the HTS_TST reference sheet.

Figure 9: Auto-Population of HTS_TST From Associated Indicators



AUTO-SUM NUMERATORS AND DENOMINATORS:

To reinforce data quality and reduce data entry, PEPFAR began auto-summing the top-level numerators and denominators for most indicators in FY 2019. For example, the age/sex disaggregations for TX_CURR is summed to obtain the total numerator for TX_CURR. Implementing partners do not need to enter both a numerator and the age/sex disaggregations into DATIM as entering the age/sex disaggregations will auto-sum the numerator. To ensure completeness of reporting where age-related data are not collected fully, an option of 'unknown age' is included in all indicators. Note that an 'unknown sex' option is not available. Data must be collected by sex, at a minimum, to be reported in DATIM. If you have questions about this requirement, contact GHSD_SI@state.gov.

In each indicator reference sheet, within the disaggregations section, the disaggregate group that will be used to autosum the numerator or denominator is highlighted in **BOLD** text. Not all indicators will auto-sum.

MER INDICATOR NARRATIVES

Five types of narratives are required as part of quarterly data submissions: (1) IM level narratives, (2) technical area level narratives, (3) USG public OU level technical area indicator narratives (4) host country results narratives, and (5) initiative-specific narratives. Specific requirements are defined for each type of narrative. In addition, guiding narrative questions were introduced for FY 2018 reporting to provide additional technical detail and continuity within the narratives submitted across PEPFAR countries.

GUIDING NARRATIVE QUESTIONS

Guiding narratives questions have been developed for each PEPFAR indicator to ensure that there is continuity in the technical information reported through the narratives and that this information will be most relevant to subject matter experts in triangulating the narrative data with the quantitative results.

Each indicator has 3-5 questions or prompts included within the indicator reference sheet that should guide **both implementing partners and USG technical area experts** in the development and framing of both the IM and technical area narratives – in addition to the narrative requirements provided in the paragraphs below.

IMPLEMENTING MECHANISM (IM) INDICATOR NARRATIVES

Narratives are required each quarter. These narratives are an opportunity to convey additional context to accompany the quantitative results. IM level narratives are required for each reported indicator and should:

- Respond to the guiding narrative questions defined in the indicator reference sheet, as applicable.
- Provide additional information related to specific data quality concerns or programmatic issues that may impact
 the assessment of partner performance. Indicate whether data quality assessments were conducted during the
 reporting period and the impact the assessment had on the results and program.
- If appropriate, reference specific site-level issues that were encountered during the reporting period that may prevent achievement of the IM target.
- Provide additional information that is useful for the interpretation of the results on an indicator-specific basis.
- Describe the nature of support the partner is providing that qualifies the results to be categorized as Direct Service Delivery (DSD) or Technical Assistance for Service Delivery Improvement (TA-SDI) in accordance with PEPFAR guidance.

USG TECHNICAL AREA INDICATOR NARRATIVES

Technical area level narratives summarize the PEPFAR OU's de-duplicated achievements against targets. These narratives should:

- Respond to the guiding narrative questions defined in the indicator reference sheet, as applicable.
- Provide additional information that would be useful for the interpretation of the results, including specific data quality concerns or programmatic issues that may impact the assessment of overall performance.
- Describe the nature of support the partners are providing that qualifies the results to be categorized as Direct Service Delivery (DSD) or Technical Assistance for Service Delivery Improvement (TA-SDI) in accordance with PEPFAR MER guidance.
- Describe the achievements in light of expected trajectories for the technical area.
- Provide information on data quality assessment (DQA) completion in the last 12 months.
- Address achievements by prioritization level and DSD and TA-SDI support. For example, is there an overlap between PEPFAR and the Global Fund in support for ART services?

USG PUBLIC OU LEVEL TECHNICAL AREA INDICATOR NARRATIVES

In FY24, USG teams should prepare publicly available narratives by indicator to summarize the PEPFAR OU's de-duplicated achievements against targets. These narratives will be shared on PEPFAR Panorama Spotlight and should:

- Respond to the guiding narrative questions defined in the indicator reference sheet, as applicable.
- Align to the PEPFAR Data Governance Policy for publicly available PEPFAR data. No Key Populations disaggregated data, targets, or results are to be included. Do not include site level nor military data.
- Provide additional information that would be useful for the interpretation of the results, including specific data quality concerns or programmatic issues that may impact the assessment of overall performance.
 Describe the achievements in light of expected trajectories for the technical area.

HOST COUNTRY INDICATOR TARGETS & RESULTS NARRATIVES

National level indicator narratives provide an opportunity for teams to discuss the host country response beyond PEPFAR supported activities. For national indicators, both a justification and a source narrative are required for each indicator. Also take note that narratives for both National (_NAT) and Subnational (_SUBNAT) should be recorded in the _NAT narrative section in DATIM.

Justification Narrative

- How does the national number relate to the PEPFAR number?
- What proportion of results does PEPFAR contribute to the national response?

- If the PEPFAR result is larger than the national number, this should be described in detail.
- Note the actual reporting time frame for entered data.

Source Narrative

- What is the source of these data?
- When were these data collected/calculated?

INITIATIVE-SPECIFIC NARRATIVES

Initiative-specific narratives provide an opportunity to better understand key investments and interventions as they relate to PEPFAR's special initiatives (e.g., DREAMS, etc.). These narratives are collected in DATIM and country teams should respond to the initiative-specific prompts and guidance listed in the "Monitoring Special Initiatives" chapter.

CALCULATED INDICATORS

A calculated indicator is a MER indicator that is generated using values that were entered manually via DATIM. Calculated indicators facilitate analysis of MER data and reduce the chance for error introduced by manual calculations. Three types of calculated indicators are shown below. Please refer to Zendesk Article: MER Calculated Indicators Reference Table for a detailed list of calculated indicators and their corresponding calculations. We have also added additional calculated indicators to help understand indicators that involve calculations across time, for these please refer to this Zendesk Article.

Type 1: Sum of disaggregates to Total Numerator

The "Total Numerator" value for each indicator is calculated from the sum of specific disaggregates within the indicator. This prevents discrepancies resulting from entering the total numerator and disaggregates separately.

Example:

TB STAT Total Numerator =

TB_STAT Known Positives by age/sex

- + TB_STAT Newly Tested Positives by age/sex
- + TB STAT New Negatives by age/sex
- + TB_STAT Recently Tested Negatives by age/sex

Type 2: Sum of disaggregates to new disaggregate

Often, there are specific groups of disaggregates that are reviewed on a routine basis. Rather than summing the disaggregates during each analysis, a calculated disaggregate is generated to facilitate the review. In this example, TB STAT POS is calculated to generate the total number of individuals living with HIV documented as part of TB STAT.

Example:

TB STAT POS =

TB_STAT Known Positives by age/sex

+ TB STAT Newly Tested Positives by age/sex

Type 3: Copying of data to new indicator

In many cases, data that are collected as part of one indicator are useful for analysis in another indicator. Rather than require that the same data be entered in multiple places, the data can be entered once and copied to other system-generated indicators. In this example, the number of TB cases living with HIV is collected as part of TB_STAT, and used as the denominator for TB_ART. TB_ART (D) is not entered directly – it is generated automatically using values that were originally entered under TB_STAT.

Example:

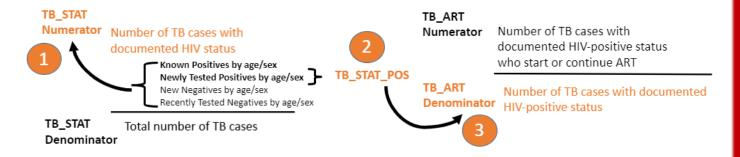
TB_ART Denominator = TB_STAT_POS =

TB_STAT Known Positives by age/sex

+ TB_STAT Newly Tested Positives by age/sex

Figure 10: Calculated Indicator Examples

Calculated indicators are shown in orange.



DATA QUALITY

Reliable data are key to reaching the 95-95-95 goals. Measuring the success of PEPFAR's initiatives requires strong monitoring and evaluation (M&E) systems that can routinely produce high quality data. Efforts to ensure data quality, therefore, are not singular events occurring randomly. Rather, these processes need to become institutionalized as part of the entire data management cycle. Once achieved, data quality helps to ensure that limited resources are used effectively; progress toward established goals is accurately monitored, measured, and reported; and decisions are based on strong evidence.

Over the past 5 years, efforts to ensure a data-driven approach to decision making has allowed global HIV programs to dramatically expand their results and impact in a budget-neutral environment. The combination of strengthened monitoring indicators, information regarding site and service delivery quality, site-specific program results, and a more detailed understanding of the geographic distribution of the burden of disease, has allowed HIV programs to identify exactly where the HIV epidemic is occurring and where programs can maximize their impact in response.

Data quality has always been a focus of global HIV monitoring and reporting efforts. Specifically, all countries conducting programming supported by PEPFAR are expected to have a data quality strategy in place. For example, data quality assessments (DQAs) should be routinely conducted, and action should be taken because of these DQAs. If errors are identified in data, these should be remediated at the point of service delivery as well as in the PEPFAR and host-country reporting systems as soon as possible.

More specifically, as many countries are approaching the UNAIDS 95-95-95 goals, it is more important than ever to understand exactly how many people living with HIV are receiving treatment. Furthermore, it is imperative that countries understand the treatment gaps remaining by location and population to ensure that all PLHIV have equitable access to treatment and are virally suppressed, and that scarce resources are allocated appropriately to areas with the greatest unmet need. As such, we are at a very important moment in the HIV response where accuracy of the data is essential in ensuring that programmatic decisions are made effectively. PEPFAR is committed to ensuring that the data collected through the MER are accurate and timely. It is essential to not only capture high-quality data, but also to continuously use and analyze the data to achieve maximum program impact. The only way to improve the data is to use the data.

Understanding the treatment gaps by location and populations means conducting DQAs by age and sex to correct discrepancies by population that exist in the TX_CURR numbers. Significant shifts in age and sex coverage levels can be observed when TX_CURR numbers are reset based on DQAs.

For more information on data quality, please refer to "<u>Data Quality Assessment of National and Partner HIV Treatment and Patient Monitoring Systems</u>." The approved DQA protocol from this guidance can also be found in <u>Appendix C</u>.

STANDARDIZED HEALTH DATA EXCHANGES & SURVEILLANCE SYSTEMS

At present, the majority of PEPFAR countries are limited to programmatic aggregate data and periodic surveys to describe the HIV care continuum. With greater emphasis on patient-centered monitoring comes a need to understand patient-level data beyond the aggregate indicators.

HIV programmatic aggregate data are not fully de-duplicated (though within antiretroviral treatment programs many are) and do not provide data on the number of people living with HIV or accurate data for total persons diagnosed. Periodic surveys offer individual de-duplicated data, denominators, and the 95-95-95 cascade, but are cross-sectional (one point in time) and are expensive to conduct.

Standardized health data surveillance systems offer countries a mechanism to complement aggregate reporting systems and surveys with quality HIV data that emphasizes individual de-duplicated data to more accurately report the 95-95-95 cascade.

These surveillance systems, when comprehensive, emphasize case finding and case reporting of new diagnoses (including recent infections), identify if the newly diagnosed are linked to treatment, and provide disaggregation by age, sex, geography, and risk. This in turn can trigger a public health response to effectively intervene and make the necessary adjustments from a surveillance and programmatic perspective to prevent new cases as countries strive to achieve and sustain progress towards global targets. There are several paths countries can take to obtain standardized health data exchanges and surveillance systems that track individual patients with the removal of duplicates by key HIV sentinel events [first HIV-positive diagnoses (by new and chronic infection), first CD4 count (after diagnosis), ART initiation, first viral load test, viral suppression (follow up viral load tests), and death].

COMMITMENT TO DATA TRANSPARENCY

PEPFAR is committed to data transparency. Site (de-identified) and SNU-level results and narratives are posted each quarter for the public to view, download, and analyze through Panorama Spotlight.

For more in-depth analyses, partners and stakeholders external to PEPFAR may <u>request access</u> to data for additional PEPFAR data elements. For more specific information around data sharing in PEPFAR, please consult the PEPFAR Data Governance policy.

Key Updates and Changes: MER v2.6.1 to MER v2.7

Through the past several years of quarterly, site-level monitoring, PEPFAR programs have used data to improve patient outcomes and impact. Changes to the MER guidance highlight key program areas (e.g., index testing services) that should be taken to scale. Tables 3 and 4 and Figure 11 on the following pages highlight the key details for the MER indicators.

This guidance goes into effect with FY 2024 reporting with the first reporting on these indicators taking place in Q1 of FY 2024 for results that occurred from October 1 – December 31, 2023.

For changes prior to version 2.7, refer to the MER guidance from previous years.

INDICATOR TRAININGS:

Indicator training videos and content have been created by PEPFAR HQ technical area experts and uploaded on the MER DATIM support page. There is a training available for each technical area (e.g., TB, Treatment, HTS, etc.). Please note that the MER training videos are available to both USG and implementing partner staff with access to DATIM.

Data entry screens reflecting the changes outlined in this guidance document are under development. Once finalized, screenshots will be captured on the DATIM support site at the following link: https://datim.zendesk.com/hc/en-us/articles/360001143166-DATIM-Data-Entry-Form-Screen-Shot-Repository.

NEW DISAGGREGATIONS:

HTS_SELF: Added optional disaggregate under disaggregate group "Unassisted self-testing" to report "Caretaker for Child."

PrEP_NEW: Added required disaggregate group for "PrEP Type." Added optional disaggregate group for PrEP distribution. Add optional disaggregate group for "Pregnancy/breastfeeding status."

PrEP_CT: Added required disaggregate group for "PrEP Type." Added optional disaggregate group for PrEP distribution.

HTS_TST: Split PostANC 1 modality into two modalities with fine age bands to include Post ANC1 Pregnant and L&D Post ANC1 Breastfeeding.

TB STAT: Added disaggregate on "recent negatives."

OVC_HIVSTAT: Added 18-20 age band to OVC_HIVSTAT.

TX NEW: Added new CD4 disaggregate group.

TX_RTT: Added new CD4 disaggregate group.

PMTCT_EID: Added new disaggregate for multiple virological HIV tests of HEI.

PMTCT HEI: Add virological HIV test result retuned disaggregates.

TX_TB: Moving from coarse to fine age bands up to 65+. Added screening type disaggregate.

LAB_PTCQI: Added test type category for "TB LF-LAM."

INDICATOR DEFINITION CLARIFICATIONS

CXCA SCRN: Added minor clarifying guidance disaggregate definitions for CXCA SCRN POS.

HTS_TST: Clarified that HTS provided to individuals with presumptive TB should be reported under OtherPITC and not under TB_STAT;

Clarified guidance for how to report HTS if an implementing partner does not report on all testing modalities

KP_PREV: Updated definition to require distribution of condoms, lubricant, and offer or referral to PrEP to count an individual under KP_PREV;

Updated definition to include giving the option of distributing an HIV self-test as an alternative to traditional HTS:

Updated numerator and denominator to include primary or secondary interventions designed for intended key population;

Updated definition to include reaching number of KPs at least once during reporting period.

OVC_SERV: Clarified guidance around Peace Corps Volunteer OVC Preventive activities in indicator reference sheet and Appendix F.

PP_PREV: Updated definition to include giving the option of distributing an HIV self-test as an alternative to traditional HTS.

TX_TB: Clarified definitions of TB screen result by screening type.

CHANGES IN REPORTING FREQUENCY:

See Table 4 for more details on indicator reporting frequency.

None

RETIRED DISAGGREGATIONS:

LAB_PTCQI: Reduce the number of disaggregates by condensing Lab/CQI and Lab/PT into one disaggregate with 4 categories; Condense POCT/CQI and POCT/PT into one disaggregate with 4 categories

TX PVLS: Remove disaggregate from TX PVLS for targeted and routine viral load testing.

RETIRED INDICATORS

EMR_SITE: Retired; information on EMRs will move to site attributes.

FPINT_SITE Retired.

Table 3: Indicator Summary Table

		Indicator Description	Reporting Frequency	Changes for FY24
AGYW_PREV	Prevention	Percentage of adolescent girls and young women (AGYW) that completed at least the DREAMS primary package of evidence-based services/interventions.	Semi-Annual	
CXCA SCRN	Testing	Number of women living with HIV on ART screened for cervical cancer	Semi-Annual	Х
CXCA TX	Treatment	Percentage of cervical cancer screen-positive women who are living with HIV and on ART eligible for cryotherapy, thermocoagulation or LEEP who received cryotherapy, thermocoagulation or LEEP	Semi-Annual	
GEND_GBV	Prevention	Number of people receiving post-gender-based violence (GBV) clinical care based on the minimum package	Semi-Annual	
HRH_PRE	Health Systems	Number of new health workers who graduated from a pre-service training institution or program as a result of PEPFAR-supported strengthening efforts, within the reporting period, by select cadre	Annual	
HTS INDEX	Testing	Number of individuals who were identified and tested using Index testing services and received their results	Quarterly	
HTS RECENT	Testing	Number of newly diagnosed persons living with HIV who received testing for recent infection with a documented result during the reporting period	Quarterly	Х
HTS_SELF	Testing	Number of individual HIV self-test kits distributed	Quarterly	Х
HTS TST	Testing	Number of individuals who received HIV Testing Services (HTS) and received their test results	Quarterly	Х
KP_MAT	Prevention	Number of people who inject drugs (PWID) on medication-assisted therapy (MAT) for at least 6 months	Annual	
KP PREV	Prevention	Number of key populations reached at least once with individual and/or small group-level HIV primary or secondary prevention interventions designed for the target population	Semi-Annual	Х
LAB PTCQI	Health Systems	Number of PEPFAR-supported laboratory-based testing and/or Point-of-Care Testing (POCT) sites engaged in continuous quality Improvement (CQI) and proficiency testing (PT) activities.	Annual	Х
OVC_HIVSTAT	Testing	Percentage of orphans and vulnerable children (<18 years old and 18-20 years old) enrolled in the OVC Comprehensive program with HIV status reported to implementing partner.	Semi-Annual	Х
OVC SERV	Prevention	Number of beneficiaries served by PEPFAR OVC programs for children and families affected by HIV	Semi-Annual	Х

PMTCT ART	Treatment	Percentage of pregnant women living with HIV who received ART to reduce the risk of mother-to-child-transmission (MTCT) during pregnancy	Quarterly	
PMTCT EID	Testing	Percentage of infants born to women living with HIV who received a virologic HIV test (sample collected) by 12 months of age	Quarterly	Х
PMTCT_FO	Testing	Percentage of final outcomes among HIV-exposed infants registered in a birth cohort	Annual	
PMTCT HEI	Testing	Number of HIV-exposed infants with a virologic HIV test result returned in the reporting period, whose diagnostic sample was collected by 12 months of age	Quarterly	Х
PMTCT STAT	Testing	Percentage of pregnant women with known HIV status at antenatal care (includes those who already knew their HIV status prior to ANC)	Quarterly	
PP PREV	Prevention	Number of priority populations (PP) reached with the standardized, evidence-based intervention(s) required that are designed to promote the adoption of HIV prevention behaviors and service uptake	Semi-Annual	Х
Prep CT	Prevention	Number of individuals, excluding those newly enrolled, that return for a follow-up visit or reinitiation visit to receive pre-exposure prophylaxis (PrEP) to prevent HIV during the reporting period	Quarterly	Х
Prep NeW	Prevention	Number of individuals who were newly enrolled on pre-exposure prophylaxis (PrEP) to prevent HIV infection in the reporting period	Quarterly	Х
SC ARVDISP	Health Systems	The number of adult and pediatric ARV bottles (units) dispensed by ARV drug category at the end of the reporting period Semi-A		
SC CURR	Health Systems	The current number of ARV drug units (bottles) at the end of the reporting period by ARV drug category	Semi-Annual	
TB_ART	Treatment	Proportion of new and relapsed TB cases living with HIV on ART during TB treatment	Annual	
TB PREV	Prevention	Proportion of ART patients who started on a standard course of TB Preventive Treatment (TPT) in the previous reporting period who completed therapy	Semi-Annual	
TB_STAT	Testing	Percentage of new and relapse TB cases with documented HIV status Quarterly		Х
TX CURR	Treatment	Number of adults and children currently receiving antiretroviral therapy (ART)		
TX ML	Treatment	Number of ART patients (who were on ART at the beginning of the quarterly reporting period or initiated treatment during the reporting period) and then had no clinical contact since their last expected contact	Quarterly	

TX NEW	Treatment	Number of adults and children newly enrolled on antiretroviral therapy (ART)	Quarterly	Х
TX PVLS	Viral Suppression	Percentage of ART patients with a suppressed viral load (VL) result (<1000 copies/ml) documented in the medical or laboratory records/laboratory information systems (LIS) within the past 12 months	Quarterly	Х
TX RTT	Treatment	Number of ART patients who experienced IIT during any previous reporting period, who successfully restarted ARVs within the reporting period and remained on treatment until the end of the reporting period.	Quarterly	Х
TX TB	Treatment	Proportion of ART patients screened for TB in the semiannual reporting period who start TB treatment.	Semi-Annual	Х
VMMC CIRC	Prevention	Number of males circumcised as part of the voluntary medical male circumcision (VMMC) for HIV prevention program within the reporting period	Quarterly	

Table 4: Frequency of Reporting Table



PEPFAR MER v2.7 Indicator Frequency Table

QUARTERLY

HTS_TST (E) (C)
HTS_INDEX (E) (C)
HTS_RECENT (E) (C)
HTS_SELF (E) (C)
PMTCT_ART (E)
PMTCT_FID (E)
PMTCT_HEI (E)
PMTCT_STAT (E)
PFEP_OT (E)
TB_STAT (E)
TX_ML (E)
TX_NEW (E)
TX_PVLS (E)
TX_RTT (E)
VMMC_CIRC (E)

SEMI-ANNUAL

AGYW_PREV ©
CXCA_SCRN (E)
CXCA_TX (E)
GEND_GBV (E) ©
KP_PREV (E) ©
OVC_HIVSTAT (E) ©
OVC_SERV (E) ©
PP_PREV (E) ©
SC_ARVDISP (E)
SC_CURR (E)
TX_TB (E)

ANNUAL

HRH_PRE (A)
KP_MAT (E)
LAB_PTCQI (E)
PMTCT_FO (E)
TB_ART (E)

HOST COUNTRY

DIAGNOSED (N) (S)
HRH_STAFF (F)
KP_MAT (N) (S)
PMTCT_ART (N) (S)
PMTCT_STAT (N) (S)
TX_CURR (N) (S)
VL_SUPPRESSION (N) (S)
VMMC_CIRC (N) (S)
VMMC_TOTALCIRC (N) (S)

	Indicator Frequency & Type
Quarterly	Report 3 months of results for these indicators, as instructed in the indicator reference sheet, at each quarterly reporting cycle.
Semi-Annual	Report 6 months of results for these indicators, as instructed in the indicator reference sheet, at the Q2 and Q4 reporting cycles.
Annual	Report 12 months of results for these indicators, as instructed in the indicator reference sheet, at the Q4 reporting cycle.
Host Country	Host country indicators (both targets and results) are reported annually. Host country targets are provided during COP and host country results are provided during Q4 reporting. Data for host country indicators should reflect both PEPFAR and other stakeholder achievements.

	MER Reporting Levels						
	Standard MER Indicator Reporting Levels		Host Country Indicator Reporting Levels				
A	Above-site-level. Indicators collected at this level are reported at the OU (country)-level by implementing mechanism.	National-level. Host Country indicators collected at this are reported at the at the OU (country)-level in DATIM					
©	Community-level. Indicators collected at this level are reported at a larger geographic location, not a single structure. Each		staff. These data should encompass results for the entire host country, both PEPFAR and non-PEPFAR support.				
	PEPFAR country team has defined its own community site area. These areas overlap with districts or other geographic entities (e.g., ward, county).	\$	Subnational-level. Host Country indicators collected at this level are reported at the PEPFAR priority subnational unit-level by USG staff. These data should encompass results for the				
Ē	Facility-level. Indicators collected at this level are reported at fixed geographic points (sites) providing HIV-related services.	_	entire host country, both PEPFAR and non-PEPFAR support.				
®	Point of service delivery-level. Indicators collected at this level are still reported at facilities, but focus even more granularly on service delivery points within a site where specific services are being provided (e.g., testing, treatment, PMTCT, VMMC, etc.).	(L)	Facility-level. Host Country indicators collected at this level are reported at fixed geographic locations (sites) providing HIV- related services. These data should be reported at PEPFAR- supported sites, but should encompass both PEPFAR and non- PEPFAR support at PEPFAR-supported sites.				

Figure 11: PEPFAR MER Indicators Infographic



PEPFAR Monitoring, Evaluation, and Reporting (MER) Indicators

Prevention



- 1. AGWY PREV
- 2. GEND GBV
- 3. KP MAT
- 4. KP PREV
- 5. OVC_SERV

- 6. PP_PREV
- 7. PrEP_CT
- 8. PrEP NEW
- 9. TB PREV
- 10. VMMC CIRC

Testing



- 11. CXCA_SCRN
- 12. HTS_INDEX
- 13. HTS_RECENT
- 14. HTS_SELF
- 15. HTS_TST
- 16. OVC_HIVSTAT

- 17. PMTCT_EID
- 18. PMTCT FO
- 19. PMTCT HEI
- 20. PMTCT STAT
- 21. TB_STAT

Treatment



- 22. CXCA_TX
- 23. PMTCT_ART
- 24. TB_ART
- 25. TX_CURR

- 26. TX_ML
- 27. TX_NEW
- 28. TX_TB
- 29. TX RTT

Viral Suppression



30. TX_PVLS

Health Systems




- 31. HRH_PRE
- 32. LAB_PTCQI
- 33. SC_ARVDISP
- 34. SC_CURR

How to Read a PEPFAR Indicator Reference Sheet

All indicators in this guidance are provided in a specific format to allow the reader to easily understand the specific requirements of each indicator. Please use this layout as a guide to understand how to read the reference sheets.

Indicator Co	de				
Description:	Name of the indicator				
Numerator:	Name of the numerator		Descriptive information about the numerator		
Denominator:	Name of the denominator		Descriptive information about the denominator		
Indicator changes (MER v2.6.1 to v2.7):	Highlights any changes that have prior to version 2.7, refer to the g		een MER 2.0 (versions 2.6.1 and 2.7). For changes revious years.		
Reporting level:	Defines the level at which the ind	icator is reporte	ed: facility, community, and/or above-site		
Reporting frequency:	Defines the period at which the ir	ndicator is repor	rted: quarterly, semi-annually, or annually		
How to use:	Defines how the data are used to	monitor PEPFA	R program activities		
How to collect:	Defines how the data are collecte counting/deduplication, and imp		data source, issues with double ents of data collection that ensure data quality)		
How to review for data quality:	Outlines specific data quality con	siderations for t	the indicator		
How to calculate annual total:	Defines how annual totals are calculated for the indicator at the end of the fiscal year				
Disaggregations:	Numerator Disaggregations:				
In each indicator reference sheet, within	Disaggregate Groups		Disaggregates		
the disaggregations section, the disaggregate group that will be used to auto-sum to the	Name of Numerator Disaggregate Group(s) [Disaggregate Requirements: (e.g., Required, Optional]	Disaggregat.	ions		
numerator or denominator total is	Denominator Disaggregations:				
highlighted in BOLD text. Not all indicators will	Disaggregate Groups		Disaggregates		
not all indicators will auto-calculate.	Name of Denominator Disaggregate Group(s) [Disaggregate Requirements: (e.g., Required, Optional]	Disaggregat.			
Disaggregate descriptions & definitions:	Describes and defines the disaggregates relevant to the indicator in greater detail				
PEPFAR-support definition:	Lists the indicator-specific definition for DSD vs. TA-SDI support that differ from the standard definitions outlined in the introduction section of the guidance				
Guiding narrative questions:	Lists the indicator-specific questions that implementing partners and USG country teams should address in the implementing mechanism and technical area summary narratives				
Data visualization & use examples:	example analyses or visualization intended to be illustrative and inf	This section is included on the reference sheet for a highlighted subset of indicators and depicts example analyses or visualizations of the indicator's data. Examples are not exhaustive but are intended to be illustrative and informative. PEPFAR field teams and implementing partners are encouraged to continually innovate and improve upon any data visualizations provided here.			

PREVENTION INDICATORS



Description:	Percentage of active DREAMS participants that comevidence-based services/interventions.	pleted at least the DREAMS primary package of				
Numerator:	Number of active DREAMS participants that have completed at least the DREAMS primary package of services/interventions as of the end of the reporting period	The numerator is the sum of the following age/sex/layering disaggregates: 1. Number of active DREAMS participants that have fully completed the DREAMS primary package of services/interventions but no additional services/interventions 2. Number of active DREAMS participants that have fully completed the DREAMS primary package of services/interventions AND at least 1 secondary service/intervention				
Denominator:	Number of active DREAMS participants that have started or completed any DREAMS service/intervention as of the end of the reporting period	The denominator is the sum of the following age/sex/layering disaggregates: 1. Number of active DREAMS participants that have fully completed the DREAMS primary package of services/interventions but no additional services/interventions 2. Number of active DREAMS participants that have fully completed the DREAMS primary package of services/interventions AND at least 1 secondary service/intervention 3. Number of active DREAMS participants that have completed at least one DREAMS service/intervention but not the full primary package 4. Number of active DREAMS participants that have started a DREAMS service/intervention but have not yet completed it				
Indicator changes (MER v2.6.1 to v2.7):	Updated guiding narrative questions					
Reporting level:	Community (Reported by USG team, not implement	ting partners)				
Reporting frequency:	Semi-Annually					
How to use:	This indicator reflects program data on how many A active DREAMS participants have received the intental HIV seroconversion. Specifically, this indicator will nhave completed the DREAMS primary package of seany secondary services/interventions, and how man who is Captured Under AGYW PREV: AGYW should only be counted under AGYW_PREV is below for definition of active participant). The graph this indicator in more detail, as aligned with the DRI	nded layered services/interventions to prevent measure how many active DREAMS participants ervices/interventions, the primary package plus my have not yet completed the primary package. If they are an active DREAMS participant (see hic and definitions below outline the client flow for				

DREAMS Program Completion Continuum & AGYW PREV Enrollment Monitoring Program Completion **AGYW AGYW** refuses **AGYW** starts first **AGYW** identified. enrollment screened, **DREAMS** completes full primary package of service = asked to enroll in DREAMS **DREAMS Participant** services **AGYW AGYW AGYW** enrolled in completes completes DREAMS additional at least one **DREAMS** secondary service service(s) If active, eligible to count in AGYW PREV numerator PEPFAR If active, eligible to count in AGYW_PREV denominator

<u>Enrolled</u>: AGYW identified based on country-specific eligibility criteria/assessment for HIV risk and accepts enrollment into the DREAMS program.

While a vulnerability assessment and/or enrollment screening may be a prerequisite to receiving a DREAMS service, the enrollment or screening by itself is not considered a qualifying DREAMS service under this indicator. AGYW who are within the 10-24 age band but do not meet DREAMS criteria and have not been enrolled in DREAMS should not be counted in this indicator. They should instead be counted under other MER indicators such as OVC_SERV or PP_PREV as relevant to the definition of these indicators and the services that they receive.

<u>DREAMS Participant</u>: AGYW is enrolled in DREAMS and has started or completed at least one DREAMS service/intervention.

<u>Active DREAMS Participant</u>: AGYW is enrolled in DREAMS and has started or completed at least one DREAMS service/intervention in the past 6 months (at Q2) or 12 months (at Q4). Only active DREAMS participants are counted under AGYW_PREV.

<u>Inactive DREAMS Participant</u>: AGYW is enrolled in DREAMS and at one time had started or completed at least one DREAMS service/intervention but has not started or completed a service/intervention within the past 6 months (at Q2) or 12 months (at Q4). Reasons for being inactive include AGYW that are lost-to-follow-up, or AGYW who have fully completed the DREAMS program in a previous reporting period (please see DREAMS program completion definition below).

Defining the Country-Specific DREAMS Package:

Each country is responsible for designating its own primary package of services/interventions for each DREAMS AGYW age band (10-14, 15-19, and 20-24) based on the DREAMS Guidance.

Counting Service and Package Completion:

Services/interventions should only be counted towards primary package completion if the AGYW has <u>completed</u> that particular service/intervention. Countries should define **service/intervention**

completion as part of their country-specific DREAMS Layering Table. Completion definitions should be based on normative guidance and instructions from program developers where available (e.g., country may count a multi-session intervention as complete after participant has attended 80% of the sessions if that is what the instructions from the program developer indicate as completion). Do not count an intervention towards primary/secondary package completion for an individual AGYW until it has been completed per the country's service completion definition. Please note that "primary package completion" as tracked in AGYW_PREV and "DREAMS program completion" as defined in the DREAMS Guidance are not the same thing. DREAMS program completion requires that an individual AGYW has completed both the primary package for her age group, as well as all secondary interventions that are appropriate based on her needs.

An AGYW must have completed at least 1 service in the past 6 months at Q2 or the past 12 months at Q4 to be counted in any of the following disaggregates: "completed the full primary package and no additional services," "completed the primary package and at least 1 additional service," or "completed at least 1 service but not the full primary package." At Q2 and Q4 reporting, AGYW should be reported under the disaggregate that reflects the snapshot of her current layering status since beginning the DREAMS program. For example, if an AGYW completed her last service in the primary package in the last 6 months (at Q2) or 12 months (at Q4) then she may be counted in the corresponding numerator disaggregate for the current time period, even if she enrolled and began receiving services in DREAMS beginning in a previous year or reporting period. For AGYW reported in the disaggregate of "completed at least one service but not the fully primary package," any DREAMS service (from the primary or secondary package) may be counted.

An AGYW that is enrolled and has started a DREAMS service but has not yet completed it as of the end of the reporting period is still considered an active DREAMS participant (see above). She would be reported in the corresponding disaggregate. If an AGYW has already completed a DREAMS service/intervention while in DREAMS, she should be reported under one of the layering disaggregates indicating service completion. For example, if an AGYW has completed HTS but is in process of completing a multi-session prevention curriculum at Q2 (and has not yet completed the primary package), she should be counted in the "completed at least one DREAMS service but not the full primary package" disaggregate.

Using AGYW PREV Results to Ensure Programmatic Layering:

The focus of this indicator is to track the layering of the country-specific DREAMS primary package of services/interventions, rather than tracking individual services/interventions themselves. Specific services received by AGYW will continue to be counted under PP_PREV, OVC_SERV, HTS_TST, PREP_NEW, PREP_CT, PMTCT_STAT, GEND_GBV, KP_PREV, etc. as appropriate. Furthermore, AGYW enrolled in DREAMS and receiving DREAMS services should be counted under this indicator regardless of the intervention(s) funding the services that they received. For example, if an AGYW is enrolled in DREAMS and receives HIV testing, education support, and PrEP in the reporting period, she would be counted under HTS_TST, PREP_NEW, PREP_CT, and OVC_SERV if she meets the definition of each respective indicator. She would also be counted under AGYW_PREV under the appropriate layering and time in DREAMS disaggregates to track if she has received the age-appropriate primary package of DREAMS services/interventions.

Active DREAMS participants 10-17 years of age who receive eligible OVC service(s) and who are not otherwise enrolled in the OVC Comprehensive program should be counted under the OVC_SERV "DREAMS" disaggregate (see OVC SERV). An illustrative list of eligible services can be found in Appendix E in the DREAMS guidance (e.g. education support, primary prevention of HIV and violence intervention, etc.). AGYW meeting this definition should be reported under both AGYW_PREV and the OVC_SERV DREAMS disaggregate regardless of partner or funding type.

AGYW_PREV was not created to measure or show the impact of DREAMS, but to monitor fidelity to layering and to assess DREAMS implementation on the ground. DREAMS country teams should review multiple data sources (i.e., ongoing analyses per the DREAMS Program Completion and Saturation Document) along with AGYW_PREV to evaluate overall DREAMS program performance

and coverage.

Results from this indicator will be used to ensure that layering of DREAMS services is happening across agencies and partners within DREAMS districts and will be used to makeprogrammatic decisions to ensure comprehensive, patient-centered prevention programming for AGYW. AGYW_PREV results will help field teams and HQ answer several essential questions related to DREAMS programming, quality, and reach, including:

- 1. How many active DREAMS participants are in the DREAMS program?
- 2. Is layering happening as intended for all AGYW receiving DREAMS services? Are there specific services/interventions that are not reaching AGYW as intended? Are there specific SNUs where layering is stronger or weaker? Are there specific age bands where layering is stronger or weaker?
- 3. How does layering change over the time a girl is enrolled in DREAMS?
 - a. Benchmark: Have 90% of active DREAMS participants completed atleast the primary package after being in DREAMS for 13+ months?
 - How long is it taking for AGYW (by age band) to complete the primary package? (e.g., we would not expect AGYW in the younger age bands to complete the primary package in <6 months)

Please refer to the "Data Visualization & Use" section below for example visualizations of AGYW_PREV. Each OU's DREAMS service package and completion definitions differ, as do their program cycles for enrollment and DREAMS program completion. Therefore, direct comparisons between OUs should not be made without understanding the contextual components of their DREAMS programs.

How to collect:

This indicator should be reported only in SNUs where approved, DREAMS-fundedactivities are occurring. All SNUs receiving DREAMS funds are expected to have AGYW_PREV results.

This indicator will be inputted in DATIM by the USG team, not individual IPs since this indicator involves data from multiple implementing partners over time. It is recommended that one coordinating partner track layering data within an OU; however, since layering occurs between multiple implementing partners and across time and mechanisms, the <u>USG team (DREAMS Coordinator or DREAMS POC(s))</u> is best placed to input the data for AGYW PREV.

Data collection requires reliable tracking systems that are designed to count the number of one-on-one encounters or participation in group interventions and that reduce double-counting of individuals in a reporting period. A unique identifier should be assigned to AGYW enrolled in DREAMS to track individual level completion of DREAMS services across partners providing DREAMS services, where applicable. Data should be collected at every encounter/point of service and aggregated in time for PEPFAR reporting cycles.

Examples of successful DREAMS layering data collection include the use of unique IDs, DREAMS passports or ID cards, and DHIS2 databases. It is a best practice to have one implementing partner that is responsible for the coordination of layering data systems; this partner then works across agencies and partners to ensure that all DREAMS services/interventions available to AGYW are captured within the system. Since layering occurs across partners, agencies, and over time, this indicator will be inputted by USG personnel (e.g., DREAMS coordinator or interagency DREAMS POCs).

How to review for data quality:

Data should be reviewed regularly for the purposes of program management, to monitor progress of layering, and to identify and correct any data quality issues. Potential data quality issues for AGYW_PREV:

Numerator is less than or equal to the denominator. The total number of AGYW that have started
or completed any DREAMS service in the reporting period must be larger than the number of
AGYW that have completed at least the primary package as of the end of the reporting period.

	If total number of AGYW change	ges over time, they should be accounted for in the narrative as	
	inactive (either lost or complet	•	
How to calculate annual total:	T T T T T T T T T T T T T T T T T T T	ecame a DREAMS participant until the end of the Q4 reporting	
	Q4 numerator = Number of active DREAMS participants that have fully completed the DREAMS primary package of services/intervention but no additional services as of Q4 + Number of active DREAMS participants that have fully completed the DREAMS primary package of services/interventions and at least one secondary service/intervention as of Q4		
	Q4 denominator = Number of active DREAMS participants that have started or completed any DREAMS service within the past 12 months (i.e., the sum of all 4 AGYW_PREV disaggregates).		
Disaggregations:		Numerator Disaggregations:	
	Disaggregate Groups	Disaggregates	
	Layering and Time in DREAMS by Age/Sex [Required]	 Number of active DREAMS participants that have fully completed the DREAMS primary package of services/interventions but no additional services/interventions as of the past 6 months at Q2 or the past 12 months at Q4. Enrolled in DREAMS for: 0-6 month(s) by: 10-14 F, 15-19 F, 20-24 F, 25-29 F 7-12 months by: 10-14 F, 15-19 F, 20-24 F, 25-29 F 13-24 months by: 10-14 F, 15-19 F, 20-24 F, 25-29 F 25+ months by: 10-14 F, 15-19 F, 20-24 F, 25-29 F Number of active DREAMS participants that have fully completed the primary package of services/interventions AND at least one secondary service/intervention as of the 	
		past 6 months at Q2 or the past 12 months at Q4. Enrolled in DREAMS for: 0 0-6 month(s) by: 10-14 F, 15-19 F, 20-24 F, 25-29 F 7-12 months by: 10-14 F, 15-19 F, 20-24 F, 25-29 F 13-24 months by: 10-14 F, 15-19 F, 20-24 F, 25-29 F 25+ months by: 10-14 F, 15-19 F, 20-24 F, 25-29 F Denominator Disaggregations:	
	Disaggregate Groups		
	Disaggregate Groups	Disaggregates	
	Layering and Time in DREAMS by Age/Sex [Required]	 Number of active DREAMS participants that have <u>fully completed the DREAMS primary package of services/interventions</u> as of the past 6 months at Q2 or the past 12 months at Q4 [already captured in the numerator] Number of active DREAMS participants that have <u>fully completed the primary package of services/interventions AND at least 1 secondary service/intervention as of the past 6 months at Q2 or the past 12 months at Q4. [already captured in the numerator]</u> Number of active DREAMS participants that have <u>fully completed at least one DREAMS service/intervention but NOT the full primary package</u> of services/interventions as of the past 6 months at Q2 or the past 12 months at Q4. Enrolled in DREAMS for: 0-6 month(s) by: 10-14 F, 15-19 F, 20-24 F, 25-29 F 7-12 months by: 10-14 F, 15-19 F, 20-24 F, 25-29 F 	

		 13-24 months by: 10-14 F, 15-19 F, 20-24 F, 25-29 F
		 25+ months by: 10-14 F, 15-19 F, 20-24 F, 25-29 F
		• Number of active DREAMS participants that have <u>started a</u>
		DREAMS service/intervention but have not yet completed it
		in the past 6 months at Q2 or 12 months at Q4. Enrolled in
		DREAMS for:
		 0-6 month(s) by: 10-14 F, 15-19 F, 20-24 F, 25-29 F
		o 7-12 months by: 10-14 F, 15-19 F, 20-24 F, 25-29 F
		o 13-24 months by: 10-14 F, 15-19 F, 20-24 F, 25-29 F
		 25+ months by: 10-14 F, 15-19 F, 20-24 F, 25-29 F
Se	ervice Type	Violence Prevention
[R	Required]	Education Support
		Comprehensive Economic Strengthening
1		

Disaggregate descriptions & definitions:

Numerator & Denominator Disaggregates:

Age/Sex/Layering/Time disaggregates [required]:

- Age/Sex disaggregate: This should represent the current age of the AGYW at the end of the current reporting period. For example, if a girl is enrolled when she is 14 years of age but turns 15 years of age during the reporting period, she should be reported in the 15-19 years age band and receive the corresponding primary services. She does not need to re-complete any duplicative services/interventions that are in the primary package for both the 10-14 years and 15-19 years age band.
- While the DREAMS Layering Table focuses on the DREAMS target age groups of 10-24-year-old AGYW, the 25-29 years age band is included here to account for AGYW who have aged over 24 years since initial DREAMS enrollment. DREAMS programming should not target 25-29-year-old AGYW unless explicitly approved in your COP.
- <u>Time in DREAMS disaggregate</u>: Represents the time since each AGYW became a
 DREAMS participant (i.e., since the AGYW was enrolled and startedor completed at
 least 1 DREAMS service/intervention).
- <u>Service Disaggregates [required]:</u> Service disaggregates should only be reported for active DREAMS participants (i.e., AGYW enrolled in DREAMS that have started or completed at least 1 DREAMS service in the past 6 months at Q2 or past 12 months at Q4). The AGYW's first service in DREAMS could be a violence prevention intervention, education support, or comprehensive economic strengthening.
 - Violence Prevention: Report the number of AGYW enrolled in DREAMS that completed an evidence-based intervention focused on preventing violence within the past 6 months (at Q2) or past 12 months (at Q4). Interventions include: curriculum-based programs in schools, sports programs, or other community venues to change knowledge, skills, and norms; parenting/caregiver programs that address violence prevention with parents, but also involve the AGYW. AGYW should be counted under this disaggregate only when they havecompleted the intervention per the OU-specific DREAMS Layering Table.
 - Education Support: Report the number of AGYW enrolled in DREAMS who have received educational support to remain in, advance, and/or rematriculatein school within the past 6 months (at Q2) or past 12 months (at Q4). Interventions include: school block grants, individual bursaries, tuition, school fees, or fee exemption, support for uniforms and scholastic materials.
 - Comprehensive Economic Strengthening: Report the number of AGYW 15-24 years of age enrolled in DREAMS that **completed** a comprehensive economic strengthening intervention within the past 6 months (at Q2) or past 12 months (at Q4). To be considered a comprehensive economic strengthening intervention, the following components must be included: (1) gender-sensitive training, (2) start-up support for entrepreneurship or linkage to employment for wage employment, (3) mentoring or coaching. All OUs should also have a market assessment to guide comprehensive economic strengthening programming and provide AGYW access to savings groups.

AGYW should be counted under this disaggregate only when they have completed the intervention as defined in the OU-specific layering table.

PEPFAR-support definition:

Standard definition of DSD and TA-SDI used.

<u>Provision of key staff or commodities for AGYW receiving HIV prevention services includes:</u> ongoing procurement of critical commodities such as condoms, teaching materials, or community promotion materials; funding for salaries of personnel delivering the individual, small group, or community-level intervention; stipends or incentives for volunteers; or paying for transportation of those staff to the point of Service delivery. Staff responsible for the completeness and quality of routine patient records (paper or electronic) can be counted here; however, staff who exclusively fulfill MOH and donor reporting requirements cannot be counted.

<u>For AGYW receiving HIV prevention, ongoing support services service delivery improvement includes</u>: site supervision; training or assistance with monitoring and evaluation; QI/QC; and development of materials and protocols.

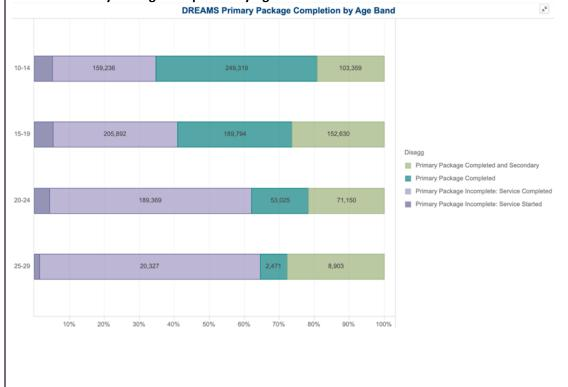
Guiding narrative questions:

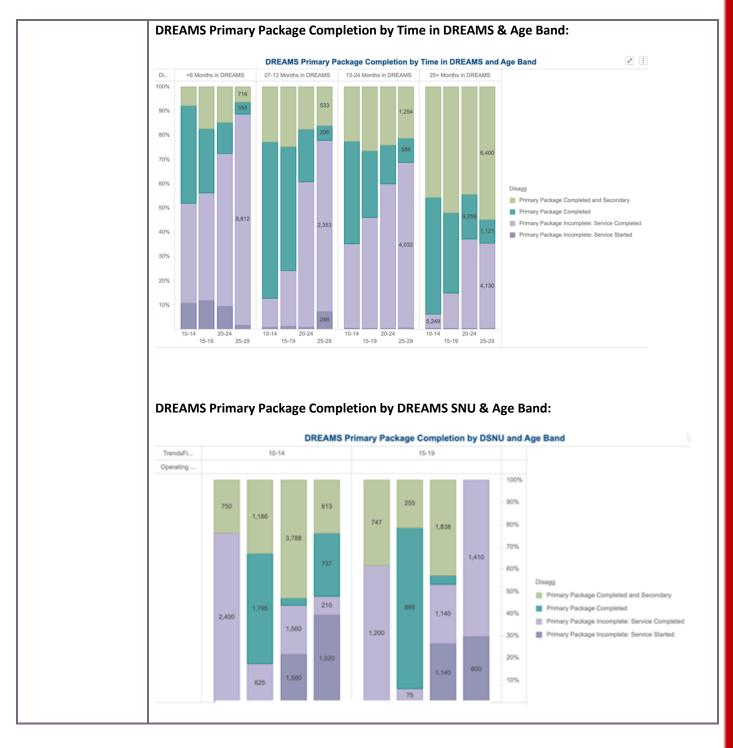
Each OU should submit one narrative response, based on input from all agencies and implementing partners.

- 1. Please explain the following, concerning AGYW_PREV results. If neither of the below situations apply to your DREAMS PSNUs results, **please skip this question**:
 - a. DREAMS aims to have participants complete the primary package within 13 months. For any PSNUs in which there is <90% completion of the primary package among those who have been active in DREAMS for 13+ months, for any age band(s), please explain the situation and future mitigation plans.
 - b. For younger AGYW, completion of the primary package too quickly may limit effectiveness, particularly of knowledge acquisition and social asset building. For any PSNUs in which participants in 10-14 years and/or 15-19 years age bands, completed the primary package in less than 6 months, please explain the situation and future mitigation plans.

Data visualization & use examples:

DREAMS Primary Package Completion by Age Band:





GEND_GBV	7		
Description:	Number of people receiving post-gender-based violence (GBV) clinical care based on the minimum package		
Numerator:	Number of people receiving post-gender-based violence (GBV) clinical care based on the minimum package	This indicator DOES NOT include GBV prevention activities or non-clinical community-based GBV response.	
Denominator:	N/A N/A		
Indicator changes (MER v2.6.1 to v2.7):	None		
Reporting level:	Facility & Community		
Reporting frequency:	Semi-annual		
How to use:	This indicator measures delivery of a basic package of post-GBV clinical services (including PEP and EC) as a result of any GBV (i.e., not limited to GBV associated with any HIV service delivery activities). NOTE: This indicator DOES NOT include GBV Prevention activities or non-clinical community-based GBV response (e.g., shelter programs, case management). This indicator will enable PEPFAR to: Determine the number of individuals that are suffering from GBV and reporting to clinical partners. Assess whether post-GBV clinical services are being used. Gain an understanding of the uptake of post-GBV clinical services offered across PEPFAR countries. Provide important information to key stakeholders about PEPFAR programs that mitigate women and girls' and other marginalized populations' vulnerability to HIV/AIDS. Support efforts to assess the impact of post-GBV clinical services by correlating the reach (i.e., number of people served) of these services over time with outcomes related to GBV (and HIV/AIDS), as described through other data collection efforts such as survey data (DHS/PHIA/VACS). Identify programmatic gaps by analyzing the number and ages of people receiving services, as well		
How to collect:	Data sources are standard program monitoring tools, such as forms, logbooks, spreadsheets, and databases that national programs and/or partners develop or already use. Data should be collected continuously at the point of service delivery (i.e., ANC, PMTCT, ART, etc.) and aggregated in time for PEPFAR reporting cycles. The indicator can be generated by counting the number of persons receiving post-GBV clinical care, disaggregated by the age group and sex of the client receiving the service, as well as the type of service (sexual violence or emotional/physical violence) and PEP provision (see below for disaggregation information). To adequately capture the provision of these services, logs and monitoring forms will need to be used wherever the services are offered. These forms will need to track both the outcome of the initial assessment and the provision of referrals or services. For PEP specifically, registries should collect both the administration of the PEP as well as its completion and the patient's adherence. Special Considerations: As outlined in the Program Guide for Integrating GBV Prevention and Response in PEPFAR Programs, all programs seeking to address GBV must first and foremost protect the dignity, rights, and well-being of those at risk for, and survivors of, GBV. There are 4 fundamental		

principles for integrating a GBV response into existing programs and specific actions for putting these principles into practice. These principles are as follows: Do no harm Privacy, confidentiality, and informed consent Meaningful engagement of people living with HIV (PLHIV) and GBV survivors Accountability and M&E Numerator ≥ subtotal of each of the disaggregations: The number of people receiving post-GBV How to review for clinical care should be greater or equal to the sum of each individual disaggregate group. data quality: Total sexual violence numerator ≥ PEP age/sex disaggregates for the same reporting period. Sum across both reporting periods; de-duplicating unique individuals already reached and reported in How to calculate Q1-Q2 of the same fiscal year in Q4 reporting. annual total: **Numerator Disaggregations:** Disaggregations: **Disaggregate Groups** Disaggregates Violence Service Type by Sexual Violence by: <10 F/M, 10-14 F/M, 15-19 F/M, 20-24 Age/Sex F/M, 25-29 F/M, 30-34 F/M, 35-39 F/M, 40-44 F/M, 45-49 [Required] F/M, 50+ F/M, Unknown Age F/M Physical and/or Emotional Violence by: <10 F/M, 10-14 F/M, 15-19 F/M, 20-24 F/M, 25-29 F/M, 30-34 F/M, 35-39 F/M, 40-44 F/M, 45-49 F/M, 50+ F/M, Unknown Age F/M Received PEP by: <10 F/M, 10-14 F/M, 15-19 F/M, 20-24 Number of People Receiving Post-Exposure Prophylaxis (PEP) F/M, 25-29 F/M, 30-34 F/M, 35-39 F/M, 40-44 F/M, 45-49 Services by Age/Sex F/M, 50+ F/M, Unknown Age F/M (Disaggregate of the Sexual Violence Service Type) [Required] **Denominator Disaggregations: Disaggregate Groups Disaggregates** N/A N/A **Violence Service Type Disaggregate Definitions:** Disaggregate descriptions & Sexual Violence (Post-Rape Care): Although guidelines for post-rape care will vary from country to definitions: country, in addition to treatment of serious or life-threatening medical issues (e.g., lacerations, broken bones) and the necessary forensic interviews and examinations, the minimum package of post-rape care services should always begin with an assessment of the client's specific needs. The following represents the Minimum Package for post-rape care services that must be in place to count under this indicator: Provision of Clinical Services: (all of the following must be in place, including relevant commodities, and ability to count individuals—independent of whether individuals use the specific service) Rapid HIV testing with referral to care and treatment as appropriate Post exposure prophylaxis (PEP) for HIV— if person reached within the first 72 hours STI screening/testing and treatment Emergency contraception, if person is reached in the first 120 hours. PEPFAR funds cannot be used to procure EC. EC is legal in all PEPFAR countries except Honduras, so should be available in all countries except for Honduras. Counseling (other than counseling for testing, PEP, STI and EC) Physical and/or Emotional Violence (Other Post-GBV Care): GBV can take many forms and includes physical and emotional violence. The following services should be available for persons who have

experienced GBV that is not sexual. If a client experiences both sexual and physical and/or emotional violence, the client should be counted under the sexual violence disaggregate-only. However, the client should receive the appropriate services as defined under both packages. Services should always begin with an assessment of the client's specific needs and include, as appropriate. The following represents the Minimum Package for other post-GBV care services that must be in place to count under this indicator:

- Provision of Clinical Services: (all the following must be in place and available to count persons—independent of whether people use the specific service)
- Rapid HIV testing with referral to care and treatment as appropriate (Please note that individuals should also be counted under the MER HIV testing and counseling indicator (i.e., # of individuals who received HIV testing and counseling services and received their results).
- STI screening/testing and treatment
- Counseling (other than for HIV counseling and testing)

For Both Sexual Violence and Physical and/or Emotional Violence: These cannot be counted for the indicator alone, however where applicable should be offered:

- Longer-term psycho-social support (e.g., peer support groups)
- Legal counsel
- Police
- Child protection services
- Economic empowerment

Number of People Receiving Post-Exposure Prophylaxis (PEP) Services Description:

PEP service provision should only be counted under this indicator if the individual receives PEP treatment (i.e., drugs) in accordance with international and/or national protocols, guidelines, etc., and if the individual **completes** the full course of treatment. If an individual is provided with PEP, completes the full course of treatment (and meets the other criteria detailed within this indicator reference sheet) the individual should be counted under this GBV care indicator. The individual should not be additionally counted under other MER treatment indicators (e.g., # of individuals new on ART; # of individuals ever on ART, etc.) PEP is intended to prevent HIV infection, while other MER treatment indicators monitor ARV provision to those who are living with HIV.

PEPFAR-support definition:

Standard definition of DSD and TA-SDI used.

<u>Provision of key staff or commodities for GEND GBV includes</u>: ongoing procurement of commodities (e.g., ARVs, rapid HIV test kits, STI testing or treatment commodities) or funding of salaries (partial or full) for HCW actively delivering the components of GBV care in accordance with international or national protocols or guidelines [i.e., physicians, nurses, and other health care workers who can assess GBV and provide treatment and appropriate referrals.

Ongoing support for GEND GBV service delivery improvement includes: mentoring and supportive supervision, training, guidance development, site level QA/QI, regular assistance with monitoring and evaluation functions and data quality assessments, or commodity consumption forecasting and supply management.

Guiding narrative questions:

- 1. How are GBV cases identified in the community and/or at the facility? If cases are identified at the community, how are they referred to a facility for post-GBV clinical care?
- 2. Of those coming in for services who are screened and disclose sexual violence, what proportion receive PEP? What proportion of those who disclose sexual violence refuse PEP?
- 3. Is site level data on the type of violence disclosed collected? If so, please provide available data in the narratives on the proportion that disclose physical and/or emotional violence, and of those who choose to receive services.
- 4. What proportion of clients experienced both sexual and physical/emotional violence?
 - a. Note: If clients experience both sexual and physical/emotional violence, they should only be counted under sexual violence to ensure that there is no duplication.

Description:	Number of people who inject drugs (PWID) on med months	ication-assisted therapy (MAT) for at least 6	
Numerator:	Number of people who inject drugs (PWID) on medication-assisted therapy (MAT) for at least 6 months within the reporting period	This indicator provides information on the total number of individuals who have been on treatment for at least 6 months within the reporting period.	
Denominator:	N/A		
Indicator changes (MER v2.6.1 to v2.7):	None		
Reporting level:	Facility		
Reporting frequency:	Annually		
How to use:	When proper and sufficient dosage is administered effective in reducing opioid use and the injecting be for HIV. In addition, MAT can help improve continuing therefore, all people who are dependent on opioid. The implementation of MAT programs should facility PWID including HIV testing services, linkages to ARV and a range of other prevention and harm reduction. Implementing partners providing MAT referrals-only services being provided meet the KP_MAT_TA required below. Please refer to the "KP_PREV" indicator to sefor that indicator as well.	chaviors that put opioid-dependent people at risk ty of treatment for those who are on ART. It is should be offered and have access to this service. It is and enhance access to HIV-specific services for it is reatment programs, PMTCT for female PWID, in services. You should not use this indicator unless it the irement outlined in the PEPFAR-support definitions	
How to collect:	This indicator provides information on the total nur assisted therapy (e.g., methadone, buprenorphine, dependency) for at least 6 months within the report can be generated by counting the number of individual least 6 months of MAT in the reporting period in treatment protocol (or WHO/UNAIDS standards) at Count all individuals who have completed at least 6 experience interruption in treatment, as long as the within the reporting period. Do not count individual period to be able to reach a minimum of 6 months.	or buprenorphine/naloxone to treat drug ting period. Consequently, data for this indicator duals who are currently receiving MAT or received accordance with the nationally approved the end of the reporting period. months of MAT even if they drop out, die, or ey completed the minimum of 6 months of MAT ls who initiate treatment too late in the reporting	
How to review for data quality:	This indicator makes use of program data as part of an ongoing cohort. The MAT register and/or patient-level data can be used to determine the number of people starting MAT in the defined period, as a cohort, and the number of those who are still in treatment at 6 months and who were on MAT for at least 6 months during the reporting period. Data should be reviewed regularly for the purposes of program management, to monitor progress		
How to calculate annual total:	N/A. Data is reported only once annually at Q4.	ect any data quality issues.	

Disaggregations:	Numerator Disaggregations:			
	Disaggregate Groups	Disaggregates		
	Sex	Male		
		Female		
	Denominator Disaggregations:			
	Disaggregate Groups	Disaggregates		
	N/A	N/A		
Disaggregate descriptions & definitions:	N/A			
PEPFAR-support definition:	Standard definition of DSD and TA-SDI used: Provision of key staff or commodities for PWID on MAT includes: procurement of methadone or any other medication assisted options for the treatment of opioid dependence, or funding for salaries of personnel delivering the service (i.e., HCW, program managers). Staff who are responsible for the completeness and quality of routine patient records (paper or electronic) can be counted here; however, staff who exclusively fulfill MOH and donor reporting requirements cannot be counted. Ongoing support for MAT services for PWID service delivery improvement includes: mentoring and supportive supervision, training, MAT guidance development, site level QA/QI, regular assistance with monitoring and evaluation functions and data quality assessments, or MAT consumption forecasting and supply management.			
Guiding narrative questions:	Were the individuals who initiated MAT too late in this reporting period (at least 6 months prior) excluded from the results?			

KD DDEV			
KP_PREV			
Description:	Number of key populations reached at least once with individual and/or small group-level HIV primary or secondary prevention interventions designed for the target population		
Numerator:	Number of key populations reached at least once with individual and/or small group-level HIV primary or secondary prevention interventions designed for the target population	The numerator can be generated by counting the number of unique individuals from an activity who are reached with primary or secondary prevention interventions designed for the intended key population.	
Denominator:	N/A		
Indicator changes (MER v2.6.1 to v2.7):	 Updated definition to require to offer condoms, lubricant, and offer or referral to PrEP to count an individual under KP_PREV. Updated definition to include giving the option of distributing an HIV self-test as an alternative to traditional HTS. Updated numerator and denominator to include primary or secondary interventions designed for intended key population. Updated definition to include reaching number of KPs at least once during reporting period. 		
Reporting level:	Facility & Community		
Reporting frequency:	Semi-Annually		
How to use:	This indicator provides information on the total number of unique individuals that have received individual level and/or small-group level intervention(s) at least once during the reporting period. This indicator will help determine the reach of key populations and may help understand the relative saturation (coverage) of PEPFAR-supported KP prevention programs when reliable population size estimates are available.		
	Small-group intervention is defined as less than or equal to 25 individual attendees in one setting.		
	HIV testing services (HTS) are required to be offered (at least once during the reporting period and/or in accordance with WHO/national guidance) unless the individual had previously been tested positive for HIV. Distributing a self-test kit (HIVST) intended for primary use (defined as for the individual's use rather than for a partner's or other person's use) meets this requirement. If the individual is self-identified as living with HIV, then HTS provision will not be a required element of this indicator.		
	An implementing partner may count an individual (with unknown HIV serostatus or self-identified as HIV-negative) as having received a prevention activity if they have provided or offered (1) HTS or distributed an HIV self-test kit for the individual's own use, (2) condoms and lubricant (unless prohibited), AND (3) offered or referred for PrEP, independent of the modality, during the reporting period. Condoms and lubricants can be offered under a total market approach as defined in the FY24 PEPFAR Technical Considerations.		
	If an individual is already known to be living with HIV a be provided or offered condoms and lubricant in addit qualify as being counted under this indicator. The tabl an implementing partner should and may offer in addi	tion to any other intervention in the table to le below lists the prevention interventions that	

Prevention Interventions for Key Populations

- Offer HTS or HIVST intended for primary use* (Required)
- Offer condoms and lubricant (Required unless prohibited by site or country i.e. prison setting or legal restrictions)
- Offer or refer to PrEP (independent of the modality), as applicable (Required)
- Targeted information, education, and communication (IEC)
- Outreach/Empowerment
- Offer mental health or psychosocial support services, if applicable
- Offer or refer to STI screening, prevention, and treatment
- Link or refer to ART
- Offer or refer to prevention, diagnosis, treatment of TB
- Offer or refer to screening and vaccination for viral hepatitis
- Offer or refer to Reproductive Health (Family Planning; PMTCT), if applicable
- Refer to medication-assisted therapy (MAT), if applicable
- Offer or refer to needle syringe program (NSP), if applicable

*Partner should also report the number of individuals tested under the indicator "HTS_TST" if HTS was conducted (and results were given) as part of the outreach activity. Please refer to the HTS_TST indicator definition sheet for details. All distributed HIVST kits should be reported under HTS_SELF in accordance with the HTS_SELF reference sheet. HIVST distribution should not be reported under HTS_TST. The partner is not expected to document the result of the HIVST as specified in the PEPFAR FY2024 Technical Considerations.

How to collect:

Tracking systems must be able to reduce double-counting of individuals in a reporting period. The numerator can be generated by counting the number of de-duplicated individuals who were reached and had completed the appropriate prevention intervention(s) designed for the intended key population. For example, this means that when a unique individual receives HTS referral plus condoms and lubricant at more than one occasion during the reporting period, **the person is counted only once** for being reached for this indicator.

Furthermore, de-duplication of all returning beneficiaries within the Q3-Q4 reporting period (April 1 – September 30) will also need to take place in Q4 reporting if they had already been counted under KP PREV in Q1-Q2 of the same fiscal year. For example, if an individual had received prevention interventions under KP_PREV through PEPFAR-supported program in January 2020 and was counted as being reached in FY20 Q2 reporting cycle, and this same individual was later reached with prevention services again by PEPFAR-supported program in June 2020, that individual should NOT be reported again in the FY20 Q4 reporting period. This de-duplication is critical to accurately track the ANNUAL number of unique individuals reached by PEPFAR within a given fiscal year. Trend analysis of past performance of KP_PREV data will be adversely affected with the change in frequency of KP_PREV reporting from annually to semi-annually if this de-duplication is ignored (i.e., annual number of KP_PREV reported within the same fiscal year would be inflated as the same individual would be counted twice if this de-duplication does not occur at Q4 reporting).

If possible, a unique identifier can be assigned to each individual. The use of a unique identifier can help programs monitor the frequency of contact/outreach of a single individual over time (i.e., Beneficiary A with unique identifier AW0901 had 4 documented outreach visits in FY20 but was only counted once under KP_PREV in FY20).

How to review for data quality:

Data should be reviewed regularly for the purposes of program management, to monitor progress towards achieving targets, and to identify and correct any data quality issues. Potential data quality issues with KP_PREV are:

- Numerator
 - Numerator = sum of the disaggregation: The number of KP reached with individual and/or small-group level preventive interventions should be equal to the sum of KP disaggregates.

	injects drugs), impleme	tially falling into more than one KP disaggregate (e.g., FSW who enting partners should be instructed to report an individual in only which they most identified.
How to calculate annual total:	Sum across both reporting periods; Q1-Q2 of the same fiscal year in Q4	de-duplicating unique individuals already reached and reported in reporting.
Disaggregations:	Numerator Disaggregations:	
	Disaggregate Groups	Disaggregates
	KP Type [Required]	 MSM TG FSW PWID People in prisons and other closed settings
	KP Type by Testing Services [Required]	 KP known positive by MSM, TG, FSW, PWID, people in prisons and other closed settings; KP was newly tested by MSM, TG, FSW, PWID, people in prisons and other closed settings; KP declined testing by MSM, TG, FSW, PWID, people in prisons and other closed settings
		Denominator Disaggregations:
	Disaggregate Groups	Disaggregates
Disaggregate descriptions & definitions:	because they are known to be I possible, for all persons accessi Implementing partners should I whether the client living with H case-surveillance system, so lor periods should be counted as K Newly Tested: Persons within e because they do not know their months ago (or more/less frequan HIV test on site or given an H should also receive information confirmatory testing should the HTS SELF reference sheets for results are newly tested HIV-potested" even if they return for a Declined Testing: Persons who, the reason for testing every 3-6 Guidelines), decline to be tested made to support key population services and to provide HIV test the autonomy of clients to decliprevention services, as long as the support testing successions.	each key population type for whom HIV testing is not indicated iving with HIV. HIV-positive test results should be verified, if ing HIV prevention services during the reporting period. maintain records (without personally identifiable information) on IV is linked to treatment. Ideally working to confirm through a ing as it is safe to do so. Clients tested positive in previous reporting mown Positives. ach key population type for whom HIV testing is indicated if HIV status, or their last HIV-negative test was more than 3-6 in the reporting about who to contact or a clinic to visit for HIVST for primary use. An individual who receives a HIVST kit and counselling about who to contact or a clinic to visit for HIVST have a reactive result. Please see the HTS TST and more information. Note: Persons who access testing and whose sitive in the reporting period should also be counted under "newly additional prevention services during that reporting period. after receiving an explanation of the benefits of HIV testingand months (or more/less frequently as indicated by National don-site or accept an HIVST. Although every attempt should be now with HIV testing as part of the package of HIV prevention ing on site or KP-competent sites, programs should also respect the this service. Clients who decline testing can still receive other the benefits of HIV testing were explained and testing was offered.
PEPFAR-support definition:	procurement of critical commoditie personnel providing any of the prev	DI used. s for KP receiving HIV prevention services includes: ongoing s such as test-kits, condoms, lubricants, or funding for salaries of ention package components (i.e., peer navigators, outreach responsible for the completeness and quality of routine patient

records (paper or electronic) can be counted here; however, staff who exclusively fulfill MOH and donor reporting requirements cannot be counted.

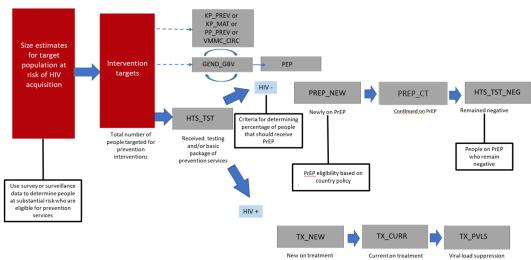
Ongoing support for HIV prevention among KP improvement includes: mentoring and supportive supervision; training; organizational strengthening; QA/QI; program design like development of training curricula, prevention guidance development, or standard operating procedures (SOPs) and follow-up to ensure fidelity to the program design; regular assistance with monitoring and evaluation functions and data quality assessments; or condom forecasting and supply management.

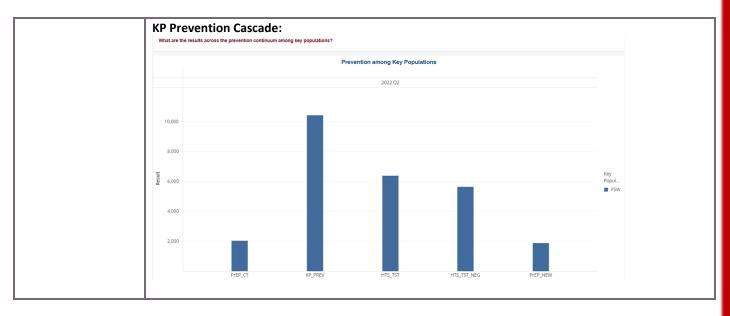
Guiding narrative questions:

- 1. Did the IMs de-duplicate all returning beneficiaries in Q3-Q4 who have already been counted in Q1-Q2 of this fiscal year? If not, why not?
- 2. Are there mechanisms in place (i.e., unique identifier) in which IMs can de-duplicate multiple outreach encounters within a fiscal year? What are these mechanisms? If mechanisms are not in place, how does the IM report individuals and not encounters within the fiscal year?
- 3. Do the testing service disaggregations equal the total number of KP_PREV reported? If not, why not?
- 4. What were the barriers in collecting testing service disaggregations for this indicator?
- 5. For each KP group reached, please describe the minimum set of services provided to that group, in addition to services that may depend on the client's individual risk or circumstances, as determined by the KP program.

Data visualization & use examples:

HIV Prevention Cascade:





	Number of individuals served by PEPFAR OVC programs for children and families affected by HIV		
Numerator:	Number of individuals served by PEP OVC programs for children and famil affected by HIV		
Denominator:	N/A		
Indicator changes (MER v2.6.1 to v2.7):	None		
Reporting level:	Facility & Community		
Reporting frequency:	Semi-Annually		
	One of PEPFAR's mandates is to care for "children who have lost a parent to HIV/AIDS, who are otherwise directly affected by the disease, or who live in areas of high HIV prevalence and may be vulnerable to the disease or its socioeconomic effects" (PEPFAR authorization). To meet this mandate, PEPFAR's Orphans and Vulnerable Children (OVC) programming serves the dual purposes of mitigating the impact of HIV/AIDS on children and adolescents and their families, as well as preventing HIV/AIDS related morbidity and mortality. COP Guidance details an approach to risk and resilience for the OVC portfolio that responds to the current stage of the HIV/AIDS pandemic and the child's needs. To implement this framework, three distinct but complementary models are required to address children's vulnerabilities and provide appropriate support services: OVC Comprehensive, OVC Preventive, and DREAMS (Figure 1). OVC_SERV is a direct (output) measure of the number of individuals receiving PEPFAR OVC program services for children and families affected by HIV/AIDS across these 3 models.		
	appropriate support services: OVC Co OVC_SERV is a direct (output) measu	omprehensive, OVC Preventive are of the number of individual ected by HIV/AIDS across these	en's vulnerabilities and provide e, and DREAMS (Figure 1). Is receiving PEPFAR OVC program
	appropriate support services: OVC Co OVC_SERV is a direct (output) measu services for children and families affe	omprehensive, OVC Preventive are of the number of individual ected by HIV/AIDS across these	en's vulnerabilities and provide e, and DREAMS (Figure 1). Is receiving PEPFAR OVC program
	appropriate support services: OVC Co OVC_SERV is a direct (output) measu services for children and families affe Figure 1: Three Distinct but Complemen OVC Comprehensive	omprehensive, OVC Preventive are of the number of individual ected by HIV/AIDS across these stary OVC_SERV Program Models	en's vulnerabilities and provide e, and DREAMS (Figure 1). ls receiving PEPFAR OVC program e 3 models.

The OVC SERV indicator can be used to:

- Determine the number of individuals (by age/sex and program status) that were served by the OVC Comprehensive Program.
- Understand the program participation status (i.e., active, graduated) or transferred/exited status of individuals in the OVC Comprehensive Program.
- Assess the ratio of caregivers to children or adolescent participants within the OVC Comprehensive Program.
- Identify the number of children 10-14 years of age that exclusively received an approved primary prevention of HIV and sexual violence intervention (i.e., primary prevention of both HIV and sexual violence) through the OVC Preventive Program.
- Gain an understanding of the number of AGYW enrolled in DREAMS that received one or more eligible OVC services as part of their DREAMS core package of services/interventionsin a reporting period.
- Ensure that OVC program implementation is matching community needs.

Determining Under Which Model(s) to Report

While individuals may programmatically be served by multiple OVC models, the 3 program model categories are mutually exclusive for the purposes of OVC_SERV reporting. To ensure that individual children and adolescents are not double counted under this indicator, the following hierarchy of the OVC_SERV program models must be followed when reporting on OVC_SERV (Figures 2 & 3). In some OUs and SNUs, this may require implementing partners to compare their program cohorts to determine under which OVC_SERV program model disaggregate an individual should be counted. Example scenarios are below:

- A 14-year-old girl is enrolled in the OVC Comprehensive Program, is an active DREAMS
 participant, and has completed an approved primary prevention of HIV and sexual violence
 intervention. She should be reported exclusively in the "OVC Comprehensive" disaggregate by
 the partner implementing the OVC Comprehensive program. The partners who serve her in the
 OVC Preventive or DREAMS program should not report her under OVC_SERV.
- A 10-year-old boy is enrolled in the OVC Comprehensive Program. Additionally, he completes an
 approved primary prevention of HIV and sexual violence intervention. He should be reported
 exclusively under the "OVC Comprehensive" disaggregate. The partner implementing the OVC
 Preventive program should not report this participant under OVC_SERV because he is already
 being reported under OVC_SERV through the partnerimplementing the OVC Comprehensive
 program.
- A 13-year-old girl is an active DREAMS participant, completes an approved primary prevention of
 HIV and sexual violence intervention, and is NOT enrolled in the OVC Comprehensive Program.
 She should be reported exclusively under the "DREAMS" disaggregate when she completes her
 first OVC_SERV eligible service (see Appendix D). She should also be counted under AGYW_PREV.
 The partner implementing the OVC Preventive program should not report this participant in
 their results because she is already being reported under OVC_SERV through the partner
 implementing DREAMS.
- A 12-year-old boy completes an approved primary prevention of HIV and sexual violence intervention and is not enrolled in the OVC Comprehensive program. He should be reported exclusively under the "OVC Preventive" disaggregate. This is the only scenario where the partner implementing the OVC Preventive program will report an individual under OVC_SERV— when it is the only program model in which an individual is participating.
- A 19-year-old female is completing secondary education with OVC program support and is the
 caregiver of a child in the OVC Comprehensive program. Both she and her child should be
 reported as "OVC" under the "OVC Comprehensive" disaggregate. The caregiver will not be
 counted under the "Caregiver" disaggregate because she is already being counted under the OVC
 Comprehensive 18-20 years of age disaggregate.
- A Peace Corps (PC) volunteer is providing OVC Preventive services at a site where another
 implementing partner is providing OVC Comprehensive services. In this case, both Peace Corps
 and the implementing partner should report their associated activities, ensuring that all entities
 receive accurate attribution for their work. It is not expected that double-counting of PC services

towards OVC_SERV Preventive will significantly impact the total number of OVC_SERV Preventive results. Prior to reporting, all Peace Corps OVC sites should review Appendix F.

Figure 2: Hierarchy of OVC_SERV Program Models for Individuals <18 Years of Age

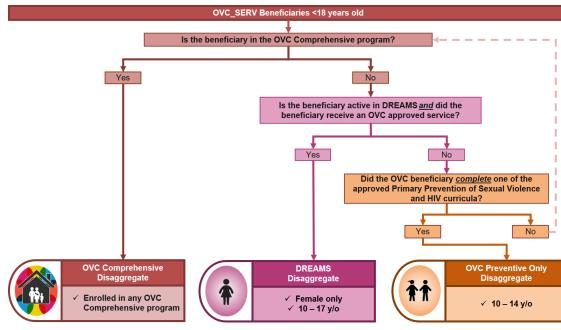
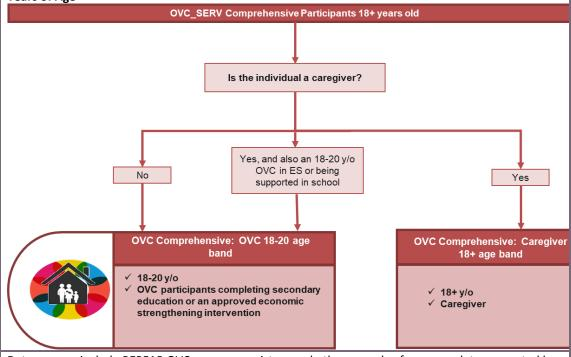


Figure 3: Hierarchy of OVC_SERV Comprehensive OVC & Caregiver Categories for Individuals 18+ Years of Age



How to collect:

Data sources include PEPFAR OVC program registers and other records of program data generated by implementing partners (IPs). Implementing partners' registers need to record sex and ages of children and caregivers who meet the criteria for the disaggregates included in this indicator (e.g., participation status, program model). Use of a unique ID system is recommended. All agencies and IPs serving individuals that meet the definition of OVC_SERV across program models are required to report on

this indicator (e.g., OVC partners, DREAMS partners serving AGYW 10-17 years of age with eligible OVC services). Additionally, agencies and IPs implementing approved primary prevention of HIV and sexual violence interventions (e.g., OVC Preventive) are required to report on this indicator regardless of funding source. In instances when a Peace Corps Volunteer is placed to work with a CDC, DOD, or USAID Implementing Partner that provides services to its beneficiaries under the OVC Comprehensive Model, the Peace Corps support falls under the OVC_SERV Preventive Model. Peace Corps supported OVC Activities should be reported according to guidelines outlined in Appendix F.

Each individual should be counted only once under OVC_SERV in the reporting period. Please follow the hierarchy detailed in Figures 2 & 3 to ensure that each individual is reported under only one program model (i.e., OVC Comprehensive, DREAMS, or OVC Preventive). Efforts will need to be made to de-duplicate OVC SERV data in SNUs with multiple IPs implementing thevarious program models. For example, if different IPs are serving OVC Comprehensive, OVC Preventive, and DREAMS program participants in one SNU, then these IPs will need to compare program records to determine under which OVC_SERV program disaggregate individual participants should be counted following the reporting hierarchy. An IP implementing the OVC Preventive program model may end up reporting significantly fewer individuals than they are actually serving, because the Preventive model falls lowest on the hierarchy in Figure 2, and individuals may already be counted in a different program model disaggregate. When targets are set by program model, this should also be taken into consideration. The only individuals who should be reported in the Preventive model are those who are not receiving services in the Comprehensive model or in DREAMS. Correct reporting of OVC SERV will require comparing program records with IPs implementing the other program models in the same SNU to determine how many program models an individual is participating in and where to count them. Similarly, theonly individuals who should be reported in the DREAMS model are those not receiving services in the Comprehensive model. All individuals receiving services in the Comprehensive model should be counted there.

For those reported under OVC Comprehensive, IPs must record the participation status of children and caregivers (i.e., active or graduated) or if they are transferred out to a PEPFAR-supported partner, transferred out to a non-PEPFAR supported partner, or exited without graduation. The program participation status and transfer/exit disaggregate categories are mutually exclusive.

How to review for data quality:

Review PEPFAR OVC implementing partners' results to ensure that there is no double counting between program models (e.g., OVC Comprehensive, DREAMS, OVC Preventive) and between program participation status and transfer/exit disaggregate categories within OVC Comprehensive.

Review IP and site results for deviations from one period to the next which may indicate rapid exit and entry of program participants or high sudden graduation rate in one period as compared to another period.

How to calculate annual total:

This is a <u>snapshot</u> indicator. Individuals should only be counted once by each partner at Q4 reporting. Individuals should only be counted under one OVC program model at Q4 reporting (see Figures 2 & 3 and "how to collect" section above).

Q4 OVC_SERV = (OVC Comprehensive Active Q4 + Graduated Q4) + (DREAMS Q4) + (OVC Preventive Q4)

All disaggregates except for "active" under OVC Comprehensive are a snapshot for the entire fiscal year at the time of reporting. This includes graduated, exited, and transferred disaggregates under OVC Comprehensive; DREAMS; and OVC Preventive.

Under OVC Comprehensive, program participation status at the end of Q4 should take precedence for where to count an individual (i.e., if an individual was counted as exited without graduation at Q2 but had met the criteria to be counted as active at Q4, then they should be reported at Q4 only under the active category and not in the total reported for exited without graduation).

Disaggregations:		Numerator Disaggregations:
	Disaggregate Groups	Disaggregates
	OVC Comprehensive	Program Participation Status
	[Required]	 Active OVC, by: Unknown age F/M, <1 F/M, 1-4 F/M, 5-9 F/M, 10-14 F/M, 15-17 F/M, 18-20 F/M Caregiver, by: 18+ F/M Graduated OVC, by: Unknown age F/M, <1 F/M, 1-4 F/M, 5-9 F/M, 10-14 F/M, 15-17 F/M, 18-20 F/M
	0)(0.5 ;;	O Caregiver, by: 18+ F/M
	OVC Exited or Transferred [Required]	 Transferred out to a PEPFAR-supported partner Transferred out to a non-PEPFAR supported partner Exited without graduation
	DREAMS [Required]	Age/Sex: Unknown age F/M, 10-14 F/M, 15-17 F/M
	OVC Preventive [Required]	Age/Sex: Unknown age F/M, 5-9 F/M, 10-14 F/M
		Denominator Disaggregations:
	Disaggregate Groups	Disaggregates
	N/A	N/A

Disaggregate descriptions & definitions:

Please see Figures 2 & 3 to help determine under which disaggregate category to report individual program participants. Remember that for the purposes of OVC_SERV reporting these categories are **mutually exclusive.**

OVC COMPREHENSIVE

Active: A child or caregiver who has received at least one eligible PEPFAR OVC program service in each of the preceding 2 quarters. New individuals enrolled during the reporting period can be counted as active only if they have received at least one service in the preceding quarter.

- Child program participants ("OVC") are defined as children and adolescents 0-17years of age. Individuals aged 18-20 years are also included as "OVC" if they are completing secondary education or an approved economic strengthening intervention.
 - OVC 18-20 years of age should be counted in the OVC 18-20 years age/sex disaggregate, rather than the Caregiver 18+ years age/sex disaggregate, even if they are caregivers themselves (see Figure 3).
- Caregivers fulfill the role of parent or guardian to a child program participant. For OVC_SERV, there should be no more than 2 primary caregivers per household. In most cases, given the vulnerability status of the households PEPFAR serves, there is likely to be only one primary caregiver. While adults or household members who are not caregivers fulfilling the role of parent or guardian may indirectly benefit from program support or access a one-time service, they should not be counted, as that does not meet the intention of increasing primary caregivers' access to critical services and support.
- All active OVC Comprehensive participants (both children and caregivers) must:
 - Have a case plan that has been developed or updated in the last 12 months that monitors their progress towards the graduation benchmarks (see details on the benchmarks below).
 - Have received directly from the project, was facilitated to obtain, or has a completed referral for at least one intervention in each of the preceding 2 quarters (see Appendix
 D for illustrative eligible interventions; if a service is not included on this list, the partner must seek and receive approval from local USG funding agency and notethis in the OVC_SERV narrative).
 - Intake assessment, enrollment, subsequent assessments including HIV risk assessment, case plan development, and case plan monitoring are considered

critical administrative processes rather than services, but remain critical to ensuring provision of needs-based services in a timely manner.

• In addition, child program participants ("OVC") 0-17 years of age and OVC 18-20 years of age completing secondary education or an approved economic strengthening intervention must:

Be monitored at least quarterly, but as often as is necessary according to the child's safety, schooling, stability, and health status. Monitoring includes establishing contactin person, or virtually where needed, to ensure that the case plan is progressing, anddocumentation of this contact is recorded in the case plan.

Graduated: The point at which a household enrolled in a PEPFAR OVC Comprehensive Program is deemed to have become more resilient and is no longer in need of PEPFAR OVC project-provided services. For caregivers and child program participants to be counted as an individual graduated in DATIM, all child and all caregiver program participants in a household must meet all applicable (age and HIV status specific) graduation benchmarks established by PEPFAR for improving resiliency in the household.

- At Q2: Report the number of children and caregivers that graduated from the OVC program in previous two quarters. At Q4: Report the number of children and caregivers that graduated from the OVC program in the past 4 quarters.
- For the purposes of graduation, a household is defined as all children in the household/family unit less than age 18 years who based on risk assessment are enrolled in the OVC project and their caregiver(s) (not to exceed 2 people fulfilling the role of parent or guardian per household/family unit).
- PEPFAR guidance for graduation from an OVC project includes the following 8 benchmarks
 (Figure 4) which align with the illustrative services in <u>Appendix D</u>. Please see <u>Appendix E</u> for
 additional details, definitions, and data sources for each minimum required benchmark.
 Countries may include additional benchmarks based on local criteria for achieving stability, but
 the 8 global benchmarks are a minimum requirement.
- Please note: CLHIV enrolled in the comprehensive program should follow the same graduation protocols as other enrolled children. When they and their families meet all their applicable required graduation benchmarks (including viral suppression which is only applicable to CLHIV and Caregivers living with HIV), they should be graduated from the program and counted under the OVC_SERV Comprehensive Graduated disaggregate and removed from the Active disaggregate. Because this may cause the associated indicator OVC_HIVSTAT_POS to decrease, please explain any graduations of CLHIV in the narrative section to account for it. As with all children and families enrolled in the comprehensive program, it is critical to remind graduating C/ALHIV and their caregivers that they can re-enroll at any time that they are not meeting the benchmarks.

Figure 4: Minimum Required Graduation Benchmarks

	Benefic ia ries				House-	
Benc hmarks	Allages	HIV+	10–17 years	0–4 years	School age	hold
1. Known HIV status (or test not required)	/					
2. Virally suppressed		1				
3. Knowledgeable about HIV prevention			1			
4. Not malnourished				1		
5. Improved financial stability						1
6. No violence						/
7. Not in a child-headed household						1
8. Children in school					1	

Exited or Transferred:

- Data reported into the Exited or Transferred disaggregate should only include individuals exiting
 or transferring from the OVC Comprehensive program. However, the Exited or Transferred
 disaggregate will not be included in the OVC Comprehensive total. The OVC Comprehensive total
 includes only active and graduated program participants.
- At Q2: Report the number of children and caregivers that exited or transferred from the OVC program in previous 2 quarters. At Q4: Report the number of children and caregivers that exited or transferred from the OVC program in the past 4 quarters.
- "Transferred out to a non-PEPFAR-supported partner" is defined as when a child or caregiver has transitioned to programs that are not PEPFAR-funded. These could include country-led services or other donor-funded programs.
- "Transferred out to a PEPFAR-supported partner" is defined as when a child or caregiver has transitioned from the support of one PEPFAR partner to another PEPFAR partner.
- **"Exited without graduation"** is defined as when a child or caregiver has not received program services in each of the past 2 preceding quarters or is lost-to-follow up, re-located, died, or the child has aged-out of the program without the household meeting graduation benchmarks from the PEPFAR OVC program.

DREAMS

- Active DREAMS participants aged 10-17
 - To be counted under this disaggregate, an active DREAMS participant who is not otherwise actively enrolled in the OVC Comprehensive Program must complete a DREAMS service/intervention that is also included in the list of OVC_SERV illustrative services (Appendix D).
 - At Q2: Report those that completed an eligible OVC intervention in the previous 2 quarters. At Q4: Report those that completed an eligible OVC intervention in the past 4 quarters.
 - Examples of DREAMS services that are also an OVC_SERV eligible services include: receipt of education support, completion of an evidence-based primary prevention intervention, participation in a structured safe spaces intervention, provision of psycho-social support and/or legal assistance related to child protection or violence cases, etc. (see Appendix D for more examples).
 - These individuals are not required to have an OVC case plan or to be monitored using the OVC graduation benchmarks. Active DREAMS participants should also be counted under the AGYW_PREV indicator according to their layering status.
 - Active DREAMS participants aged 10-17 should be counted under both AGYW_PREV and the OVC_SERV DREAMS disaggregate, per each indicator's definition. Intervention completion definitions should be consistent across indicators and should be documented in each OU's DREAMS layering table (see AGYW_PREV reference sheet). Note that it is possible for some individuals to be counted under AGYW_PREV but not the OVC_SERV DREAMS disaggregate. Only DREAMS AGYW who meet the definition above should be counted under OVC_SERV, whereas all DREAMS participants are counted under AGYW_PREV according to their layering status
 - Active DREAMS participants aged 18+ who are not otherwise actively enrolled in the OVC Comprehensive Program should NOT be counted under OVC SERV.
 - PEPFAR IPs who serve AGYW meeting the above definition, regardless of funding source, partner type, or platform, should report on this indicator (i.e., both OVC and DREAMS partners can and should report following indicator guidance).

OVC PREVENTIVE

Prevention of HIV and sexual violence are important services that fit under the core components of the OVC program. Delivery of these services may differ from the OVC Comprehensive model. Individuals counted in this disaggregate are:

Children aged 10-14 who have completed <u>only</u> a primary prevention of HIV & sexual violence intervention.

- These individuals are not otherwise actively receiving services in the OVC Comprehensive program and are not active DREAMS participants. Therefore, they are not required to have an OVC case plan or to be monitored using the OVC graduation benchmarks.
- At Q2: Report the number of children that have completed an approved primary prevention intervention in the past 2 quarters. At Q4: Report the number of children that have completed an approved primary prevention intervention in the past 4 quarters.
- O Approved primary prevention of sexual violence and HIV interventions are as follows: Families Matter Program, Parenting for Lifelong Health (also known as Sinovuyo), Coaching Boys into Men, and No Means No Worldwide. Countries are strongly encouraged to implement one of these 4 pre-approved curricula. All other curricula used for 10-14 years primary prevention must be approved by GHSD/PEPFAR and the relevant agency HQ and must include the 3 GHSD/PEPFAR evidence-informed modules on healthy and unhealthy relationships, healthy choices about sex, and understanding consent.

Figure 5: OVC_SERV Numerator Categories

Program Model	Who	What	When Reported	
	Active Children Children (ages 0-17) Youth 18-20 completing secondary school or an approved economic intervention	 Have received 1+ eligible program services Have a current case plan (updated within last year) Are monitored at least quarterly Are monitored against the graduation benchmarks 	At Q2 & Q4: Meets definition in each of the past two quarters, or in past quarter if beneficiary was newly enrolled	
OVC Comprehensive	Active Caregivers • Ages 18+ • Fulfill role of parent/guardian • ≤ 2 per household	Have received 1+ eligible program services Are monitored against the graduation benchmarks		
	Graduated Children & Caregivers • See respective definitions above	All children and caregivers in a household have met all applicable graduation benchmarks	 At Q2: graduated in past 2 quarters At Q4: graduated in past 4 quarters 	
DREAMS	Active DREAMS beneficiary ages 10-17 NOT enrolled in OVC Comprehensive Program	Have received 1+ DREAMS services that are also an eligible OVC_SERV service Do not need an OVC case plan or to be monitored using the graduation benchmarks	At Q2: received eligible service in past 2 quarters At Q4: received eligible service in past 4 quarters	
OVC Preventive Only	Children ages 10-14 NOT enrolled in OVC Comprehensive Program or in DREAMS	 Have completed an approved primary prevention of HIV & sexual violence intervention Do not need an OVC case plan or to be monitored using the graduation benchmarks 	At Q2: completed intervention in past 2 quarters At Q4: completed intervention in past 4 quarters	

PEPFAR-support definition:

Modifications to standard definition of DSD and TA-SDI related to eligible goods and services:

Provision of key staff or eligible goods/services for OVC program participants receiving care and support services in the community includes: For participants of OVC programs, this can include funding of salaries (partial or full) for staff of the organization delivering the individual, small group, or community level activity (e.g., psychosocial support, child protection services, education, etc.). Partial salary support may include stipends or incentives for volunteers/para-social workers or paying for transportation of those staff to the point of service delivery. For goods or services to be eligible, goods or services (e.g., bursaries, cash transfers, uniforms) can either be paid for out of the implementing partner's budget or be provided as a result of the IPs efforts to leverage and mobilize non-project resources. For example, an IP may help individuals fill out and file forms necessary for the receipt of government provided cash transfers, social grants, or bursaries for which they are

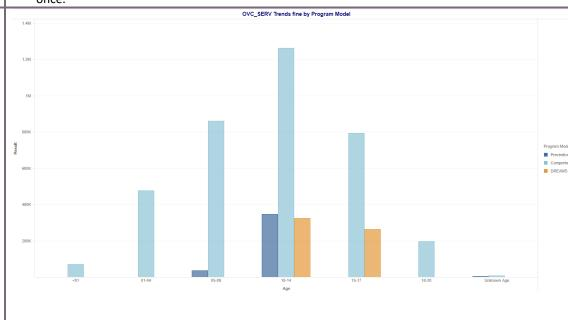
eligible. Given the focus on long-term local ownership, IPs are encouraged to mobilize goods and services whenever possible.

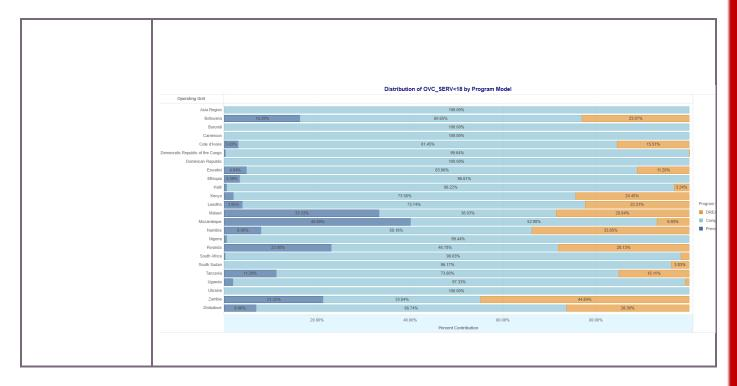
For care and support services, ongoing support for OVC service delivery for improvement includes: the development of activity-related curricula, education materials, etc., supportive supervision of volunteers, support for setting quality standards and/or ethical guidelines, and monitoring visits to assess the quality of the activity, including a home visit, a visit to a school to verify a child's attendance and progress in school or observation of a child's participation in kids' clubs.

Guiding narrative questions:

- Please explain reasons and context for highest/lowest performing partners' performance (i.e., results/target) for OVC_SERV total numerator and OVC_SERV <18, including any programmatic shifts or monitoring updates.
- 2. For OVC Comprehensive, please explain results by Program Participation Status:
 - a. For active program participants, were there any interventions that were provided and approved by local USG funding agency that were not included in the illustrative examples (Appendix D)?
 - b. For graduation, were any of the benchmarks especially challenging to achieve or monitor? If so, which ones and why?
 - For graduation, please note how many of the total graduated results were CLHIV graduations.
- 3. For OVC Comprehensive, please explain results by exited/transferred:
 - a. How many individuals exited without graduation? Please explain the reasons for exiting without graduation and try to quantify with percentages if possible. Are there certain partners with higher rates of exiting without graduation? How are you managing this with the partner(s)?
 - b. How many individuals were transferred? To whom (e.g., other NGOs, government support, etc.) were they transferred? Where were beneficiaries transferred? Please provide disaggregates for beneficiaries transferred to specific sources of support.
- 4. For the OVC Preventive disaggregate, which approved primary prevention of HIV and sexual violence intervention(s) were implemented during the reporting period? Were there any implementation challenges that affected results?
- 5. For the DREAMS disaggregate, what were the most common interventions that DREAMS participants received? Were there any implementation challenges that affected results?
- 6. Please explain the steps taken by partners working in the same district to ensure that individuals were counted in the correct program model disaggregate and were not counted more than once.

Data visualization & use examples:





Description:	Number of priority populations (PP) reached with the standardized, evidence-based intervention(s)		
Description:	required that are designed to promote the adoption of HIV prevention behaviors and service uptake		
Numerator:	Number of priority populations reached with standardized HIV prevention intervention(s) that are evidence-based	The numerator is the number of individuals from each priority population reached with HIV prevention interventions during the reporting period. For the purposes of reporting, the team will sum the numbers reached in each of the priority populations and report that total (details of the priority populations reached should be explained in the narratives).	
Denominator:	N/A		
Indicator changes (MER v2.6.1 to v2.7):	 Added distribution of an HIV self-test kit (HIVST mentioned instead of referral for HTS.) for primary use as an option where HTS was	
Reporting level:	Facility & Community		
Reporting frequency:	Semi-Annually		
	reach to priority populations. It may also help inform for priority populations when reliable population size. Priority populations: Priority populations should be and must have a documented HIV prevalence or incountry. Groups that might be counted as priority populations. Adolescent girls and young women (determined and Adolescent boys and young men (determined and Adult men (determined using the reported age, Clients of sex workers Displaced persons Fishing communities Military and other uniformed services Mobile populations Non-injecting drug users Package of interventions: Together with the impler interventions for each of the priority populations. In population, all prevention interventions may not be intervention must be available in the catchment are adhere to written protocols, include goals and active behaviors that support HIV prevention and service of interventions should comprise multiple encounters. Children 10-14 years of age who are receiving an and violence intervention should be reported under ON PP PREV. Please see the OVC SERV reference sheet in accordance with WHO/national guidance) unless	the estimates are available. It defined by each country in the indicator narrative idence greater than the general population of the opulations include: It dusing the reported age/sex disaggregations) It is in the reported age/sex disaggregations (sex disaggregations) It is in the reported age/sex disaggregations (sex disaggregations) It is defined catchment area for the specific priority offered by one IP. However, all required the forthe priority population. Interventions must ities, and be designed to promote adoption of key uptake among the priority population(s). The with the same individuals or groups. It is proved primary prevention of HIV and sexual of the forther detail. It is dest once during the reporting period and/or	

rather than for a partner's or another person's use) meets this requirement. If the individual is self-identified as living with HIV, then HTS provision will not be a required element of this indicator.

Conducting risk assessments or screening to determine the need for HIV testing also meets the HTS component of PP_PREV. For example, if there is a ten-year-old girl enrolled in DREAMS, we would anticipate that she would not need to be tested for HIV if a risk assessment determines that she is not sexually active and she does not have any additional risk factors for HIV.

The table below lists the interventions that must be offered in addition to HTS (or HTS screening/referral).

Required Interventions for	Required Interventions for
Adult Populations	Youth Populations
 Promotion of relevant prevention and clinical	Promotion of relevant youth-friendly prevention
services and demand creation to increase	and clinical services and demand creation to
awareness, acceptability, and uptake of these	increase awareness, acceptability, and uptake of
services.	these services.
 Information, education, and skills development	 Information, education and skills development
to: reduce HIV risk and vulnerability; correctly	to: reduce HIV risk and vulnerability; correctly
identify HIV prevention methods; adopt and	identify HIV prevention methods; adopt and
sustain positive behavior change; and promote	sustain positive behavior change; and promote
gender equity and supportive norms and stigma	gender equity and supportive norms and stigma
reduction.	reduction.
 HTS screening or distribution of an HIVST;	 HTS screening or distribution of an HIVST;
facilitated linkage to care and prevention	facilitated linkage to care and prevention
services; and/or support services to promote	services; and/or support services to promote use
use of, continuity of, and adherence to care.	of, continuity of, and adherence to care.
Condom and lubricant (where feasible) promotion, skills building, and facilitated access to condoms and lubricant (where feasible) through direct provision or linkages to social marketing and/or other service outlets.	Condom and lubricant (where feasible) promotion, skills training, and facilitated access to condoms and lubricant (where feasible) through direct provision or linkages to social marketing and/or other youth-friendly, community-based service outlets. Programs targeting adults to raise awareness of HIV risks for young people, promote positive parenting and mentoring practices, and effective adult-child communication about sexuality and sexual risk reduction.

How to collect:

Data collection requires reliable tracking systems that are designed to count the number of one-on-one encounters or participation in group interventions and that reduce double counting of individuals in a reporting period. Data should be collected at every encounter/point of service and aggregated in time for PEPFAR reporting cycles. This indicator only counts those interventions at the individual and/or group level.

A partner may count an individual (with unknown HIV serostatus or self-identified as HIV-negative) as having received a prevention intervention if they have provided HTS (or distributed an HIV self-test for an individual's own use) and/or HTS screening <u>AND</u> at least one of the other listed prevention interventions during the reporting period. If an individual is already known to be living with HIV at the time of service delivery, she/he/they should receive at least one of the interventions listed in the table (outside of HTS) to qualify as being counted under this indicator.

Tracking systems must be able to reduce double counting of individuals in a reporting period. An individual will be reported when she/he/they first receives any of the required interventions in the reporting period; if the same individual receives any subsequent interventions during the same reporting period they will be reported as a returning beneficiary and not counted again in the reporting period.

Furthermore, de-duplication of all returning beneficiaries within the Q3-Q4 reporting period (April 1 - September 30) will also need to take place in Q4 reporting if they had already been counted under PP PREV in Q1-Q2 of the same fiscal year. For example, if an individual had received prevention interventions under PP PREV through PEPFAR-supported program in January 2017 and was counted as being reached in FY17 Q2 reporting cycle, and this same individual was later reached with prevention services again by PEPFAR-supported program in June 2017, that individual should **NOT** be reported again in the FY17 Q4 reporting period. This de-duplication is critical to accurately track the ANNUAL number of unique individuals reached by PEPFAR within a given fiscal year. Trend analysis of past performance PP_PREV data will be adversely affected with the change in frequency of PP_PREV reporting from annually to semi-annually if this de-duplication is ignored (i.e., annual number of PP PREV reported within the same fiscal year would be inflated as the same individual would be counted twice if this de-duplication does not occur at Q4 reporting). If possible, a unique identifier should be assigned to program participants or names can be collected to track individual participation in the prevention interventions/sites. Site (facility and community) level system should maintain accurate registers for each individual priority population and sum these individual populations when reporting this indicator. Data should be reviewed regularly for the purposes of program management, to monitor progress How to review for towards achieving targets, and to identify and correct any data quality issues. data quality: Testing services disaggregates should not exceed the numerator. Sum across both reporting periods; de-duplicating unique individuals already reached and reported in How to calculate Q1-Q2 of the same fiscal year in Q4 reporting. annual total: **Numerator Disaggregations:** Disaggregations: **Disaggregate Groups** Disaggregates Age/Sex 10-14 F/M, 15-19 F/M, 20-24 F/M, 25-29 F/M, 30-34 F/M, [Required] 35-39 F/M, 40-44 F/M, 45-49 F/M, 50+ F/M, Unknown Age F/M **Testing Services** Known positive [Optional] Newly tested and/or referred for testing • Declined testing and/or referral Test not required based on risk assessment **Priority Population Type** Clients of sex workers [Optional] Displaced persons (e.g., refugees) Fishing communities Note that AGYW and adult men Military and other uniformed services (including police, are NOT listed here as these border guards, and security workers) population groups can be Mobile Populations (e.g., migrant workers, truck drivers) ascertained using the age/sex Non-injecting drug users disaggregate group found above. Other Priority Population Type (Describe in the narrative) **Denominator Disaggregations: Disaggregate Groups Disaggregates** N/A N/A **Testing Services Disaggregates Definitions:** Disaggregate Known Positive: Persons within each priority population type for whom HIV testing is not descriptions & indicated because they are known to be living with HIV. HIV-positive test results should be definitions: verified, if possible, for all persons accessing HIV prevention services during the reporting period. Implementing partners should maintain records (without personally identifiable information) on

- whether the client living with HIV is linked to treatment. Patients tested positive in previous reporting periods should be counted as Known Positives.
- Newly Tested and/or Referred for Testing: Persons within each priority population type for
 whom HIV testing is indicated because they do not know their HIV status or their last HIVnegative test was more than 3-6 months ago (or more/less frequently as indicated by National
 Guidelines) should either be offered an HIV test on site or given an HIVST for primary use. An
 individual who receives an HIVST kit should also receive information about who to contact or a
 clinic to visit for confirmatory testing should the HIVST have a reactive result. Note: Persons who
 access testing and whose results are newly tested HIV-positive in the reporting period should also
 be counted under "newly tested" even if they return for additional prevention services during
 that reporting period.
- Declined Testing and/or Referral: Persons who, after explaining the benefits of HIV testing and the reason for testing every 3-6 months (or more/less frequently as indicated by National Guidelines), decline to be tested on-site or accept an HIVST. Although every attempt should be made to support priority populations with HIV testing as part of the package of HIV prevention services and to provide HIV testing on site or PP-friendly sites, programs should also respect the autonomy of clients to decline this service. Clients who decline testing and/or referral can still receive other prevention services, if the benefits of HIV testing were explained and testing (or an HIVST) was offered.
- **Test not required based on risk assessment:** Persons who, based on screening or a risk assessment, do not require a test for HIV during the reporting period. That is, it was determined through the screening or risk assessment that an HIV test was not needed.

PEPFAR-support definition:

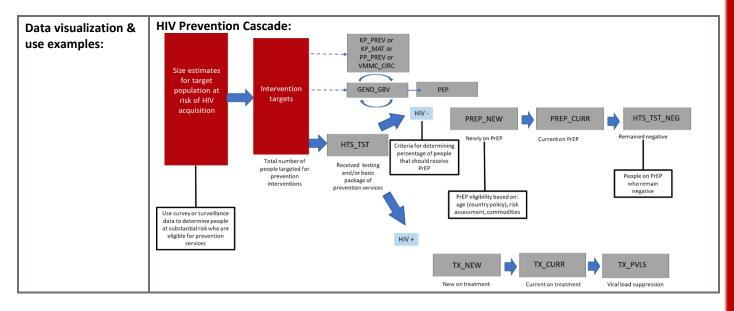
Standard definition of DSD and TA-SDI used.

<u>Provision of key staff or commodities for priority populations receiving HIV prevention services includes</u>: ongoing procurement of critical commodities such as condoms, teaching materials, or community promotion materials; funding for salaries of personnel who deliver components of the intervention; or paying for transportation of those staff to the point of Service delivery. Staff responsible for the completeness and quality of routine patient records (paper or electronic) can be counted here; however, staff who exclusively fulfill MOH and donor reporting requirements cannot be counted.

<u>For priority populations receiving HIV prevention, ongoing support services service delivery improvement includes</u>: site supervision; training or assistance with monitoring and evaluation; QI/QC; and development of materials and protocols.

Guiding narrative questions:

- 1. Please help us understand what is being tracked or counted under PP_PREV:
 - a. Describe the types of activities or interventions that are being provided to beneficiaries.
 - b. If a specific evidence-based intervention or curriculum is being implemented, please provide the name.
 - c. Specify the priority populations counted under PP_PREV and if priority populations are either receiving the intervention themselves or indirectly benefiting from intervention, based on other beneficiaries' receipt or access to the intervention.
- 2. PP_PREV requires that HIV testing services (HTS) be offered (at least once during the reporting period) unless the individual self-identifies as living with HIV.
 - a. Are you tracking the number of HIV tests conducted or self-test kits distributed through PP_PREV activities? If so, please provide the number.
- 3. If PP_PREV increased or decreased by >25% since the last reporting period, please explain the reasons (e.g., budget changes, changes to how curriculum-based interventions are tracked, activities included in PP_PREV that were previously counted elsewhere, etc.).



PrEP_CT			
Description:	Number of individuals, excluding those newly enrolled, that return for a follow-up visit or re-initiation visit to receive pre-exposure prophylaxis (PrEP) to prevent HIV during the reporting period		
Numerator:	Number of individuals that returned for a follow- up or re-initiation visit to receive PrEP during the reporting period	N/A	
Denominator:	N/A	N/A	
Indicator changes (MER v2.6.1 to v2.7):	 Updated guiding narrative questions. Added additional reporting disaggregates including PrEP distribution and PrEP type 		
Reporting level:	Facility		
Reporting frequency:	Quarterly		
How to use:	Tenofovir-containing oral PrEP reduces the risk of HIV acquisition among numerous populations when taken effectively. WHO guidelines recommend offering oral PrEP, as well as other long-acting injectable products to those at higher risk of HIV infection. This level of elevated risk has been seen among serodifferent couples with inconsistent condom use when the partner living with HIV is not virally suppressed or when there are partners outside of the main relationship, pregnant and breastfeeding women, people in prison or other closed settings, men who have sex with men (MSM), transgender people (TG), sex workers (SW) of all genders, and people who inject drugs (PWID), as well as adolescent girls and young women (AGYW) in many parts of sub-Saharan Africa. PEPFAR supports WHO guidelines on the use of oral and long-acting injectable PrEP as part of a package of comprehensive structural, biomedical and behavioral prevention services. In most settings, oral PrEP and new PrEP products will be integrated into existing prevention or treatment services for the target population. As PEPFAR continues to scale up PrEP service delivery, monitoring ongoing PrEP service utilization will be important to understand which populations are using this prevention intervention. Understanding engagement in PrEP services by population will help improve implementation strategies for those in highest incidence communities initiating PrEP and the strategies for supporting continuity of services.		
How to collect:	 The numerator can be generated by counting the number of established PrEP users on any approved PrEP regimen or type that returned for a follow-up visit during the reporting period. Newly initiating PrEP during the reporting period should be counted only under PrEP NEW. PrEP_CT counts re-initiations and follow-up visits for established PrEP clients and intends to measure continuity of PrEP use. Unlike HIV treatment, PrEP use does not have to be lifelong. Effective PrEP tracks periods of risk of HIV acquisition and may cease once an individual is no longer at risk for HIV. This indicator intends to measure continued use of PrEP at any point within the reporting period. At Q1: report the number of returning PrEP users that had at least one PrEP follow-up or reinitiation visit that took place during Q1. At Q2: report the number of returning PrEP users that had at least one PrEP follow-up or reinitiation visit that took place during Q2. At Q3: report the number of returning PrEP users that had at least one PrEP follow-up or reinitiation visit that took place during Q3. At Q4: report the number of returning PrEP users that had at least one PrEP follow-up or reinitiation visit that took place during Q4. PrEP users should not be counted in PrEP_NEW and PrEP_CT in the same reporting period. If an individual initiates PrEP during the reporting period and returns for a follow-up visit during the same reporting period, that individual should only be counted in PrEP_NEW in that reporting period. 		

- If an individual transitions from one PrEP method to a new PrEP method (e.g., from oral PrEP to injectable PrEP) they should be counted under PrEP_CT as a re-initiation or continuing PrEP user, NOT under PrEP_NEW. If a current PrEP user changes to a new PrEP type during the reporting period, only the PrEP type at their most recent visit in the reporting period should be recorded under the 'PrEP Type' disaggregate.
- If an established user has multiple follow-up visits within the same reporting period, they should only be counted once, in accordance with their most recent visit in the reporting period. This applies to individuals on any PrEP method.
 - o If an individual is on a long-acting injectable PrEP method in which the injection schedule requires more than one injection administration visit in a single reporting period (e.g., CAB LA injections administered every 8 weeks and 2 injection visits fall within the same reporting period), that user can only be counted under PrEP_CT once in the given reporting period.
- If an individual tests positive at his or her PrEP follow-up appointment and is then initiated on PEPFAR-supported treatment in the same reporting period, that individual could be counted as PREP_CT in addition to TX_NEW and TX_CURR (given successful transfer into the ART program) within that reporting period. They would notbe counted under PREP_CT in subsequent reporting periods.

Key Populations (KPs):

Reporting of the key population disaggregation should be consistent with what is described under the KP_PREV "How to review for data quality" section on mutual exclusivity of an individual who falls under multiple KP categories (e.g., FSW who injects drugs). In such instances, the individual should only be reported in ONE KP disaggregation category with which this person is most identified. See Appendix A to support the identification of key populations at service delivery.

The first priority of data collection and reporting of PrEP among key populations must be to <u>do no</u> <u>harm</u>. These data must be managed confidentially to ensure the identities of individuals are protected and to prevent further stigma and discrimination of key populations.

NOTE: In accordance with PrEP guidance, not all PrEP beneficiaries are expected to fall within the KP disaggregates; therefore, the total disaggregations for KP does not have to sum to the numerator total. Both KP-specific and clinical partners should complete these KP disaggregations, but only if safe to maintain these files and to report.

How to review for data quality:

Numerator \geq subtotal of test result disaggregate group. Numerator \geq subtotal of KP population type disaggregate group.

How to calculate annual total:

There should be no annual total. PrEP users who continue on PrEP across reporting periods will be counted in multiple reporting periods; therefore, to avoid double-counting, the numerator should not be summed across reporting periods.

Disaggregations:

Numerator Disaggregations:		
Disaggregate Groups	Disaggregates	
Age/Sex [Required]	• 15-19 F/M, 20-24 F/M, 25-29 F/M, 30-34 F/M, 35-39 F/M, 40-44 F/M, 45-49 F/M, 50+ F/M, Unknown Age F/M	
Test Result [Required]	PositiveNegativeOther	
Key Population Type [Required]	 People who inject drugs (PWID) Men who have sex with men (MSM) Transgender people (TG) Female sex workers (FSW) People in prison and other closed settings 	
Pregnancy/breastfeeding status [Optional]	PregnantBreastfeeding	

	DrED Distribution [Ontional]	a Facility	
	PrEP Distribution [Optional]	FacilityCommunity (associated with a facility)	
	PrEP Type [Required]	Oral	
		Injectable	
		Other	
		Denominator Disaggregations:	
	Disaggregate Groups Disaggregates		
	N/A	N/A	
Disaggregate	Age: Age is defined as the age at the time of the most recent PrEP re-initiation or continuation visit		
descriptions &	during the reporting period.		
definitions:	Test result: Test result is defined as the HIV testing result received by returning PrEP users. A person on PrEP should be receiving an HIV test according to national guidelines or at least once a quarter. In the unlikely event that an HIV test is not administered, or the result is not known, this test result should be counted as "Test result: Other." There should be limited use of "Other" and every attempt made to report accurate test results for the visit reported under PrEP_CT in the given quarter.		
	Pregnancy/breastfeeding status: Should be confirmed at each visit.		
	PrEP Type : Refers to the number of individuals re-initiating or returning for a PrEP follow-up visit for any PrEP type during the reporting period. PrEP types include any indication or regimen for oral PrEP, long-acting injectable products, or other new products as they are approved for use. An individual should be counted under 'Injectable' for PrEP Type when they have received any long-acting PrEP injection at a follow-up or re-initiation visit, including the initial first or second injection for individuals new to a long-acting injectable PrEP regimen.		
	PrEP Distribution: The reporting level for this indicator is at the facility level. This disaggregate tracks if PrEP is delivered at a traditional fixed facility, or in a community or other non-traditional setting (still associated with a facility) such as through differentiated service delivery modalities. If PrEP is being provided at community-based locations, these locations should be connected to or have a relationship to a clinical facility. The community locations providing PrEP programming should count the number of individuals currently on PrEP being served through the community service delivery point, and then those data should be reported through the facility connected to that community location.		
PEPFAR-support	Standard definition of DSD and TA used.		
definition:	Provision of key staff or commodities for PrEP services includes: ongoing procurement of critical		
	Provision of key staff or commodities for PrEP services includes: ongoing procurement ofcritical commodities (excluding HTS commodities) such as "tenofovir-containing PrEP" which could be TDF/FTC or TDF/3TC, as well as other PrEP products as they come online, or funding for salaries of personnel providing any of the prevention package components (i.e., clinicians, outreach workers, program managers). Staff responsible for the completeness and quality of routine patient records (paper or electronic) can be counted here; however, staff who exclusively fulfill MOH and donor reporting requirements cannot be counted.		
	supervision; training; organization training curricula, PrEP guidance up to ensure quality of care; regu quality assessments; or supply ch		
Guiding narrative questions:	 What support does PEPFAR provide at this site in terms of staffing, commodities, and laboratory services? Roughly what is the client drop off after the PrEP initiation visit? After one-month? Roughly what proportion of users return to PrEP services after previously discontinuing? How are you tracking and/or finding individuals who have discontinued PrEP? What reasons are individuals citing for discontinuing their use of PrEP? 		

PrEP NEW			
Description:	Number of individuals who were newly enrolled on pre-exposure prophylaxis (PrEP) to prevent HIV infection in the reporting period		
Numerator:	Number of individuals who were newly enrolled on pre-exposure prophylaxis (PrEP) to prevent HIV infection in the reporting period	The numerator is generated by counting the number of people newly enrolled on PrEP (including WHO specified regimens "tenofovircontaining PrEP" during the reporting period, in accordance with the demonstration project guidance or the nationally approved protocol (or WHO/UNAIDS standards).	
Denominator:	N/A		
Indicator changes (MER v2.6.1 to v2.7):	 Updated guiding narrative questions. Added reporting disaggregates including pregnancy/breastfeeding status, PrEP distribution, and PrEP type. 		
Reporting level:	Facility		
Reporting frequency:	Quarterly		
How to use:	The indicator measures the ongoing growth of PrEP initiations. This measure is critical to assess progress in the program's response to the epidemic in specific geographic areas, and the uptake of PrEP among persons at higher risk of HIV infection. This indicator permits monitoring trends in PrEP use and now includes different PrEP product options. The indicator does not attempt to measure the cost, quality, or effectiveness of PrEP provided. These elements will each vary within and between countries and are liable to change over time. PrEP has been shown to reduce incident infections among several populations including serodifferent couples, MSM, FSW, PWID, people in enclosed settings, and transgender people (TG). The WHO recommends that oral PrEP as well as other long-acting injectable products should be offered as an additional prevention choice for people at higher risk.		
How to collect:	The numerator can be generated by counting the number of people who are newly enrolled on PrEP in the reporting period, in accordance with national guidelines (or WHO/UNAIDS standards). NEW is a state defined by an individual's starting PrEP for the first time (outside of any clinical trial participation). It is expected that the characteristics of new users are recorded at the time they newly initiate into a program. Individuals are "new" on PrEP only if they are naive to antiretroviral therapy for prevention of HIV infection in a program implementation setting and have not received oral or topical PrEP previously in any program at any other time. An individual should NOT be counted as NEW if they have previously taken any type of PrEP, even if they are changing to a new PrEP type (e.g., from oral to injectable PrEP). If an individual is PrEP-naïve and is starting a long-acting injectable PrEP method, they should be counted under PrEP_NEW after they have received the first initiation injection dose. Any process to determine PrEP suitability should include questions about a person's exposure to or risk of gender-based violence and intimate partner violence, with appropriate interventions or referrals provided as needed. Key Populations (KPs): Reporting of the key population disaggregation should be consistent with what is described under the KP_PREV "How to review for data quality" section on mutual exclusivity of an individual who falls under multiple KP categories (e.g., FSW who injects drugs). In such instances, the individual should only be reported in ONE KP disaggregation category with which this person is most identified. See Appendix A to support the identification of key populations at service delivery.		

The first priority of data collection and reporting of PrEP among key populations must be to do no harm. These data must be managed confidentially to ensure the identities of individuals are protected and to prevent further stigma and discrimination of key populations. NOTE: In accordance to PrEP guidance, not all PrEP beneficiaries are expected to fall within the KP disaggregates; therefore, the total disaggregations for KP does not have to sum to the numerator total. Both KP-specific and clinical partners should complete these KP disaggregations, but only if safe to maintain these files and to report. How to review for Numerator ≥ subtotal of the age/sex disaggregation: The total number people newly enrolled on PrEP data quality: (numerator) should be greater or equal to the subtotal of the age/sex disaggregate group. How to calculate Sum results across quarters. annual total: **Numerator Disaggregations:** Disaggregations: **Disaggregate Groups** Disaggregates Age/Sex 15-19 F/M, 20-24 F/M, 25-29 F/M, 30-34 F/M, 35-39 F/M, [Required] 40-44 F/M, 45-49 F/M, 50+ F/M, Unknown Age F/M **Key Population Type:** People who inject drugs (PWID) [Required] Men who have sex with men (MSM) Transgender people (TG) Female sex workers (FSW) People in prison and other closed settings Pregnancy/breastfeeding status • Pregnant [Optional] Breastfeeding PrEP Distribution [Optional] • Facility • Community (associated with a facility) PrEP Type [Required] Oral Injectable Other **Denominator Disaggregations: Disaggregate Groups Disaggregates** N/A N/A Age Description: Age is defined as the age at the time of initiation of PrEP. For example, if a woman Disaggregate 19 years of age begins PrEP and then shortly after turns 20 years of age, she will still be counted under descriptions & NEW in the 15-19 F age/sex category. definitions: Pregnancy/Breastfeeding Status: Should be confirmed at initiation. **PrEP Type:** Refers to the number of individuals starting PrEP for the first time (outside of any clinical trial participation) who newly initiated one of the PrEP types during the reporting period. PrEP types include any indication or regimen for oral PrEP, long-acting injectable products, or other new products as they are approved for use. An individual should be counted under 'Injectable' for PrEP Type after they have received the first initiation injection dose for PrEP_NEW only if they have never been on any other PrEP regimen prior to initiating injectable PrEP. **PrEP Distribution:** The reporting level for this indicator is at the facility level. This disaggregate tracks if PrEP is delivered at a traditional fixed facility, or in a community or other non-traditional setting (still associated with a facility) such as through differentiated service delivery modalities. If PrEP is being provided at community-based locations, these locations should be connected to or have a relationship to a clinical facility. The community locations providing PrEP programming should count the number

of individuals newly on PrEP being served through the community service delivery point, and then those data should be reported through the facility connected to those community locations.

PEPFAR-support definition:

Standard definition of DSD and TA used.

<u>Provision of key staff or commodities for PrEP services includes</u>: ongoing procurement of critical commodities such as "tenofovir-containing PrEP" which could be, TDF/FTC or TDF/3TC, other long-acting PrEP options, or funding for salaries of personnel providing any of the prevention package components (i.e., clinicians, outreach workers, program managers). Staff responsible for the completeness and quality of routine patient records (paper or electronic) can be counted here; however, staff who exclusively fulfill MOH and donor reporting requirements cannot be counted.

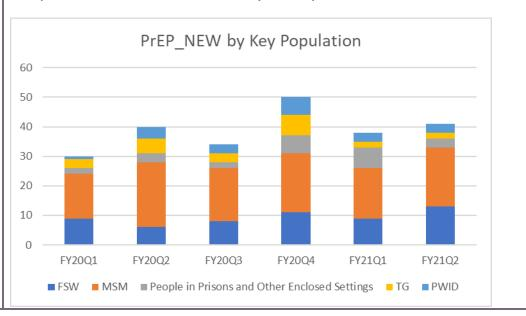
Ongoing support for HIV prevention among PrEP services includes: mentoring and supportive supervision; training; organizational strengthening; QA/QI; program design like development of training curricula, PrEP guidance development, or standard operating procedures (SOPs) and follow-up to ensure quality of care; regular assistance with monitoring and evaluation functions and data quality assessments; or supply chain management.

Guiding narrative questions:

- 1. What strategies are used to ensure PrEP is offered as part of a comprehensive HIV prevention package?
- 2. Roughly what proportion of those offered PrEP at the site agrees to start PrEP?
- 3. Roughly how many of those offered PrEP and those starting PrEP have pregnant or breastfeeding status?

Data visualization & use examples:

Example Visual of PrEP Initiation over time by KP Group



Description:	Proportion of ART patients who started on a standard course of TB Preventive Treatment (TPT) in the previous reporting period who completed therapy				
Numerator:	Among those who started a course of TPT in the previous reporting period, the number that completed a full course of therapy (for continuous IPT programs, this includes the patients who have completed the first 6 months of isoniazid preventive therapy (IPT), or any other standard course of TPT such as 3 months of weekly isoniazid and rifapentine, or 3-HP)	The numerator is generated by counting the number of PLHIV on ART from the previous reporting period who were documented as having received at least 6 months of IPT or having completed any other standard course of TPT (such as 3-HP).			
Denominator:	Number of ART patients who were initiated on any course of TPT during the previous reporting period The denominator is generated by cour total number of patients on ART who is started on any course of TPT during the reporting period prior to the one bein				
Indicator changes (MER v2.6.1 to v2.7):	None				
Reporting level:	Facility				
Reporting frequency:	Semi-Annually				
	preventing progression to active TB disease among persons living with HIV (PLHIV). As part of a cascade from TX_CURR to TB screening (captured in TX_TB), this indicator will inform programs on the pace of scale-up, and the proportion will allow for monitoring of cohorts through completion of therapy. Disaggregates on the timing of ART and age/sex breakdowns will allow programs to monitor those who are newly starting ART, an important focal population in all countries and in particular in countries that have already provided TPT for many of their PLHIV in care.				
The denominator can be generated by counting the total number of patients who initiated a regimen of TPT in the semi-annual reporting period that is <u>prior to</u> the one being reported o example, if reporting is for Q1 and Q2 of a fiscal year (e.g., October 2019 to March 2020), the denominator would include those that were started on TPT in Q3 and Q4 of the previous fisc (e.g., April to September 2019). If a TPT register is being used, then this would require simply out the dates that define the previous reporting period and counting all those who started T Importantly, programs should ensure that patients on continuous isoniazid therapy are concorded only once, when they initiate therapy (denominator) and after they complete the first 6 m (numerator); care should be taken to ensure they are not included in future calculations. If a patient is initiated on TPT and dies before TPT completion, this patient should be recorded denominator, but not in the numerator. If a patient initiates TPT at one site, completes at an and is a documented transfer, that patient should be recorded in the denominator at the site they initiated TPT, and they should be recorded as completed TPT (numerator) at the new site they initiated TPT, and they should be recorded as completed TPT (numerator) at the new site being used, this would require framing out the dates that define the previous reporting period this would require framing out the dates that define the previous reporting period identifying those that initiated TPT during the reporting period (the denominator) and then documenting the number of those patients who completed the course of TPT that they start that reporting period. This should include the patients who completed a shorter alternative of the patients.		that is prior to the one being reported on. For ar (e.g., October 2019 to March 2020), then the don TPT in Q3 and Q4 of the previous fiscal year eing used, then this would require simply framing riod and counting all those who started TPT. Son continuous isoniazid therapy are counted or) and after they complete the first 6 months are not included in future calculations. Completion, this patient should be recorded in the initiates TPT at one site, completes at another, we recorded in the denominator at the site where completed TPT (numerator) at the new site. Subset of patients from the denominator who denother standard course of TPT. If a TPT register another they have the define the previous reporting period, thing period (the denominator) and then impleted the course of TPT that they started during			

such as 3-HP, as well as those who are on prolonged or continuous IPT who have completed their first 6 months of therapy.

Note: If a patient was started on IPT in the previous reporting period (e.g., Q3 or Q4 FY2019), she/he/they would have completed during the current reporting period (e.g., Q1 or Q2 FY2020)

For IPT:

All patients who started any form of IPT, including prolonged or continuous IPT, at any time in the previous 6-month reporting period (i.e., at any time in the 6 months before the start of the period being reported) should be included in the denominator. Among the denominator, those that completed at least 6 months of isoniazid therapy would have done so in the period currently being reported (the numerator). The few patients who started and completed IPT in the previous reporting should be included and counted in the numerator and the denominator.

For 3-HP:

- Patients who are taking 3-HP may have initiated and completed therapy in the previous reporting period, or they may have initiated TPT in the previous reporting period and completed TPT in the period currently being reported.
- Any patient who started 3-HP at any point in the previous reporting period would be included in the denominator.
- Any patient from that denominator who completed the course would be included in the numerator; this would include those who completed 3-HP in the first 3 months of the period being reported on.

For alternative regimens:

Patients who are taking other regimens (such as 1-HP) may also have initiated and completed therapy in the previous reporting period or they may have initiated TPT in the previous reporting period and completed TPT in the period currently being reported. Include and count patients under both scenarios (start and completion in the same reporting period AND start in the previous reporting period but completion in the one currently being reported).

These data elements can be collected from the ART register or from separate TPT registers. In some countries, TB presumptive registers might contain this information as well, but the information will need to be cross referenced for ART status.

How to review for data quality:

Data Element ≥ subtotal of each of the disaggregations.

How to calculate annual total:

The TB PREV denominator and numerator should be analyzed independently of other data and the results reported in Q2 and Q4 should be summed to calculate the total number of ART patients who initiated and completed a course of TPT.

When analyzing this data in conjunction with data on TB screening for ART patients (TX_TB), it is important to align the correct reporting periods. For example, TB PREV captures those who were initiated on TPT during the **previous** reporting period, so it should be compared to TB screening (TX_TB Denominator) and TX_CURR data from the **previous** reporting period.

Disaggregations:

Numerator Disaggregations: Disaggregate Groups Disaggregates Age/Sex by ART Start: • Newly enrolled on ART: <15 F/M, 15+ F/M, Unknown Age [Required] F/M Previously enrolled on ART: <15 F/M, 15+ F/M, Unknown Age F/M **Denominator Disaggregations:**

Disaggregate Groups Disaggregates

	Age/Sex by ART Start: [Required]	Newly enrolled on ART: <15 F/M, 15+ F/M, Unknown Age F/M			
		Previously enrolled on ART: <15 F/M, 15+ F/M, Unknown Age F/M			
Disaggregate descriptions & definitions:	 Age/Sex by ART Start Descriptions: Newly enrolled on ART: These individuals initiated TPT within 6 months of being enrolled on ART; data to be submitted by the following disaggregates: <15 F/M, 15+ F/M Unknown Age F/M Previously enrolled on ART: These individuals initiated TPT at least 6 months (or longer) after being enrolled on ART; data to be submitted by the following disaggregates: <15 F/M, 15+ F/M, Unknown Age F/M 				
PEPFAR-support definition:	Standard definition of DSD and TA-SDI used. Provision of key staff or commodities for routine HIV-related services includes: ongoing provision of critical re-occurring costs or commodities (such as ARVs, TB preventive therapy and diagnostic/screening tests) or funding of salaries or provision of Health Care Workers for HIV clinic services. Staff responsible for maintaining patient records in both HIV and TB clinics are included in this category; however, staff responsible for fulfilling reporting and routine M&E requirements are not				
	providers, clinical mentoring and of facilities, support of HIV servic support, ARV and TPT consumption	eiving routine HIV-related services includes: training of HIV service supportive supervision of staff at HIV sites, infrastructure/renovation e data collection, reporting, data quality, QI/QA of HIV services on forecasting and supply management, support of lab clinical.			
Guiding narrative questions:	 What proportion of patients who completed TPT received IPT, 3-HP, or an alternative TPT regimen (e.g., 1-HP)? Roughly what proportion of patients who received TPT were treated with the 6-month isoniazid regimen? Broadly describe the main reasons why TPT was not completed (e.g., adverse events, interruption in treatment, patients refused to continue, etc.). Roughly what proportion of all PLHIV on treatment have already completed TB preventive therapy prior to this reporting period (and were not eligible for TPT and not include in this indicator)? If TB preventive therapy was not provided to all PLHIV in care, what are the main reasons for limited scale-up? 				
Data visualization &		creen Negative for TB and TPT Completion			
use examples:	2,500,000 2,000,000 1,500,000 1,000,000 TX_CURR FY19 Q4 TX_TB 2,204,371 #ART patients	Patients, Screen Negative for TB and TPT Completion MART pts. Screened for MIT Completion FY20 Q2 99% 85%			
	# ARI patients	# ART patients # ART pts. screened # Initiated during # completed TPT reened for TB negative period			

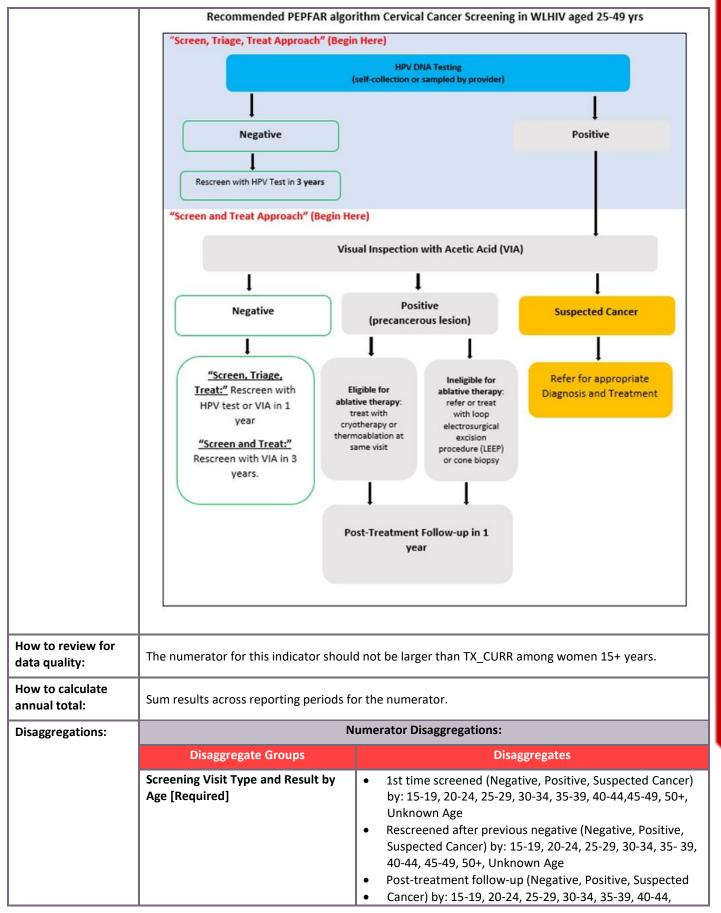
VMMC_CIR	RC		
Description:	Number of males circumcised as part of the voluntary medical male circumcision (VMMC) for HIV prevention program within the reporting period		
Numerator:	Number of males circumcised		The numerator can be generated by counting the number of males circumcised.
Denominator:	N/A		
Indicator changes (MER v2.6.1 to v2.7):	Updated guiding narrative quest	ions.	
Reporting level:	Facility		
Reporting frequency:	Quarterly		
How to use:	This indicator tracks the number of male circumcisions conducted during the reporting period and assists in potentially determining coverage of circumcision in the population over time. The total number of males circumcised indicates a change in the supply of and/or demand for VMMC services. Additionally, disaggregations are required and are used to evaluate whether prioritized services have been successful at reaching the intended population (by age, HIV status, and circumcision technique), targets have been achieved, and whether modeling inputs should be adjusted. An additional level of disaggregation below the circumcision technique level is required for follow-up status, since post-operative clinical assessments are part of good clinical care and low follow-up rates may indicate a problem in program quality.		
How to collect:	The numerator can be generated by counting the number of males circumcised as part of the VMMC for HIV prevention program. This information can generally be found in VMMC Register, or client medical records maintained by each program/site/service provider.		
How to review for data quality:	Disaggregations for HIV status and outcome and circumcision technique should be equal to (but not exceed) the numerator. The circumcision technique by follow-up status disaggregate should be less or equal to the circumcision technique disaggregate.		
How to calculate annual total:	Sum results across quarters.		
Disaggregations:	Numerator Disaggregations:		
	Disaggregate Groups		Disaggregates
	Age [Required]		months-1 year, 1-4, 5-9, 10-14, 15-19, 20-24, 1, 35-39, 40-44, 45-49, 50+, Unknown Age
	HIV Status and Outcome by Age [Required]	VMMC site)	HIV-positive clients (tested HIV-positive at by: <1 1-4, 5-9, 10-14, 15-19, 20-24, 25-29, 30-0-44, 45-49, 50+, Unknown Age
	<u>Underlined portions auto-populate</u> <u>into the VMMC HTS_TST modality.</u>	VMMC site) 34, 35-39, 4 Number of otested for H by: <1 1-4, 5	HIV-negative clients (tested HIV negative at by: <1 1-4, 5-9, 10-14, 15-19, 20-24, 25-29, 30-0-44, 45-49, 50+, Unknown Age clients with indeterminate HIV status or not IV at site (regardless of previous documentation) i-9, 10-14, 15-19, 20-24, 25-29, 30-34, 35-39, 40-0+, Unknown Age
	Circumcision Technique [Required]	Surgical VMDevice-base	
	Circumcision Technique/Follow-up Status (Sub-disaggregation of the	Surgical VM	MC: Followed-up within 14 days of surgery MC: Did not follow-up within 14 days of surgery ollow-up within the reporting period

	VMMC circumcision technique disaggregation) [Required]	 Device-based VMMC: Followed-up within 14 days of device placement Device-based VMMC: Did not follow-up within 14 days of device placement or did not follow-up within the reporting period 				
	Denominator Disaggregations:					
	Disaggregate Groups Disaggregates					
	N/A	N/A				
Disaggregate descriptions & definitions:	N/A					
PEPFAR-support definition:	Standard definition of DSD and TA-SDI used. Provision of key staff or commodities for VMMC includes: medical instruments, supplies, or medicines needed for the VMMC procedure, or funding for salaries for HCW who deliver VMMC services. Ongoing support for VMMC service delivery improvement includes: training of VMMC service providers; clinical mentoring and supportive supervision of HCW at VMMC sites; infrastructure/facility renovation; support of VMMC service-related data collection, reporting, data quality assessments (DQA); CQI/EQA of VMMC services at point of service delivery; or commodities consumption forecasting and supply chain management support.					
Guiding narrative questions: Data visualization &	 Briefly describe any safety improvement activities that were implemented during the reporting quarter (e.g., responses to adverse events, provider trainings, updated safety guidelines, etc.) Were there any new demand creation activities that were implemented this quarter? If yes, how are you monitoring the activity to determine if successful? Briefly describe your approach to HIV testing and any challenges encountered during the reporting quarter around HIV testing (e.g., commodities, uptake, etc.) What barriers are there to further scaling up VMMC services? VMMC Trends by Priority Age Band					
use examples:	Quarterly VMMC Results by Priority Age Group					
	600k 580k	604k 596k				
	555k 500k	539k 455k				
	400k					
	200k					
	100k					
	2022 Q1 2022 Q2	2022 Q3 2022 Q4 2023 Q1 2023 Q2 <15 15-29 30+				

TESTING INDICATORS



CXCA_SCRI	(including CXCA_SCRN_POS)			
Description:	Number of women living with HIV on ART screened for cervical cancer			
Numerator:	Number of women living with HIV on ART screened for cervical cancer	The numerator captures the number of individual women living with HIV on ART who received a screening test for cervical cancer.		
Denominator:	N/A			
Indicator changes (MER v2.6.1 to v2.7):	 Added clarifying language on screen-triage-treat cervical cancer screening. Updated guiding narrative questions. 	t strategy and visual on PEPFAR algorithm for		
Reporting level:	Facility			
Reporting frequency:	Semi-Annually			
How to use:	This indicator is vital for understanding and estimating the demand for screening services and forecasting and planning for the resources required to meet that demand and the resulting treatment needs. Disaggregation enhances sensitivity of this indicator in order to help identify the need for further outreach, as well as trigger further situational investigation at lower levels of the health system. CXCA_SCRN and CXCA_TX should be analyzed together at the district or sub-regional level that includes sites where both screening and treatment would occur, to monitor the percentage of women living with HIV who receive treatment while accounting for patient referrals between facilities. For VIA, the benchmark of 5%-25% screen-positivity for women (aged 30-60) screened for the first time should be used when monitoring performance. (WHO, 2013; ACCP, 2004)			
The primary data sources for this indicator are registers or logbooks in use at the point of cerv cancer screening service delivery at PEPFAR-supported ART sites. Client and facility level data collection tools should include the data elements required for disaggregation. Data for the numerator should be generated by counting the total number of women living w on ART who received a cervical cancer screening test. For the purposes of this indicator, "screened" is defined as receiving the tests necessary to de the need for treatment of precancerous lesions – or referral for suspected invasive cervical can end for programs using a VIA based screen-and-treat strategy, the number of women receiving result should be counted here. For programs using a screen-triage-treat strategy (e.g., HPV test with VIA triage, with treat only if the woman is VIA-positive), the following should be counted: The number of women who received a negative result on the initial screening test (e.g. test). The number of women who received BOTH a positive result on the initial screening test (e.g. test). Only completed screenings should be counted under this indicator – screening tests that were completed due to cervicitis or who had a positive HPV screen with no follow up VIA should no counted and should be reported in the narratives. Screening visits where cancer is suspected initial speculum examination, prior to the application of acetic acid, should be counted as "cor screenings." This is because the defined purpose of the screening was fulfilled (i.e., to identify		ed ART sites. Client and facility level data quired for disaggregation. Inting the total number of women living with HIV to the control of the total number of women living with HIV to the control of the total number of women living with HIV to the control of the total number of women receiving a VIA of the control of the total of the total number of women receiving a VIA of the counted: In the control of the initial screening test (e.g., HPV to the positive result on the initial screening test (e.g., the control of the triangle test (e.g., vIA). In this indicator – screening tests that were not the triangle test (e.g., vIA). In this indicator – screening tests that were not the control of the triangle test (e.g., vIA). In this indicator – screening tests that were not the control of the triangle test (e.g., vIA). In this indicator – screening tests that were not the control of the triangle test (e.g., vIA). In this indicator – screening tests that were not the control of the triangle test (e.g., vIA). In this indicator – screening tests that were not the control of the triangle test (e.g., vIA). In this indicator – screening tests that were not the control of the triangle test (e.g., vIA).		



	45-49, 50+, Unknown Age
Denominator Disaggregations:	
Disaggregate Groups	Disaggregates
N/A	N/A

Disaggregate descriptions & definitions:

Result:

Negative

 Indicates that neither a lesion, nor any indication of invasive cervical cancer were visualized during the VIA test, including a negative VIA after a positive HPV test. Although not captured in MER reporting, custom indicators may be used to track screening outcomes by testing modality.

• Positive (CXCA SCRN POS)

- Indicates the presence of a positive result on the initial screening test (e.g., HPV test) AND
 the visualized presence of an aceto-white lesion on the cervix following the application of
 acetic acid with the "screen-triage-treat" approach, OR the presence of an aceto-white
 lesion on the cervix with VIA with the "screen and treat" approach.
- o In practice, women with a positive result are further differentiated into 'eligible for cryotherapy' and 'ineligible for cryotherapy', based on the size and location of the lesion.
- Women with fulminating masses or other indication of suspected cervical cancer are not counted under this disaggregate.

Suspected Cancer

 Indicates the visualized presence of a fulminating mass, or other clinical indicatorsuspicious for invasive cervical cancer.

In practice, women with a VIA screening (or triage) test result of "positive" or "suspected cancer" are both considered **screen-positive** (or triage-positive); however, for the purposes of monitoring, screen-positive results are separated into precancerous lesions ("positive" disaggregate) and suspected cancer ("suspected cancer" disaggregate) because the care pathways for each are different. Precancerous lesions may be treated immediately with outpatient procedures, whereas suspected cancer requires further evaluation (colposcopy, biopsy, diagnosis) before treatment options can be considered. Clinical definitions can be found in WHO guideline for screening and treatment of cervical pre-cancer lesions for cervical cancer prevention, second edition. Geneva: World Health Organization; 2021.

Screening Visit Type

- 1st Time screening
 - This disaggregate allows the monitoring of screening service provision (and positivity rate) in the screening-naïve population living with HIV – only women being screened for the first time in their lifetime should be counted under this disaggregate.
- Rescreening after previous negative result
 - This disaggregate allows the monitoring of screening service provision (and positivity rate) in the population of women living with HIV who have received at least one cervical cancer screening test in their lifetime, and who received a negative result on their mostrecent screening test.
 - WHO recommends that women living with HIV or women of unknown HIV status who
 receive a negative cervical cancer screening test result be rescreened every 3-5 years.
 - As a program matures, countries should consider adding an additional performance indicator which measures whether women that should return for routine rescreening in a given time period are returning in that time period (e.g., number of rescreened women in a given time period, over the number of women who were expected to be rescreened in the same time period).
- Post-treatment follow-up
 - This disaggregate allows the monitoring of screening service provision (and positivity rate) in the population of women living with HIV who have received precancerous lesion treatment

- due to a positive screening result on their last screening test.
- Some national guidelines require post-treatment follow-up at intervals that differ from the PEPFAR screening algorithm – programs should use additional indicators to monitor the additional follow-up time points, and this should be noted in the narrative.

PEPFAR-support definition:

Standard definition of DSD and TA-SDI used.

For cervical cancer screening services, direct service delivery includes: ongoing procurement of critical screening related commodities or requisite materials such as specula, acetic acid, bright white light source (bulbs/lamp, or torch/batteries), or other consumables (cotton swabs, exam gloves, gauze, etc.), or funding for salaries of screening service providers including program managers, supervisors, and/or coordinators. Staff who are responsible for the completeness and quality of routine patient records (paper or electronic) can be counted here; however, staff who exclusively fulfill MOH and donor reporting requirements cannot be counted.

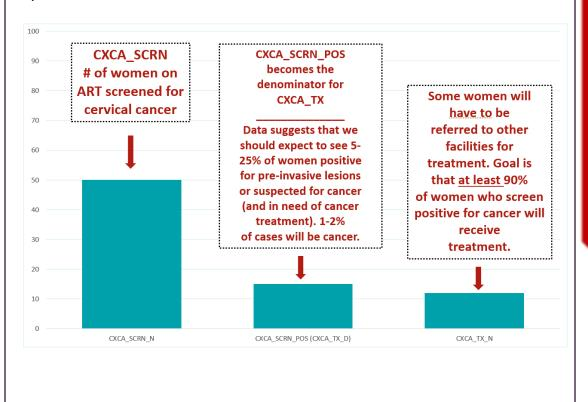
<u>For cervical cancer screening services, ongoing support for service delivery improvement includes</u>: clinical mentoring/supportive supervision, VIA training, guidance development, infrastructure/renovation of facilities, site level QI/QA, routine support of M&E and reporting, or commodities consumption forecasting and supply management.

Guiding narrative questions:

- 1. Are there any barriers you face encouraging women living with HIV on ART to get screened for cervical cancer and, if so, what would be helpful to overcome these barriers?
- 2. Please provide the context for how real-time (or near real-time) imaging technologies are in use at your sites. For instance, do you have the option to send images to a central location for review? If so, do they provide feedback while the client is still at your site or does the delay in processing necessitate a return visit for the client?
- 3. Please report any quality improvement activities that are ongoing for VIA, particularly when the positivity rates are below 5% or above 25%.
- 4. Please report whether your facility uses a screen and treat approach or a screen, triage, and treat approach; clinician or self-collection of HPV tests, including the number of HPV tests performed; and any challenges you are experiencing with the implementation and scale up of HPV testing.

Data visualization & use examples:

HIV/Cervical Cancer Cascade:





Description:	Number of individuals who were identified and tested using index testing services and received their results			
Numerator:	Number of individuals who were identified and tested using index testing services and received their results	This indicator aims to monitor the scale and fidelity of implementation of HIV index testing-related services There is no official denominator. However, this indicator represents a cascade and the collected disaggregations serve as both numerators and denominators when analyzing the index testing cascade.		
Denominator:	N/A			
Indicator changes (MER v2.6.1 to v2.7):	 Added minor clarifications throughout the reference sheet. Updated links to PEPFAR's guidance for implementing safe and ethical index testing services, located within PEPFAR Virtual Academy. Updated guiding narrative questions. 			
Reporting level:	Facility & Community			
Reporting frequency:	Quarterly			
How to use:	Quarterly			
		ould be offered HIV testing services. In this way, al, whereby we are trying to follow transmission of omes a subsequent index client from whom to elicit is reported at facility and community levels. Ough an index client, such as neighbors or family randparents, etc.) not born to the index client,		

modality that best reflects the service delivery point where testing occurred. For example, if HIV testing were conducted in a mobile clinic, unexposed contacts would be reported under the 'Mobile' modality of HTS_TST.

All index testing services must meet WHO's 5C minimum standards, including consent, counseling, confidentiality, correct test results, and connection to person-centered HIV prevention and treatment services. Additionally, all index clients should be screened for Intimate Partner Violence (IPV) per WHO guidelines. An index client should never feel as if she/he/they are required to provide contacts in order to receive any services.

Overall, all index testing services being offered at all PEPFAR-supported sites should adhere to PEPFAR's guidance for implementing safe and ethical index testing services.

Note: The reporting of HTS_INDEX data by an implementing partner should <u>not</u> be used to infer whether a partner has conducted index testing in a manner compliant with PEPFAR's guidance for implementing safe and ethical index testing services. Additional monitoring, such as through SIMS, adverse events monitoring, and remediationefforts, is essential to ensure compliance with the index testing guidance.

HTS_INDEX is separated into several steps (1-4 below) that are aligned with core components of index testing implementation. These steps are part of a cascade of implementation that begins with an offer of index testing services to the index client andends in provision of an HIV test (and results) to the contacts named by the index client. This final step 4 (and the age sex disaggregates) will **auto-populate** into the 'Index' modality in HTS_TST for either facility or community.

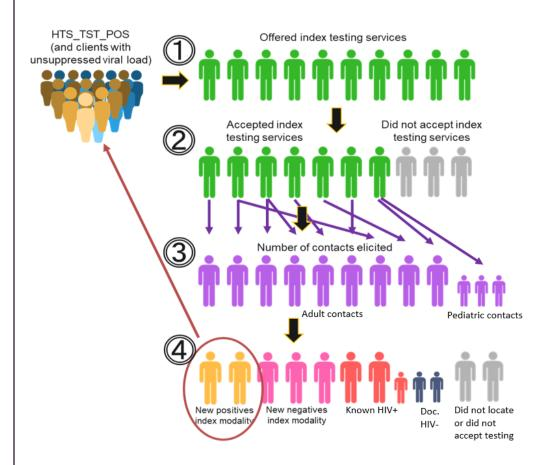
The steps are:

- How many index clients were offered index testing services? This is the number of index clients
 who were offered (e.g., counseled on) index testing services (regardless of whether those services
 were accepted by the index client) in compliance with PEPFAR's guidance for implementing safe
 and ethical index testing services. PEPFAR continues to emphasize universal offer of index testing
 services that are consistently provided in a safe and ethical manner.
- 2. **How many index clients accepted index testing services?** This is the number of index clients who accepted (e.g., agreed to through informed consent) provision of index testing services by a provider (acceptance of counseling on index testing, or acceptance of elicitation of current or past sexual partners/partner notification, etc.). PEPFAR's guidance is centered on universal offer of safe and ethical index testing services (Step 1) and there is no expected minimum threshold of acceptance rates (Step 2).
- 3. How many contacts did the index client provide? This is the number of contact names provided by the index client as a result of accepting index testing services, and additional contact information may be provided at a follow-up appointment if not immediately available. The index client provides the age (<15 years or ≥15 years) and sex (male or female) of the contact(s). Since the index client 'self-reports' these data, the contact's recorded age and/or sex does not need to be corrected in Step 3 if differing age/sex information is collected in Step 4. As mentioned above, contacts are only sexual partners, biological children/parents, and anyone with whom a needle was shared. PEPFAR's guidance is centered on universal offer of safe and ethical index testing services (Step 1) and there is no expected minimum threshold of number of contacts provided (Step 3).</p>
- 4. How many contacts were tested for HIV and received their results? Of those tested and received their results, how many tested positive and negative? This is the number of contacts who were tested for HIV and received a seropositive or seronegative result. The positive and negative disaggregations do not include the contact's self-reported status; only the actual provision of an HIV diagnostic test (which, by definition, excludes HIV self-tests) to the contact. However, please note that previous diagnoses (i.e., known positives) should also be recorded as "known positive" in Step 4. Individuals who are known to be living with HIV should not be retested.

Biological children (<19 years of age) of any index client and biological siblings of pediatric and adolescent index clients should be offered HTS. Children with any known or suspected HIV exposure

should be retested, including but not limited to: breastfeeding from a mother living with HIV, known or suspected sexual activity, contact or abuse, needle stick exposure (unsafe injection practices) or through a blood transfusion. If a child is reported to have received a negative test in the past but the documentation is missing or unavailable, the child should be retested rather than waiting to retrieve the documentation.

Biological children or biological siblings who are <15 years of age and who have a documented negative test can be reported as "documented negative with no other HIV exposure risk" (documented negative). HIV-exposed children reported in this category should have received a final negative HIV test at 18 months of age or 3 months after breastfeeding ended, whichever occurred later. Children who have a documented negative HIV test after the time period for early infant diagnosis (EID) services may also be counted. The documented negative disaggregate applies only to index contacts in the pediatric age bands (<15 years of age). All index contacts ≥15 years of age who are not known positive should receive an HIV test, regardless of whether she/he/they are a child of an index case or other type of contact.



Reporting and use of this indicator should not preclude any other data collection or indicators that may be used to monitor implementation, effects, and outcomes related to HIV index testing services. That is, other data may need to be collected and used by the program to ensure efficient and effective implementation of index testing services either at the facility or community level. For example, to have a more accurate denominator for contacts tested, programs may also collect information about the number of contacts reached among the contacts elicited. Furthermore, of those contacts reached, how many agreed to test for HIV? Programs may also wish to disaggregate the numbers of contacts reached and tested by the 4 different approaches to index testing (e.g., client, dual, contract, and provider) to see which approaches are most effective. Programs could also track the number of newly diagnosed partners and children linked to HIV treatment.

How to collect:

The suggested data source is a designated HIV Index Testing Services register or logbook. This will allow easier collection of the data for each step in the index testing cascade shown above (see Steps 1-4 above). Alternatively, existing HTS registers, logbooks, and reporting forms already in use to capture HTS can be revised to include the steps mentioned above and the updated disaggregation categories. Examples of data collection forms include clientintake forms, activity report forms, or health registers such as HTS registers, health information systems, and non-governmental organization records.

Other important considerations for reporting on high-fidelity index testing services:

- For a contact to be counted under Step 4, she/he/they must be tested for HIV and receive their result (seropositive or seronegative) or be a known positive. That contact could either self-report a known exposure to someone with HIV as their reason for testing, have an index testing referral letter/card/coupon given to them from their partner/family member living with HIV (client-referral approach), or have been identified during the elicitation process and contacted by a provider. For example, if someone comes to a facility or mobile unit and requests an HIV test and reports a known exposure to someone with HIV as their reason for testing, that person should be counted under HTS_INDEX. Further, that individual's HIV diagnosis must be confirmed using a nationally validated testing algorithm. For example, an HIV-positive rapid HIV test performed at the community- or facility- level must be confirmed with a second and (in some contexts) third test, which may be performed at the same site or at a differentfacility. If the confirmatory test is performed at a different facility, then this may require follow-up by implementing partners to confirm the diagnosis before reporting on Step 4.
- For children <1 year old, only serologic tests used for diagnostic purposes should be reported under HTS_INDEX. Serologic tests for screening infants should be excluded (including tests to look for HIV exposure at age 9 months or another time point). For example, you may use the HTS_INDEX <1 year disaggregate to report negative diagnostic results if a serologic-based test is used to confirm the absence of HIV infection in infants (<1 year old) who have not breastfed for at least 3 months prior to testing. However, since confirmed diagnosis of HIV infection in children <18 months of age requires virologic, and *not* serologic, tests, the general expectation is not to see results in the <1 year "known positive" or "new positive" disaggregate of the HTS_INDEX indicator. HIV virologic testing of HIV-exposed infants should be counted under PMTCT_EID and as appropriate, PMTCT_HEI.
- Programs that utilize the 'dual-referral' approach (i.e., the provider/counselor sits with an index client and their partner(s) to assist with disclosure and/or partner testing) may want to offer retesting to the index client to protect his or her safety. In this case, the index client's test result should NOT be counted again under HTS_INDEX or HTS_TST. Individuals who undergo couples testing (i.e., neither partner knows their status) should be counted under HTS_TST and the appropriate service delivery modality should be indicated (e.g., ANC).
- The partner elicitation process of index testing is a continuous process. Ongoing partner elicitation should strike a balance between offering individuals who are living with HIV the opportunity for assistance in notifying partners and the respect/support of the client in their decision to continue participation in index testing services. Providers/counselors should follow local procedures to determine when PLHIV are asked again about any new partners or previous partners that may not have been disclosed by the index client previously. That is, for Step 3 on 'Contacts Elicited', contacts may not be elicited all in one session with the HTS counselor. Elicitation may even continue into the next reporting quarter. Some of the contacts tested in Step 4, may not have been part of the elicitation process in Step 2 and Step 3. For example, contacts may choose to come forward themselves after a discussion with the index client. Regardless, any contact who is tested for HIV should be counted under Step 4.
- Retesting for verification of HIV-positive status before or at antiretroviral (ART) initiation should
 not be counted under HTS_INDEX. Retesting for verification is primarily conducted as a quality
 assurance activity to avoid misdiagnosis and to ensure those initiated on ART are indeed living
 with HIV. Therefore, retesting for verification should only be conducted for persons who have
 received an HIV diagnosis, but have not yet been initiated on ART.
- Clients who present for testing as the result of receiving a social network testing coupon or

referral, but who identify as being a sexual and/or needle-sharing partner with an individual known to be living with HIV should be counted under HTS_INDEX and not under the HTS_TST SNS modality.

Please refer to HTTS_TST for information on Data Quality and reporting considerations that would also apply here.

Key Populations:

Provision of data (on any of the steps outlined above) specific to key populations (FSW, MSM, transgender people, PWID, and people in prisons and other closed settings) who were tested and received their results should be included but not disaggregated into a separate 'KP' disaggregate. That is, there is no separate Key Population disaggregate requested for HTS_INDEX (unlike HTS_TST). The first priority of data collection and reporting of testing forthe index client and their contacts, particularly key populations, must be to **do no harm.**

These data must be managed confidentially to ensure the identities of individuals are protected and to prevent further stigma and discrimination of key populations. Please refer to the KP_PREV and PP_PREV indicator reference sheets for more information on workingwith KPs.

How to review for data quality:

Data should be reviewed regularly for the purposes of program management, to monitor progress towards achieving targets, and to identify implementation and data quality issues.

In addition, data reported under each step can be compared to the previous step where it makes programmatic sense. Potential scenarios include: **(1)** Generally speaking, the number of contacts who were tested for HIV (Step 4) should not be greater than the number of contacts provided (Step 3). Note: testing of a contact of an index client, who was not part of a formal index testing elicitation strategy, may be counted under Step 4 if that contact discloses that their sexual or needle-sharing partner, biological child (<19 years of age), parent, or sibling, is living with HIV. **(2)** Additionally, it is possible for the number of contacts provided by the index client (Step 3) to be greater than the number of index clients who accepted index testing services (Step 2).

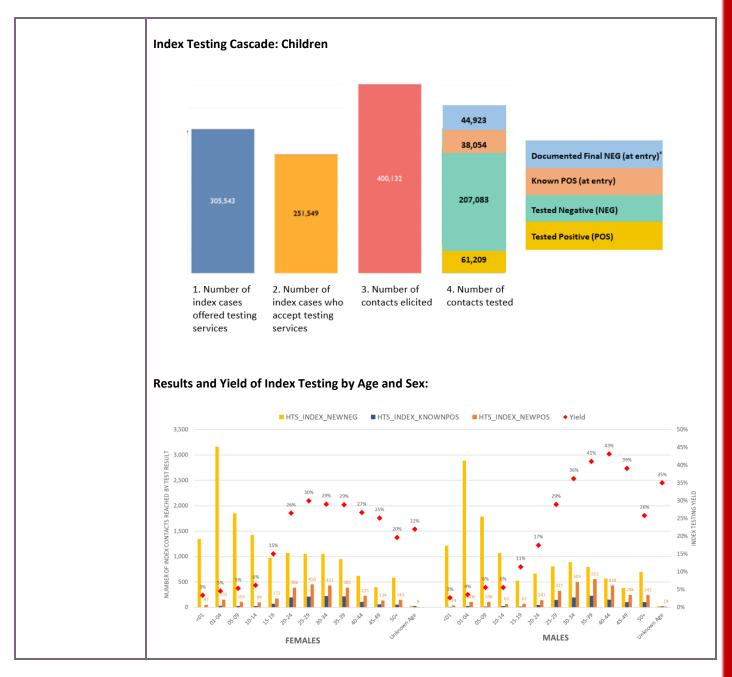
How to calculate annual total:

Sum results across quarters.

Disaggregations:

Numerator Disaggregations: Disaggregate Groups Disaggregates Number of index cases offered • <1 F/M, 1-4 F/M, 5-9 F/M, 10-14 F/M, 15-19 F/M, 20-24 F/M, index testing services by age/sex 25-29 F/M, 30-34 F/M, 35-39 F/M, 40-44 F/M, 45-49 F/M, 50+ [Required] F/M, Unknown Age F/M Number of index cases that <1 F/M, 1-4 F/M, 5-9 F/M, 10-14 F/M, 15-19 F/M, 20-24 F/M, accepted index testing services by 25-29 F/M, 30-34 F/M, 35-39 F/M, 40-44 F/M, 45-49 F/M, 50+ F/M, Unknown Age F/M age/sex [Required] Number of contacts elicited and <15 F/M, 15+ F/M, Unknown Age F/M (Note that because disaggregation is contacts elicited from index cases, finer age/sex [Required] age bands may not be known and are not required) Number of contacts tested by New positives by: <1 F/M, 1-4 F/M, 5-9 F/M, 10-14 F/M, 15-19 test result and age/sex F/M, 20-24 F/M, 25-29 F/M, 30-34 F/M, 35-39 F/M, 40-44 [Required] F/M, 45-49 F/M, 50+ F/M, Unknown Age F/M • New negatives by: <1 F/M, 1-4 F/M, 5-9 F/M, 10-14 F/M, 15-**Underlined portions auto-**19 F/M, 20-24 F/M, 25-29 F/M, 30-34 F/M, 35-39 F/M, 40-44 populate into the INDEX HTS TST F/M, 45-49 F/M, 50+ F/M, Unknown Age F/M modality. • Known positives: <1 F/M, 1-4 F/M, 5-9 F/M, 10-14 F/M, 15-19 F/M, 20-24 F/M, 25-29 F/M, 30-34 F/M, 35-39 F/M, 40-44 F/M, 45-49 F/M, 50+ F/M, Unknown Age F/M • Documented negatives by: 1-4 F/M, 5-9 F/M, 10-14 F/M

	Denominator Disaggregations:								
	Disaggregate Groups Disaggregates								
	N/A N/A								
Disaggregate descriptions & definitions:	Please refer to the stepwise process outlined in the "how to use" and "how to collect" sections for more details.								
PEPFAR-support definition:	Standard definitions of DSD and TA-SDI apply. For HTS services, direct service delivery includes: ongoing procurement of critical HTS related commodities such as rapid HIV test kits or requisite materials (lancets, capillary tubes), samples and materials for proficiency testing, other HIV diagnostic commodities, or funding for salaries of HIV testing service providers including counselors, laboratory technicians, program managers, and/or community health workers. Staff who are responsible for the completeness and quality of routine patient records (paper or electronic) can be counted here; however, staff who exclusively fulfill MOH and donor reporting requirements cannot be counted. For HTS services, ongoing support for service delivery improvement includes: clinical mentoring/supportive supervision, HTS training, HTS guidance development, routine support of HTS								
Guiding narrative questions:	M&E and reporting, or HIV test kits consumption forecasting and supply management. 1. What new barriers or facilitators to universally offering index testing services were experienced during the reporting period?								
Data visualization & use examples:	Index Testing Cascade: Adults 10 9 8 10 10 10 10 10 10 10 10 10 10 10 10 10								

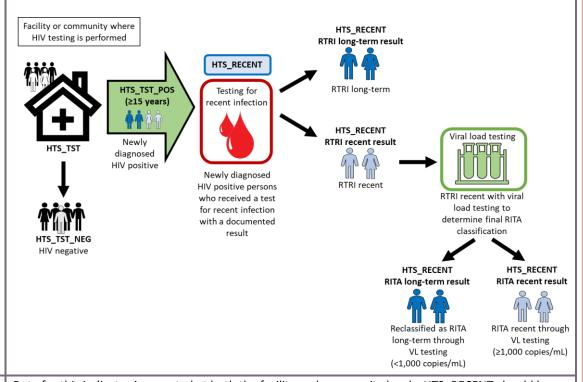


HTS_RECEN	NT .				
Description:	Number of newly diagnosed persons living with HIV who received testing for recent infection with a documented result during the reporting period				
Numerator: Number of newly diagnosed persons living with HIV >15 years of age who received a test for recent infection with a documented result durin the reporting period		HTS_RECENT should be reported alongside HTS_TST at facilities and communities where tests for recent infection have been incorporated as a supplemental surveillance test in addition to the country- approved HIV diagnostic testing algorithm			
Denominator:	N/A	N/A			
Indicator changes (MER v2.6.1 to v2.7):	 Added clarifying language throughout the reference sheet. Added new HTS modality to separate PMTCT Post ANC1 Pregnant/L&D/Breastfeeding modality into two modalities to better account for maternal retesting practices: Post ANC1 Pregnant/L&D Post ANC1 Breastfeeding 				
Reporting level:	Facility & Community				
Reporting frequency:	Quarterly				
How to use:	As countries progress toward global targets, surveillance of newly diagnosed persons will ensure that interventions reach populations at highest risk of acquiring or transmitting HIV infection. One approach is to identify recent HIV infections, defined as those acquired within approximately the last one year. Use of rapid tests for recent HIV-1 infection (RTRI), in conjunction with viral load testing as indicated in the recent infection testing algorithm (RITA), will facilitate the establishment of a surveillance system to detect, monitor, and characterize recent infections among newly diagnosed HI cases. Data from a recent infection surveillance system contributes to data-driven approaches to fine-tune a country's programmatic response through prioritized programming and resource allocation. Recommended use of this indicator is described below. For additional information on recent infection surveillance, please refer to the latest PEPFAR COP guidance and technical considerations on recent infection testing.				
	 Public Health Program Response: Monitoring facility and community can be used to help ide potential recent HIV acquisition, in order to optransmission. Disaggregation by age, sex, mode characteristics can further identify subpopulat planning and implementation. Changes over ti impact. Program Implementation: The indicator may be infection. A crude estimate of testing coverage applicable age/sex bands, divided by HTS_TST proxy coverage estimate may exceed 100% in by PEPFAR; however, recency testing coverage are available to assess program implementations should be performed as a supplementary survivith HIV-1 through the national HIV testing algorithm. 	ographic groups that may benefit from intensified also be used to monitor epidemic trends over time. the number and percentage of recent infections by entify populations and geographic areas with otimize HIV program services to interrupt disease ality, key population type, geography, and other ions potentially at higher risk to inform program me should be monitored to assess program one used to monitor the rollout of testing for recent e may be calculated using: HTS_RECENT by _POS by applicable age/sex bands. Note that this areas where HIV testing is not directly supported e may still be monitored at sites where HTS results on and data quality. Tests for recent infection eillance test for persons who are newly diagnosed gorithm and consent to recency testing. The results its surveillance purposes and should not determine			

diagnosed individuals living with HIV, with recent HIV infection. Results may or may not be returned to patients depending on country context and policies, although PEPFAR *does not* recommend the return of the individual result to the client, record, or provider. If results are returned to patients, counseling messages shouldbe provided to explain the results and emphasize that HIV care and treatment will not differ based on recent infection status.

Please see the diagram below that describes the HTS RECENT flow in more detail.

HTS_RECENT Flow: Recent Infection Testing Algorithm (RITA) - RTRI Plus and Viral Load Test



How to collect:

Data for this indicator is reported at both the facility and community levels. HTS_RECENT should be reported alongside HTS_TST at facilities and communities where tests for recent infection have been incorporated as a supplemental surveillance test to the country-approved HIV diagnostic testing algorithm. Only RTRI results from individuals should be reported. No quality control (QC) or proficiency panel results should be reported as an RTRI result. Even if the testing algorithm requires facility or community-based providers to refer specimens to a laboratory or hub facility for testing for recent infection, the indicator should be reported under the facility or community testing partner and site where the client was initially diagnosed. This means that HTS_RECENT should be reported by the clinical service partner (or equivalent) supporting the facility or community where the client was initially diagnosed with HIV. Surveillance partners supporting recent infection surveillance may share aggregated findings with clinical service partners and stakeholders to promote program strengthening and tailoredprevention efforts. Laboratory partners should share viral load results with clinical service partners to facilitate reporting.

Electronic case-based surveillance systems that incorporate RTRI and RITA results may be used to collect and report data for this indicator. Tools specifically designed for RTRI and RITA results are another option to collect and report data.

Country guidelines may vary in reference to the time point and setting at which testing for recent infection is conducted. Specimen collection for recency testing at the time of initial diagnosis is recommended, but other service delivery points may be considered if the test for recent infection is conducted within a short period of initial HIV diagnosis. Ideally, the test for recent infection, or specimen collection if testing is performed at an alternate point (e.g., facility or hub laboratory), should be conducted at the same time as diagnosis. If guidelines specify that viral load testing be

conducted alongside the test for recent infection aspart of a RITA, then these results should be recorded in addition to the RTRI results.

Because RITA results will take longer than RTRI, do not wait for RITA results to report the RTRIresults. RITA results should be reported only during the same MER reporting period when the RTRI was conducted. This only applies to MER reporting; all RITA results should always be reported to national systems. Any RITA results that are missing or delayed due to prolonged turnaround time of VL testing should be outlined in the narrative and any RITA results that comein after the reporting period close can be added during the data cleaning period. Viral load testing should be incorporated at facilities/communities with ready access to viral load testing or sample referral networks but is not required at facilities/communities that do not have this infrastructure in place. When reporting on HTS_RECENT (RITA), be sure to only report viral load tests that are performed in the setting of recency surveillance and on RTRI recent samples.

Key Populations:

Information on tests for recent infection should be reported by key population (PWID, MSM, TG,FSW, and people in prison or other closed settings) where it is safe to collect this information.

See Appendix A: Key Population Classification Document, to inform identification of key populations at HTS service delivery. Reporting of key population disaggregation should be consistent with what is described under the KP_PREV "How to review for data quality" section on mutual exclusivity of an individual who falls under multiple key population categories (e.g., FSW who injects drugs). In such instances, the individual should only be reported in ONE key population disaggregation category to avoid double counting.

Note: Both key population-specific and clinical partners should complete these disaggregations, but only if it is safe to maintain these files and report. Age and sex data on key populations receiving tests for recent infection will not be reported. Please refer to the KP_PREV indicator reference sheets for more information on working with key populations. **The first priority of data collection and reporting of HTS_RECENT among key populations must be to do no harm.** These data must be managed confidentially to ensure the identities of individuals are protected and to prevent further stigma and discrimination.

How to review for data quality:

- HTS_TST_POS (≥15 years of age) ≥ HTS_RECENT: The number of persons age ≥15 years of age who
 received HIV testing services and received a positive result should be greater than or equal to the
 number of persons who tested for recent infection. HTS_TST_POS may be less than HTS_RECENT
 in instances where only recency testing is PEPFAR-supported and HTS_TST_POS results are
 unavailable. At sites where HTS is not PEPFAR-supported, HTS_RECENT results should be
 compared with HTS results where available.
- HTS_RECENT (RTRI) > HTS_RECENT (RITA): The number of persons with an RTRI result should be
 greater than the number of persons with a RITA result through viral load testing. RITA results, if
 viral load testing is being done, should be reported as a subset of RTRI recent results.
- HTS_RECENT ≥ subtotal of key population disaggregates: The number of persons who tested for recent infection should be greater than or equal to the sum of the key population disaggregation group.

Numerator Disaggregations:

How to calculate annual total:

Sum results across quarters.

Disaggregations:

Disaggregate Groups Modality and RTRI Result by Age/Sex (community-level reporting) [Required] Disaggregates Index by RTRI recent or long-term result: 15-19 F/M, 20-24 F/M, 30-34 F/M, 35-39 F/M, 40-44 F/M, 45-49 F/M, 50+ F/M, Unknown Age F/M Mobile by RTRI recent or long-term result: 15-19 F/M, 20-24 F/M, 25-29 F/M, 30-34 F/M, 35-39 F/M, 40-44 F/M, 45-49 F/M, 50+ F/M, Unknown Age F/M

	•	SNS by RTRI recent or long-term result: 15-19 F/M, 20-24 F/M, 25-29 F/M, 30-34 F/M, 35-39 F/M, 40-44 F/M, 45-49 F/M, 50+ F/M, Unknown Age F/M VCT by RTRI recent or long-term result: 15-19 F/M, 20-24 F/M, 25-29 F/M, 30-34 F/M, 35-39 F/M, 40-44 F/M, 45-49 F/M, 50+ F/M, Unknown Age F/M Other community testing platform by RTRI recent or long-term result: 15-19 F/M, 20-24 F/M, 25-29 F/M, 30-34 F/M, 35-39 F/M, 40-44 F/M, 45-49 F/M, 50+ F/M, Unknown Age F/M
Modality and RTRI Result by	•	Index by RTRI recent or long-term result: 15-19 F/M, 20-24
Age/Sex (facility-level reporting) [Required]		F/M, 25-29 F/M, 30-34 F/M, 35-39 F/M, 40-44 F/M, 45-49 F/M, 50+ F/M, Unknown Age F/M
[nequired]		Emergency by RTRI recent or long-term result: 15-19 F/M, 20-
		24 F/M, 25-29 F/M, 30-34 F/M, 35-39 F/M, 40- 44 F/M, 45-49 F/M, 50+ F/M, Unknown Age F/M
	•	Inpatient by RTRI recent or long-term result: 15-19 F/M, 20-
		24 F/M, 25-29 F/M, 30-34 F/M, 35-39 F/M, 40-44 F/M, 45-49
		F/M, 50+ F/M, Unknown Age F/M PMTCT [ANC1 only] by RTRI recent or long-term result: 15-19
	•	F/M, 20-24 F/M, 25-29 F/M, 30-34 F/M, 35-39 F/M, 40-44
		F/M, 45-49 F/M, 50+ F/M, Unknown Age F/M
	•	PMTCT [post ANC1: Pregnancy/L&D] by RTRI recent or long-
		term result: 15-19 F, 20-24 F, 25-29 F, 30-34 F/M, 35-39 F, 40-
		44 F, 45-49 F, 50+ F, Unknown Age F
	•	PMTCT [post ANC1: Breastfeeding] by RTRI recent or long- term result: 15-19 F, 20-24 F, 25-29 F, 30-34 F/M, 35-39 F, 40-
		44 F, 45-49 F, 50+ F, Unknown Age F
	•	SNS by RTRI recent or long-term result: 15-19 F/M, 20-24
		F/M, 25-29 F/M, 30-34 F/M, 35-39 F/M, 40-44 F/M, 45-49
		F/M, 50+ F/M, Unknown Age F/M
	•	STI by RTRI recent or long-term result: 15-19 F/M, 20- 24 F/M, 25-29 F/M, 30-34 F/M, 35-39 F/M, 40-44 F/M, 45-49 F/M, 50+ F/M, Unknown Age F/M
	•	TB by RTRI recent or long-term result: 15-19 F/M, 20-24 F/M,
		25-29 F/M, 30-34 F/M, 35-39 F/M, 40-44 F/M, 45- 49 F/M,
		50+ F/M, Unknown Age F/M
	•	VCT by RTRI recent or long-term result: 15-19 F/M, 20- 24 F/M, 25-29 F/M, 30-34 F/M, 35-39 F/M, 40-44 F/M, 45-49
		F/M, 50+ F/M, Unknown Age F/M
	•	VMMC by RTRI recent or long-term result: 15-19 M, 20-24 M,
		25-29 M, 30-34 M, 35-39 M, 40-44 M, 45-49 M, 50+ M,
		Unknown Age M
	•	Other PITC by RTRI recent or long-term result: 15-19 F/M, 20-24 F/M, 25-29 F/M, 30-34 F/M, 35-39 F/M, 40-44 F/M, 45-49
		F/M, 50+ F/M, Unknown Age F/M
Modality and RITA Result by	•	Index by RITA recent or long-term result: 15-19 F/M, 20-24
Age/Sex (community-level		F/M, 25-29 F/M, 30-34 F/M, 35-39 F/M, 40-44 F/M, 45-49
reporting) [Required if doing		F/M, 50+ F/M, Unknown Age F/M
RITA]	•	Mobile by RITA recent or long-term result: 15-19 F/M, 20-24 F/M, 25-29 F/M, 30-34 F/M, 35-39 F/M, 40-44 F/M, 45-49
		F/M, 50+ F/M, Unknown Age F/M
		. , - , , 0,

A de de lière en el DITA De cult	•	SNS by RITA recent or long-term result: 15-19 F/M, 20-24 F/M, 25-29 F/M, 30-34 F/M, 35-39 F/M, 40-44 F/M, 45-49 F/M, 50+ F/M, Unknown Age F/M VCT by RITA recent or long-term result: 15-19 F/M, 20-24 F/M, 25-29 F/M, 30-34 F/M, 35-39 F/M, 40-44 F/M, 45-49 F/M, 50+ F/M, Unknown Age F/M Other community testing platform by RITA recent or long-term result: 15-19 F/M, 20-24 F/M, 25-29 F/M, 30-34 F/M, 35-39 F/M, 40-44 F/M, 45-49 F/M, 50+ F/M, Unknown Age F/M
Modality and RITA Result through Viral Load Testing by Age/Sex (facility-level reporting) [Required if doing RITA]		Index by RITA recent or long-term result: 15-19 F/M, 20-24 F/M, 25-29 F/M, 30-34 F/M, 35-39 F/M, 40-44 F/M, 45-49 F/M, 50+ F/M, Unknown Age F/M Emergency by RITA recent or long-term result: 15-19 F/M, 20-24 F/M, 25-29 F/M, 30-34 F/M, 35-39 F/M, 40-44 F/M, 45-49 F/M, 50+ F/M, Unknown Age F/M Inpatient by RITA recent or long-term result: 15-19 F/M, 20-24 F/M, 25-29 F/M, 30-34 F/M, 35-39 F/M, 40-44 F/M, 45-49 F/M, 50+ F/M, Unknown Age F/M PMTCT [ANC1 only] by RITA recent or long-term result: 15-19 F/M, 20-24 F/M, 25-29 F/M, 30-34 F/M, 35-39 F/M, 40-44 F/M, 45-49 F/M, 50+ F/M, Unknown Age F/M PMTCT [post ANC1: Pregnancy/L&D] by RITA recent or long-term result: 15-19 F/M, 20-24 F/M, 25-29 F/M, 30-34 F/M, 35-39 F/M, 40-44 F/M, 45-49 F/M, 50+ F/M, Unknown Age F/M PMTCT [post ANC1: Breastfeeding] by RITA recent or long-term result: 15-19 F/M, 20-24 F/M, 25-29 F/M, 30-34 F/M, 35-39 F/M, 40-44 F/M, 45-49 F/M, 50+ F/M, Unknown Age F/M SNS by RITA recent or long-term result: 15-19 F/M, 20- 24 F/M, 25-29 F/M, 30-34 F/M, 35-39 F/M, 40-44 F/M, 45-49 F/M, 50+ F/M, Unknown Age F/M STI by RITA recent or long-term result: 15-19 F/M, 20- 24 F/M, 25-29 F/M, 30-34 F/M, 35-39 F/M, 40-44 F/M, 45-49 F/M, 50+ F/M, Unknown Age F/M WT by RITA recent or long-term result: 15-19 F/M, 20- 24 F/M, 25-29 F/M, 30-34 F/M, 35-39 F/M, 40-44 F/M, 45-49 F/M, 50+ F/M, Unknown Age F/M VCT by RITA recent or long-term result: 15-19 F/M, 20- 24 F/M, 25-29 F/M, 30-34 F/M, 35-39 F/M, 40-44 F/M, 45-49 F/M, 50+ F/M, Unknown Age F/M VCT by RITA recent or long-term result: 15-19 F/M, 20- 24 F/M, 25-29 F/M, 30-34 F/M, 35-39 F/M, 40-44 F/M, 45-49 F/M, 50+ F/M, Unknown Age F/M VCT by RITA recent or long-term result: 15-19 F/M, 20-24 F/M, 25-29 F/M, 30-34 F/M, 35-39 F/M, 40-44 F/M, 45-49 F/M, 50+ F/M, Unknown Age F/M VMMC by RITA recent or long-term result: 15-19 F/M, 20-24 F/M, 25-29 F/M, 30-34 F/M, 35-39 F/M, 40-44 F/M, 45-49 M, 50+ M, Unknown Age M Other PITC by RITA recent or long-term result: 15-19 F/M, 20-24 F/M, 25-29 F/M, 30-34 F/M, 35-39 F/M, 40-44 F/M, 35
RTRI Result by Key Population Type [Required]	•	RTRI recent by people who inject drugs (PWID), men who have sex with men (MSM), transgender people (TG), female sex workers (FSW), people in prison and other closed settings RTRI long-term by people who inject drugs (PWID), men who have sex with men (MSM), transgender people (TG), female sex workers (FSW), people in prison and other closed settings

RITA Result through Viral Load Testing by Key Population Type [Required if doing RITA and data available]

- RITA recent by people who inject drugs (PWID), men who have sex with men (MSM), transgender people (TG), female sex workers (FSW), people in prison and other closed settings
- RITA long-term by people who inject drugs (PWID), men who
 have sex with men (MSM), transgender people (TG), female
 sex workers (FSW), people in prison and other closed settings

Denominator Disaggregations:		
Disaggregate Groups	Disaggregates	
N/A	• N/A	

Disaggregate descriptions & definitions:

Modality

Service delivery modalities can reflect a reason for testing (e.g., index, STI), as well as the
location/place of testing (e.g., inpatient ward, VCT drop-in center). This should match the
modalities used for HTS_TST reporting. Please refer to the HTS_TST indicator reference sheet for
descriptions of the modalities.

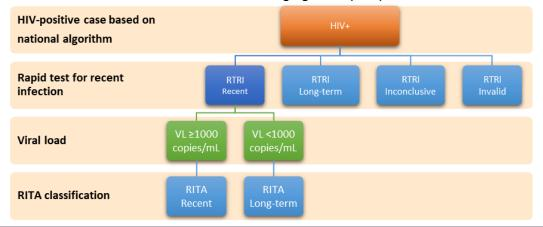
RTRI result

- RTRI refers to the rapid test for recent infection. All results from the RTRI should be reported regardless of viral load testing to determine recency uptake.
- Only RTRI results from individuals should be reported. No quality control (QC) or proficiency panel results should be reported as an RTRI result.
- A recent result on the RTRI means that the person was likely infected within the last 1 year. Viral load testing should be used to reduce misclassification of RTRI recent results.
- A long-term result on the RTRI means that the person was likely infected more than 1 year ago. This is the final result and does not require additional testing.
- The RTRI may produce 2 other results: invalid and inconclusive. These results should not be reported for this indicator but should be captured in the country's recent infection surveillance database for monitoring purposes. In the event of an invalid or inconclusive result, please follow the country's established procedures for dealing with these results (e.g., retesting, reporting, quality control, etc.).

RITA result

- Viral load testing, as part of a recent infection testing algorithm (RITA), is highly recommended to
 maximize the accurate identification of recent infections. Persons who receive viral load testing
 should be reported as a subset of those reported under RTRI recent.
- A RITA recent result refers to a person with an RTRI recent result and a viral load result of ≥1,000 copies/mL and therefore has a final classification of recent.
- A RITA long-term result refers to a person with an RTRI recent result but a viral load result of <1,000 copies/mL and therefore has a final classification of long term.

Recent infection testing algorithm (RITA)



PEPFAR-support definition:

Standard definitions of DSD and TA-SDI apply.

<u>For HTS services, direct service delivery includes</u>: ongoing procurement of critical HTS related commodities such as rapid HIV test kits or requisite materials (lancets, capillary tubes), samples and materials for proficiency testing, other HIV diagnostic commodities, or funding for salaries of HIV testing service providers including counselors, laboratory technicians, program managers, and/or community health workers. Staff who are responsible for the completeness and quality of routine patient records (paper or electronic) can be counted here; however, staff who exclusively fulfill MOH and donor reporting requirements cannot be counted.

<u>For HTS services, ongoing support for service delivery improvement includes</u>: clinical mentoring/supportive supervision, HTS training, HTS guidance development, routine support of HTS M&E and reporting, or HIV test kits consumption forecasting and supply management.

Guiding narrative questions:

- 1. As testing for recent infection is being scaled, please describe the stage/scope of implementation (SNUs, sites, populations, etc.). Please describe any interruptions to implementation in this quarter and how this might have affected HTS_RECENT results.
- 2. If viral load testing is being done to determine RITA classification, please explain if the total number of people who received VL testing does not equal the number reported under RTRI recent. Include the number of RITA results that are missing or unavailable. Note that due to turnaround time, viral load results may be delayed, and RTRI results should be reported regardless of whether viral load results are available.
- 3. If HTS_RECENT does not equal HTS_TST_POS (≥15 years) for the sites/populations doing testing for recent infection, please explain why. Note that newly diagnosed PLHIV infected with HIV-2 who are not co-infected with HIV-1 should not be tested for recent infection.
- 4. Please investigate and explain how recency results from MER reporting compare to in-country recency data (from country dashboards where available).

Data visualization & use examples:

HIV Recency Testing Cascade:

Disaggregate by:

Modality
Test result
Age/Sex
Key population type

Number of persons in applicable age bands who received HIV testing services and received their test results Test for recent infection is only done for newly diagnosed PLHIV, not everyone testing positive for HIV

Number of persons in applicable age bands who testing for HIV and received a positive result

newly
diagnosed
HIV+ persons
with a test for
recent
infection
result

Number of

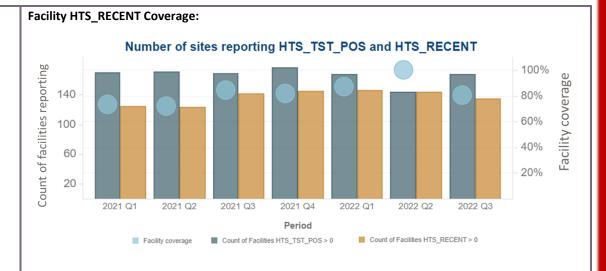
Number of persons with RTRI result of recent Number of persons with RTRI result of recent and VL result ≥ 1,000 copies/mL

HTS_TST

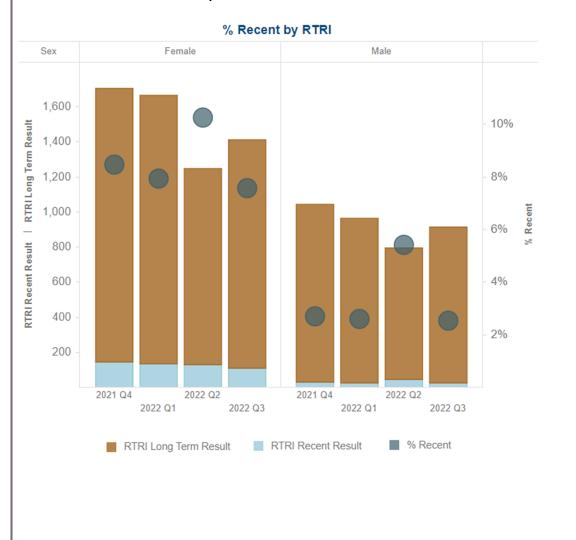
HTS_TST_POS

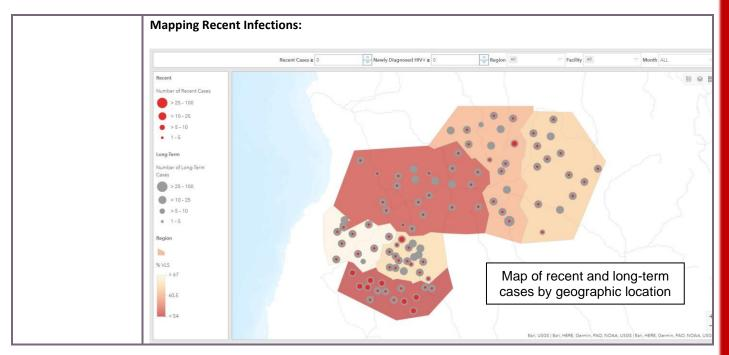
HTS_RECENT

HTS_RECENT (RTRI Recent) HTS_RECENT (RITA Recent)



Test for Recent Infection Results by Sex





HTS_SELF				
Description:	Number of individual HIV self-test kits distributed			
Numerator:	Number of individual HIV self-test kits distributed	This indicator aims to monitor trends in the distribution of HIV self-test kits within a country at the lowest distribution point.		
Denominator:	N/A			
Indicator changes (MER v2.6.1 to v2.7):	 Expanded "Unassisted self-testing by" disaggregates to include "caregiver for child." Updated guiding narrative questions. 			
Reporting level:	Facility & Community			
Reporting frequency:	Quarterly			
How to use:	This is the only MER indicator to monitor PEPFAR programming of HIV self-testing approaches and distribution of HIV self-test kits. HIV self-testing (HIVST) refers to a process in which a person collects his or her own specimen (oral fluid or blood), performs an HIV test, and then interprets the results. This is often done in a private setting, either alone or with a trusted person. HIV self-testing is a screening test and requires self-testers with a reactive result to receive further testing from a trained provider using a validated national testing algorithm. Select HIVST assays may also be used by an adult to help screen a child for HIV, and it is important that HIVST assays are only used in populations for which the specific assay has been validated and in accordance with national HTS guidelines. HIV self-testing approaches include directly assisted self-testing and unassisted self-testing (see "Disaggregate descriptions and definitions"). Self-test kits can be distributed in various ways (e.g., by providers or outreach workers, over-the-counter, etc.). Secondary distribution of HIV self-test kits may also occur (e.g., to partners of ANC attendees, clients of FSWs, social and sexual partners of index			
How to collect:	clients, and parents or caregivers of children ≥2 years of age with an unknown HIV status). This indicator aims to monitor trends in the distribution of HIV self-test kits within a country at the lowest distribution point (i.e., between the distributer and the intended user(s)/recipient). The implementation of HIV self-testing programs should facilitate and enhance access to and uptake of HIV testing services for populations where HIV test uptake is low and undiagnosed HIV infection is high (e.g., men, adolescents/young adults, and key populations), or where there are barriers to HIV testing and achievement gaps for the 1st 95 (e.g., children). The suggested data source is a (newly developed) HIVST register or logbook. This will minimize any potential confusion with HTS_TST data collection and reporting since HIV self-testing is only a screening test and should not be reported under HTS_TST which only includes diagnostic testing. If a standalone HIVST register or logbook is not possible, revise existing HTS registers, logbooks, and reporting forms already in use to include very clear labels to indicate self-testing to prevent information entered in an HTS register from being counted and reported under HTS_TST or HTS_TST_POS.			
	Note that one individual can receive multiple self-test kits (e.g., for themself, for their partner(s), for their child(ren) ≥ 2 years of age, etc.). Data for the numerator should be generated by counting the number of individual HIV self-test kits distributed, and NOT the number of individuals receiving an HIV self-test kit. Number of self-test kits distributed should be captured and reported at the lowest distribution point. The lowest distribution point refers to the individual/site distributing self-test kits and capturing data formonitoring purposes. This is to prevent double counting between the various higher supply chain levels.			

For example, the central warehouse distributes 500 self-test kits to an implementing partner doing outreach for KPs. The implementing partner gives their peer outreach workers a total of 50 HIVST kits to give out during an outreach event. The outreach workers return from their event having distributed 30 self-test kits. In this scenario, the lowest distribution point would be the outreach workers who are capturing the monitoring data. Therefore, the number of HIVST kits distributed is 30. Each of these lowest distribution counts should be rolled up (aggregated) to create the numerator for this indicator.

The disaggregation by type of self-testing provides information about the proportion of test kits distributed through each model (i.e., directly assisted vs. unassisted self-testing). Further disaggregation by "number of tests distributed to a person by age/sex" (for both directly assisted and unassisted self-testing) and "test kit distributed for use by" (for unassisted self-testing) can provide information about what subpopulations are receiving HIVST kits and who the test kit is intended for use by (e.g., self, sex partner, other) in the unassisted model. The findings can support national government and PEPFAR programs to assess how effective different distribution approaches are at reaching target populations. These data may also be useful for projecting programmatic commodities (e.g., self-test kits) and systems needs (e.g., staffing resources). It is important to note that for the purposes of this indicator, it is assumed that the tests distributed to individuals and counted in the directly assisted self-testing model are used by individuals who received the kit. Therefore, the disaggregation for "test kit distributed for use by" is not requested in the directly assisted model. Please refer to the example clarification below for additional details.

The reporting follows the distribution of the test kits and not the age/sex demographics of the end user of the self-test kit. For example, if an 18-year-old female reports to a testing site and receives a one-on-one testing demonstration for herself – the test for herself will be reported as directly assisted, and the age/sex disaggregation data for one test kit distributed in the 15-19-year-old age female band would be reported. When she leaves the clinic, she takes 3 additional test kits along with her: 1 for her sex partner, 1 for her friend to use later, and 1 to screen her biological child. These 3 test kits would be counted as unassisted. For the age/sex breakdown under unassisted, 3 tests would go in the 15-19-year-old female age band because 3 tests were distributed to the female in that age band. For the "test kit distributed for use by" disaggregate, you would indicate a '1' in the 'sex partner' disaggregate for the test she planned to distribute to her sex partner, '1' in the "caregiver for child' disaggregate to account for test she planned to use to screen her biological child, and a '1' in the 'other' disaggregate to account for the test she planned to distribute to her friend.

It is understood that registers and procedures for HIVST are still relatively new in many PEPFAR partner countries and specific distribution methods (e.g., vending machines) may not always allow for collection of detailed data on self-test kit distribution. As such, the onlyrequired disaggregates for this indicator will be:

- 1. The type of self-testing (i.e., directly assisted vs. unassisted), and
- 2. Age/sex demographic information for test kits distributed using the directly assisted self-testing model as these individuals should have received an in-person HIV test kit demonstration and demographic information should be collected at that time.

Implementing partners should ensure that HIVST users receive materials on how they can access, at the individual's discretion, confirmatory testing services or be linked to enhanced prevention, such as PrEP. Implementing partners, and their sub-recipients, should emphasize strategies that maximize the distribution of HIVST to hard(er)-to-reach populations and minimize barriers to acceptance, such as requiring contact information or follow up activities that do not allow for anonymity.

For more information on HIV self-testing, please refer to the "WHO Guidelines on HIV Self-Testing and Partner Notification" released in December 2016. To review a repository of country-specific guidance and polices related to HIV self-testing, please visit the HIV Self-Testing Research and Policy Hub.

How to review for data quality:

Data should be reviewed regularly for the purposes of program management, to monitor progress towards achieving targets, and to identify and correct any data quality issues. For example, the number of test kits distributed should not be greater than the number of test kits a provider was

allocated during the reporting period. Careful attention is required regarding the number of HIVST kits distributed through pharmacies and online platforms.

Implementing partners should review their data to ensure that HTS_SELF is not reported under HTS_TST (or HTS_TST_POS) results. Furthermore, data should be reviewed to ensure the numerator does not include the number of HIV self-tests performed or used, nor a definitive diagnosis (rapid HIV diagnostic tests should be reported under HTS_TST).

PEPFAR OU teams should closely collaborate with respective Ministries of Health to determine appropriate HIVST implementation, including ensuring all HIVST use and disclosure remains voluntary and that HIVST users are supported to receive linkage to pertinent HIV testing, prevention, and treatment services. In rare situations where partner governments might have determined that monitoring HIVST use is required, programs should follow normative guidance and standards regarding any monitoring of HIVST and associated linkage to relevant testing, prevention, and treatment services.

Numerator Disaggregations:

How to calculate annual total:

Sum results across quarters.

Disa	ggre	gatio	ns:

Numerator Disaggregations.				
Disaggregate Groups	Disaggregates			
Type of self-testing [Required]	Directly-assistedUnassisted			
Number of Test Kits Distributed to a Person by Age/Sex [Required for Directly Assisted; Optional for Unassisted]	 Directly-assisted by: 10-14 F/M, 15-19 F/M, 20-24 F/M, 25-29 F/M, 30-34 F/M, 35-39 F/M, 40-44 F/M, 45-49 F/M, 50+ F/M, Unknown Age F/M Unassisted by: 10-14 F/M, 15-19 F/M, 20-24 F/M, 25-29 F/M, 30-34 F/M, 35-39 F/M, 40-44 F/M, 45-49 F/M, 50+ F/M, Unknown Age F/M 			
Number of Test Kits Distributed to Key Populations [Optional for both Directly Assisted and Unassisted]	 People who inject drugs (PWID): Directly-assisted, Unassisted Men who have sex with men (MSM): Directly-assisted, Unassisted Transgender people (TG): Directly-assisted, Unassisted Female sex workers (FSW): Directly-assisted, Unassisted People in prison and other closed settings: Directly-assisted, Unassisted 			
Test kit distributed for use by [For Unassisted Only; Reporting Optional if data are available]	 Unassisted self-testing by: Self Sex partner Caregiver for child Other Denominator Disaggregations: 			
Disaggregate Groups	Disaggregates			
35 5	GC 5			
N/A	N/A			

Disaggregate descriptions & definitions:

Type of self-testing:

- According to WHO, "Directly assisted HIV self-testing (HIVST): refers to when individuals who are
 self-testing for HIV receive an in-person demonstration from a trained provider or peer before or
 during HIVST, with instructions on how to perform a self-test and how to interpret the self-test
 result. This assistance is provided in addition to the manufacturer-supplied instructions for use
 and other materials found inside HIVST kits" (WHO, 2016).
- According to WHO, "Unassisted HIV self-testing refers to when individuals self-test for HIV using
 only a self-test kit that includes manufacturer-provided instructions for use. As with all selftesting, users may be provided with links or contact details to access additional support, such as
 telephone hotlines or instructional videos" (WHO, 2016)
- In addition to reporting the total number of HIV self-test kits distributed to individuals, the HTS_SELF indicator includes several disaggregates to characterize aspects of distribution.

Test kit distributed for use by [For Unassisted Only; Reporting]:

- Self: Individual to whom a HIV self-test kit was distributed intends to use the test kit on themselves.
- Sex partner: Individual to whom a HIV self-test kit was distributed plans to further distribute the self-test kit for use on his or her sexual partner(s).
- Caregiver for child: Caregiver to whom a HIV self-test was distributed, with the intent for the HIV self-test kit to be administered to a child.
- Other: Individual to whom a HIV self-test kit was distributed plans to further distribute the test kit to an individual that is not themselves or one of their sex partners (e.g.,relative, friend, etc.). NB: Children who receive caregiver-assisted testing should not be included in this disaggregate.

PEPFAR-support definition:

Standard definition of DSD and TA-SDI used.

<u>Provision of key staff or commodities for the distribution of HIVST kits includes</u>: ongoing procurement of HIVST kits or funding for salaries of providers who distribute or directly assist with HIVST including counselors, laboratory technicians, program managers, and community health workers. Staff who are responsible for the completeness and quality of routine patient records (paper or electronic) can be counted here; however, staff who exclusively fulfill MOH and donor reporting requirements cannot be counted.

<u>For HIVST</u>, ongoing support for service delivery improvement includes: clinical mentoring/supportive supervision, HIVST training, HIVST guidance development, site level QI/QA, routine support of HIVST M&E and reporting, or HIVST kit consumption forecasting and supply management.

Guiding narrative questions:

- 1. Describe the extent to which HIVST is being used to improve HIV case finding among children.
- 2. Describe the extent to which HIVST is being used within HIV prevention programs.

HTS_TST (including HTS_TST_POS)				
Description:	Number of individuals who received HIV Testing Ser	vices (HTS) and received their test results		
Numerator:	Number of individuals who received HIV Testing Services (HTS) and received their test results	The numerator captures the number of individuals who received HIV Testing Services (HTS) and received their test results. At a minimum, this means the person was tested for HIV and received their HIV test results.		
Denominator:	N/A			
Indicator changes (MER v2.6.1 to v2.7):	 New modality added to separate PMTCT Post ANC1 Pregnant/L&D/Breastfeeding modality into 2 modalities to better account for maternal retesting practices: Post ANC1 Pregnant/L&D Post ANC1 Breastfeeding Clarified that HTS provided to individuals with presumptive TB should be reported under OtherPITC and not under TB_STAT. Clarified guidance for how to report HTS if an implementing partner does not report on all testing modalities. Clarified guidance for reporting testing for triage. Clarified guidance under "How to Use." Updated guiding narrative questions. 			
Reporting level:	Facility & Community			
Reporting frequency:	Quarterly			
How to use:	This indicator is intended to monitor trends in the uptake of HTS (regardless of the service delivery modality and population group) within a country. The disaggregation by test result provides information about the proportion of persons testing HIV seropositive and the effectiveness of HTS programs in identifying people living with HIV (PLHIV) over time. Further disaggregations are intended to monitor access to and uptake of HTS by population (age, sex, and test result), HTS setting, and service delivery modality. The findings can support national governments and PEPFAR programs to determine the coverage and identify gaps in HTS services. These data may also be useful for projecting programmatic commodities and system needs such as HIV test kits and other staffing resources, although the numerator reflects the number of individuals tested, not the number of tests performed. Please reference the WHO Consolidated Guidelines on HIV Testing Services for information "relevant to the provision of HTS and…issues and elements for effective delivery of HTS that are common in a variety of settings, contexts, and diverse populations."			
How to collect:	Existing HTS registers, logbooks, and reporting forms already in use to capture HTS can be revised to include the updated disaggregation categories. Examples of data collection formsinclude client intake forms, activity report forms, or health registers such as HTS registers, health information systems, and non-governmental organization records. Data for the numerator should be generated by counting the total number of individuals who received HTS and their test results. Note: Although several other MER indicators (see below) may report on the HIV status of individuals, actual testing of individuals must be reported under HTS_TST. Thus, any persons who are newly tested as part of the programs linked to the indicators listed below (i.e., PMTCT, TB, VMMC, Prevention services) must be reported under one of the HTS_TST modalities, unless otherwise indicated below. • PMTCT_STAT (data from PMTCT_STAT auto-populates to HTS_TST PMTCT ANC1-Only modality) • TB_STAT (data from TB_STAT auto-populates to HTS_TST TB modality) • VMMC_CIRC (data from VMMC_CIRC auto-populates to HTS_TST VMMC modality)			

- HTS_INDEX (data from HTS_INDEX auto-populates to HTS_TST Index modality)
- PrEP CT
- PP_PREV
- KP_PREV
- OVC HIVSTAT

Importantly, if an implementing partner or site does not report on <u>TB_STAT</u>, <u>VMMC_CIRC</u>, or <u>PMTCT_STAT</u>, any HIV testing conducted in locations related to TB, VMMC, or PMTCT should be reported under the 'Other PITC' modality of HTS_TST.

For an individual to be counted under this indicator, that individual's HIV diagnosis must be confirmed using a nationally validated testing algorithm. For example, an HIV-positive rapid HIV test performed at the community- or facility- level must be confirmed following the national testing algorithm. If the confirmatory test is performed at a different site, then this requires follow-up by the reporting implementing partner to confirm the diagnosis before reporting under this indicator. The implementing partner who first identified and tested the individual should report on HTS_TST under the appropriate modality and age and sex disaggregate; however, that implementing partner must ensure that the diagnosis of the individual tested is confirmed. Only a confirmed diagnosis (positive or negative) counts under HTS_TST regardless of the modality used for reporting. Similarly, simply confirming the diagnosis of an individual who has already been tested (as per the national testing algorithm) does *not* fulfill the requirements for reporting on HTS_TST regardless of the modality used.

For children <1 year of age: Confirmed diagnosis of HIV infection in children <18 months of age requires virologic, and **not** serologic, tests. Therefore, the general expectation is for there to be no results under the HTS_TST <1 age disaggregate. Implementing partners should report HIV virologic testing of HIV-exposed infants under PMTCT_EID and as appropriate, PMTCT_HEI. Any (limited) use of serologic diagnostic assays should be reported under the appropriate HTS_TST age and sex disaggregates.

Verification of HIV-positive status before or at antiretroviral therapy (ART) initiation should not be counted under HTS_TST since testing of this individual will have already been counted at the point of the initial diagnosis. Retesting for verification is primarily done as a quality assurance activity to avoid misdiagnosis and to ensure those initiated on ART are indeed living with HIV. Therefore, retesting for verification should only be performed for persons who have received an HIV diagnosis but have not yet been initiated on ART. While retesting for verification should not be recorded as HTS_TST or HTS_TST_POS, these data should nevertheless be tracked, and rates of discordancy monitored for broader programmatic use.

Key Populations (KPs):

Provision of information (tested, tested positive, tested negative) on KPs (FSW, MSM, transgender people, PWID, and people in prisons and other closed settings) who were tested and received their results should be reported under the KP disaggregates. However, the KP disaggregate is NOT an HTS TST modality. All KP testing should be reported under the appropriate HTS modality. For example, a community site keeps secure and safe records of all key populations tested at that site. This community site has determined it can report on the KP disaggregate in a safe and confidential way. Of the 100 individuals who were identified as KP, and who were tested and received their results (including confirmation of diagnosis) at this site, the community site reports 100 under the appropriate modality (in this case, VCT) AND reports 100 under the KP disaggregate.

See Appendix A: Key Population Classification Document, to inform identification of key populations at HTS service delivery. However, reporting of key population disaggregation should be consistent with what is described under the KP_PREV "How to review for data quality" section on mutual exclusivity of an individual who falls under multiple key population categories (e.g., FSW who injects drugs). In such instances, the individual should only be reported in ONE key population disaggregation category to avoid double counting for MER reporting.

Note: Both key population-specific and clinical partners should complete these disaggregations, but only if it is safe to maintain these files and report. Age and sex data onkey populations receiving tests for recent infection will not be reported. Please refer to the KP_PREV indicator reference sheets for more information on working with KPs.

The first priority of data collection and reporting of HTS among key populations must be to do no harm. These data must be managed confidentially to ensure the identities of individuals are protected and to prevent further stigma and discrimination of key populations.

Note the difference of reporting frequency between HTS_TST [quarterly] and KP_PREV [semi-annually] and the differences in the process of de-duplication of individuals (HTS_TST is de-duplicated within the quarter, whereas KP_PREV is de-duplicated within the fiscal year). For example, if a KP is reached and tested more than once within the fiscal year, she/he/they will only be counted once under KP_PREV but could be counted multiple times under HTS_TST KP disaggregation during same the fiscal year if the KP was tested multiple times in different quarters. However, if a KP is tested multiple times within the samequarter, she/he/they should be deduplicated (i.e., only be counted once in the quarter). Please be cognizant of such limitations when interpreting KP_PREV, HTS_TST, and HTS_TST_POS cascade data by key populations.

Data Systems and Tools

When developing or modifying existing monitoring and evaluation systems and tools to collect and report on this indicator, the following information should be considered (* designates data elements that are required for HTS_TST reporting in DATIM):

- This indicator counts the number of individuals tested and <u>not</u> the number of tests conducted.
 All efforts should be made to ensure data are collected on individuals tested vs. number of tests conducted through de-duplication. Within HTS registers, collecting data on the following variables can inform HTS program efforts (NB: nearly all the below variables are not reported in MER):
 - a. History of HTS: new tester vs. re-tester (e.g., maternal retesting, repeat HTS for reengagement in HIV treatment services) vs.retesting to verify an HIV-positive diagnosis before ART initiation (see above and below for specific reporting considerations for retesting for verification; additionally, see PEPFAR technical considerations for operational considerations regarding retesting for verification)
 - b. HIV testing services *HIV test results, date of HIV test, receipt of HIV test results, previously tested during the reporting period
 - c. Demographic Client's Unique ID, name, *sex, and *age at time of HTS services
 - d. Date individuals living with HIV were/are linked to ART
 - e. Site *site name and ID, district, region, province, and *service delivery modality
- Using unique identifiers for individuals is one way to account for retesting and avoid double reporting if electronic systems are available to easily link data through these unique identifiers. Another approach is to record information about prior testing on the HTS client register (see above).
- 3. Note: Retesting for verification of HIV-positive status before or at antiretroviral (ART) treatment initiation is only done for persons who have already been diagnosed HIV- positive as per the national HIV testing guidelines. All clients diagnosed HIV-positive should be retested for verification before or at ART initiation with a new specimen and preferably a second operator using the same national HIV testing strategy. Retesting forverification is primarily done as a quality assurance activity to avoid misdiagnosis and to ensure those initiated on ART and treatment services are indeed HIV-positive. Thus, HIV testing conducted to verify one's HIV-positive status should not be counted under HTS_TST, since the initial HIV diagnosis will have already been counted at the point of the initial receiptof the HIV diagnosis.
- 4. Patient-level deduplication: adding "has patient been tested in the last 3 months" to the HTS facility and community registers can help implementing partners de-duplicate at the quarterly reporting level.

How to review for data quality:	Only one disaggregation type is used for age/sex/test result received: • Numerator ≥ subtotal of each of the disaggregations		
How to calculate annual total:	Sum results across quarters.		
Disaggregations:		Numerator Disaggregations:	
	Disaggregate Groups	Disaggregates	
	HTS Modality and Result by Age/Sex (Community-Level HTS Reporting) [Required] Underlined modalities autopopulate for their respective parent indicators. HTS Modality and Result by	 Index (by Positive/Negative result) by: <1 F/M, 1-4 F/M, 5-9 F/M, 10-14 F/M, 15-19 F/M, 20-24 F/M, 25-29 F/M, 30-34 F/M, 35-39 F/M, 40-44 F/M, 45-49 F/M, 50+ F/M, Unknown Age F/M Mobile (by Positive/Negative result) by: <1 F/M, 1-4 F/M, 5-9 F/M, 10-14 F/M, 15-19 F/M, 20-24 F/M, 25-29 F/M, 30-34 F/M, 35-39 F/M, 40-44 F/M, 45-49 F/M, 50+ F/M, Unknown Age F/M SNS (by Positive/Negative result) by: <1 F/M, 1-4 F/M, 5-9 F/M, 10-14 F/M, 15-19 F/M, 20-24 F/M, 25-29 F/M, 30-34 F/M, 35-39 F/M, 40-44 F/M, 45-49 F/M, 50+ F/M, Unknown Age F/M VCT (by Positive/Negative result) by: <1 F/M, 1-4 F/M, 5-9 F/M, 10-14 F/M, 15-19 F/M, 20-24 F/M, 25-29 F/M, 30-34 F/M, 35-39 F/M, 40-44 F/M, 45-49 F/M, 50+ F/M, Unknown Age F/M Other Community Testing Platform (by Positive/Negative result) by: <1 F/M, 15-19 F/M, 20-24 F/M, 25-29 F/M, 30-34 F/M, 35-39 F/M, 40-44 F/M, 45-49 F/M, 50+ F/M, Unknown Age F/M Index (by Positive/Negative result) by: <1 F/M, 1-4 F/M, 5-9 Index (by Positive/Negative result) by: <1 F/M, 1-4 F/M, 5-9 	
	Age/Sex (Facility-Level HTS Reporting) [Required] Underlined modalities autopopulate for their respective parent indicators.	F/M, 10-14 F/M, 15-19 F/M, 20-24 F/M, 25-29 F/M, 30-34 F/M, 35-39 F/M, 40-44 F/M, 45-49 F/M, 50+ F/M, Unknown Age F/M Emergency (by Positive/Negative result) by: <1 F/M, 1-4 F/M, 5-9 F/M, 10-14 F/M, 15-19 F/M, 20-24 F/M, 25-29 F/M, 30-34 F/M, 35-39 F/M, 40-44 F/M, 45-49 F/M, 50+ F/M, Unknown Age F/M Inpatient (by Positive/Negative result) by: <1 F/M, 1-4 F/M, 5-9 F/M, 10-14 F/M, 15-19 F/M, 20-24 F/M, 25-29 F/M, 30-34 F/M, 35-39 F/M, 40-44 F/M, 45-49 F/M, 50+ F/M, Unknown Age F/M Malnutrition (by Positive/Negative result) by: <1 F/M, 1-4 F/M Pediatric <5 Clinic (by Positive/Negative result) by: <1 F/M, 1-4 F/M PMTCT [ANC1-Only] (by Positive/Negative result) by: <10 F, 10-14 F, 15-19 F, 20-24 F, 25-29 F, 30-34 F, 35-39 F, 40-44 F, 45-49 F, 50+ F, Unknown Age F PMTCT [Post ANC1: Pregnancy/L&D] (by Positive/Negative result) by: <10 F, 10-14 F, 15-19 F, 20-24 F, 25-29 F, 30-34 F, 35-39 F, 40-44 F, 45-49 F, 50+ F, Unknown Age F PMTCT [Post ANC1: Breastfeeding] (by Positive/Negative result) by <10 F, 10-14 F, 15-19 F, 20-24 F, 25-29 F, 30-34 F, 35-39 F, 40-44 F, 45-49 F, 50+ F, Unknown Age F	

Result by Key Population Type [Required]	 SNS (by Positive/Negative result) by: <1 F/M, 1-4 F/M, 5-9 F/M, 10-14 F/M, 15-19 F/M, 20-24 F/M, 25-29 F/M, 30-34 F/M, 35-39 F/M, 40-44 F/M, 45-49 F/M, 50+ F/M, Unknown Age F/M STI (by Positive/Negative result) by: <1 F/M, 1-4 F/M, 5-9 F/M, 10-14 F/M, 15-19 F/M, 20-24 F/M, 25-29 F/M, 30-34 F/M, 35-39 F/M, 40-44 F/M, 45-49 F/M, 50+ F/M, Unknown Age F/M TB (by Positive/Negative result) by: <1 F/M, 1-4 F/M, 5-9 F/M, 10-14 F/M, 15-19 F/M, 20-24 F/M, 25-29 F/M, 30-34 F/M, 35-39 F/M, 40-44 F/M, 45-49 F/M, 50+ F/M, Unknown Age F/M VCT (by Positive/Negative result) by: <1 F/M, 1-4 F/M, 5-9 F/M, 10-14 F/M, 15-19 F/M, 20-24 F/M, 25-29 F/M, 30- 34 F/M, 35-39 F/M, 40-44 F/M, 45-49 F/M, 50+ F/M, Unknown Age F/M VMMC (by Positive/Negative result) by: <1 M, 1-4 M, 5-9 M, 10-14 M, 15-19 M, 20-24 M, 25-29 M, 30-34 M, 35-39 M, 40-44 M, 45-49 M, 50+ M, Unknown Age M Other PITC (by Positive/Negative result) by: <1 F/M, 1-4 F/M, 5-9 F/M, 10-14 F/M, 15-19 F/M, 20-24 F/M, 25-29 F/M, 30-34 F/M, 35-39 F/M, 40-44 F/M, 45-49 F/M, 50+ F/M, Unknown Age F/M Pople who inject drugs (PWID) by Positive/Negative Men who have sex with men (MSM) by Positive/Negative Transgender people (TG) by Positive/Negative Female sex workers (FSW) by Positive/Negative Female sex workers (FSW) by Positive/Negative People in prison and other closed settings by Positive/Negative
Disaggregate Groups	Disaggregates
N/A	N/A

Disaggregate descriptions & definitions:

Disaggregates: Service Delivery Modality

In addition to reporting the total number of individuals tested and receiving their test results and the total type of test results received (negative, positive), HTS_TST data should be disaggregated by service delivery modality, and then also by age/sex/test result within each service delivery modality. Service delivery modalities can reflect a reason for testing (index, SNS, STI), as well as the location/place of testing (e.g., inpatient ward, VCT drop-in center). For example, STI, Index, and SNS in this context refer to a reason a person is seeking or being offered an HIV test - e.g., the person suspects she/he/they may have an STI, or the person is a contact of an index client or a member of a key population (see modalities below for more details). Reporting the reason for testing (STI, index, or SNS), takes precedence over the location or setting (inpatient, VCT, drop-in center) where an individual is tested.

Contacts of index clients should be reported under HTS_INDEX (either facility or community in accordance with where index testing services were delivered) according to the steps laid out under HTS_INDEX. Index testing should only be used to refer direct contacts (i.e., sexual partners, needlesharing partners, and biological children (<19 years of age), and biological siblings of pediatric index clients) while SNS can be used to recruit direct contacts as well as other high-risk individuals who do not meet the definition of a direct contact. If the index client agrees to SNS in addition to index testing services, a system to track those referrals must be implemented to properly report those contacts under the index testing or SNS modality. Index testing should take precedence over SNS if the

individual tested was listed as a contact during the elicitation process.

A single person should only be counted once under any given modality.

Service delivery modalities are defined as:

Community-based testing: Applies to any testing done outside of a designated health facility. Within community-based testing, the following disaggregates are available:

Only the following persons count as contacts:

- a. Current or past sexual partner(s)
- b. Biological children (<19 years of age). Biological children reported under HTS_INDEX should only include:
 - Biological children of a mother living with HIV, and/or
 - Biological children of male index clients (fathers) when the biological mother is living with HIV, she is deceased, or her HIV status is not known, not documented, or unable to be obtained.
- c. Biological parents (if the index client is a child)
- d. Biological siblings of pediatric index clients
- e. Anyone with whom a needle was shared.

It is important to offer timely HIV testing services to biological children of women with an unknown HIV status (i.e., do not delay the child's HIV test to first reach and test the biological mother). It is also imperative to offer HIV testing to children whose biological mothers with HIV or unknown HIV status have died. If the index client is the child, the biological mother should be tested, and if positive or deceased, the father should be tested as well. In addition, all biological siblings of the index child should be offered HIV testing services.

In this way, provision of index testing services is non-directional, whereby we are trying to follow transmission of the disease, and every newly identified positive becomes a subsequent index client from whom to elicit contacts. While testing the contacts of an index client may occur in mobile, VCT, or other community testing venue, this testing should be reported under HTS_INDEX. That is, if an individual could be reported under both HTS_INDEX and another HTS_TST modality, that individual should only be reported once under HTS_INDEX. Again, the index modality under HTS_TST will auto-populate from HTS_INDEX (see HTS_INDEX reference sheet for more information).

- B. **Mobile:** Testing in ad hoc mobile or temporary testing locations, such as community centers, schools, workplaces, and includes testing in mobile unit such as tents and vans. Testing related to VMMC services is not included here and should be reported under facility based VMMC modality.
- C. SNS (Social Network Strategies): Social network strategies are a set of distinct case-finding approaches that use individuals' high-risk network connections to refer individuals for HIV testing. These approaches, which include enhanced peer outreach approach (EPOA), leverage social, sexual, and drug- using relationships or behaviors to reach high risk and hidden individuals who may benefit from HIV testing that may otherwise not be captured under traditional testing modalities (e.g., VCT, PITC, or index testing). Programs that have used other modalities (i.e., VCT, Other Community, index testing) to previously report SNS should now report individuals referred for HIV testing via a referral under the SNS modality. Individuals who agree to both index testing

and SNS should be carefully tracked to ensure accurate reporting. If a named contact elicited via the index testing process returns with an SNS coupon the contact should be reported under index testing (either facility or community). For example, a newly diagnosed individual agrees to index testing services and shares information about Partner 1 and Partner 2. The provider also offers SNS, and the index client agrees to recruit individuals in their network. Partner 2 returns to the testing site and has a coupon that is used for SNS. The provider would record Partner 2 as index testing, not SNS, since this is one of the contacts that the index client identified during the elicitationprocess. Note: if a site only conducts anonymous testing, the site should report the test as SNS if client returns with a coupon.

- D. **VCT (Voluntary Counseling and Testing):** Includes testing conducted in standalone VCT center that exists outside of a designated health facility (e.g., drop-in-center, wellness clinic where HTS services are provided, testing sites aimed at key populations, etc.).
- E. Other community platforms: Includes all community-based modalities not captured above (e.g., ad hoc testing campaign that does not satisfy the mobile testing definitionand community-based OVC testing) should be entered under this modality.

Facility-based testing: Applies to any testing occurring inside a designated health facility. Within the facility-based testing, the following disaggregates are available:

A. Index: Importantly, the index modality under HTS_TST will auto-populate from HTS_INDEX (see <a href="https://html.ncb.nlm.n

Only the following persons count as contacts:

- a. Current or past sexual partner(s)
- b. Biological children (<19 years of age). Biological children reported under HTS_INDEX should only include:
 - Biological children of a mother living with HIV, and/or
 - Biological children of male index clients (fathers) when the biological mother is living with HIV, she is deceased, or her HIV status is not known, not documented, or unable to be obtained.
- c. Biological parents (if the index client is a child)
- d. Biological siblings of pediatric index clients
- e. Anyone with whom a needle was shared.

It is important to offer timely HIV testing to biological children of women with an unknown HIV status (i.e., do not delay the child's HIV test to first reach and test the biological mother). It is also imperative to offer HIV testing to children whose biological mothers with HIV or unknown HIV status have died. If the index client is the child, the biological mother should be tested, and if positive or deceased, the father should be tested as well. In addition, all biological siblings of the index child should be offered HIV testing services.

- B. Provider Initiated Counseling and Testing (PITC):
 - a. **Emergency:** Includes persons tested or seen in a designated emergency department or ward for the immediate care and treatment of an unforeseen illness or injury.

- b. **Inpatient:** Includes PITC occurring among those patients admitted in the inpatient and surgery wards.
- c. Malnutrition: Clinics and inpatient wards predominately dedicated to the treatment of malnourished children. Many children with malnutrition are routinely identified through well child clinics, when they have poor growth* (stunting, wasting, underweight / "falling off the growth curve") and/or a concerning mid-upper arm circumference (MUAC) measurement (Refer to WHO Malnutrition Guidance for more information). All children identified with growth problems should receive HIV testing and evaluation for TB with documentation under the respective MER indicator. While this service delivery modality may be part of either inpatient or outpatient services, if an individual could be reported under both malnutrition and another service delivery modality, report an individual only once and under malnutrition if the reason she/he/they were referred for HIV testing was due to growth problems. However, the biological children of female index cases should be classified under the appropriate index testing modality if the parents'/siblings' HIV-positive status was the reason they were referred for HIV testing.
- d. Pediatric <5 Clinic: Includes PITC occurring in the pediatric <5 years clinic only. This modality refers only to children tested in the <5 years clinic. Children tested for any other reason should be counted under the respective modality where their testing occurred. Note that this modality does not include virologic testing, which is reported under PMTCT_EID, nor rapid HIV testing used to identify HIV-exposed infants. This modality should also not include children of index cases who should be classified under the Index modality or malnourished children who should be classified under Malnutrition.</p>
- e. PMTCT (ANC1 Only): Pregnant women tested at their 1st antenatal care clinic (ANC) for their current pregnancy (who are also reported under PMTCT_STAT) are reported under this modality. Refer to PMTCT_STAT reference sheet for guidelines on data collection. Individuals counted under PMTCT_STAT who already knew their status should not be reported under HTS_TST.
- f. PMTCT (Post ANC1: Pregnancy/L&D): Includes pregnant women who receive a first test <u>or</u> retest after ANC1 ("Post ANC1"), including women who are tested later in pregnancy (>ANC2) or during labor & delivery (L&D).
- g. **PMTCT (Post ANC1: Breastfeeding):** Includes women who receive a first test or retest after ANC1 ("Post ANC1") while breastfeeding. If a woman is both pregnant and breastfeeding, she should be reported under PMTCT (Post ANC1: Pregnancy/L&D).
- h. **STI:** Includes persons seen in a designated STI clinic as well as patients seen in the OPD for STI symptoms. This includes suspect and confirmed STI cases. HIV testing may take place in an STI clinic, an OPD, a co-located VCT or othersetting. However, if the reason for the HIV testing is the individual is either a suspect or confirmed STI case, then the test should be reported under the STI modality.
- i. **TB:** Includes persons referred for HIV testing because they have diagnosed TB (new or relapse). Refer to <u>TB STAT</u> for guidelines on data collection for TB. Individuals counted under TB_STAT who already knew their status should **not** be reported under HTS_TST. Individuals with presumptive TB and who receive HTS should be reported under Other PITC.
- j. Other PITC: This includes any other provider-initiated testing and counseling that is not captured in one of the other testing modalities listed above. For reporting purposes, this includes testing of patients triaged to other clinics within the OPD that see patients for routine/chronic care (i.e., eye, dental, dermatology, diabetes, etc.). This does not include patients seen in the OPD for emergency care or an STI. Those patients should be classified under the emergency and STI modalities, respectively.
- C. SNS (Social Network Strategies): Social network strategies are a set of distinct case- finding approaches that use individuals' high-risk network connections to refer individuals for HIV testing. These approaches, which include enhanced peer outreach approach (EPOA), leverage social, sexual, and drug- using relationships or behaviors to reach high risk and hidden individuals who may benefit from HIV testing that may otherwise not be captured under traditional testing modalities (e.g., VCT, PITC, or index testing). Programs that have used other modalities (e.g., VCT,

other community, index testing) to previously report SNS should now report individuals referred for HIV testing via a referral under the SNS modality. Individuals who agree to both Index testing and SNS should be carefully tracked to ensure accurate reporting. If a named contact elicited via the index testing process returns with an SNS coupon, the contact should be reported under index testing (either facility or community). For example, a newly diagnosed individual agrees to index testing services and shares information about Partner 1 and Partner 2. The provider also offers SNS and the index client agrees to recruit individuals in their network. Partner 2 returns to the testing site and has a coupon that is used for SNS. The provider would record Partner 2 as index testing, not SNS, since this is one of the contacts that the index client identified during the elicitationprocess. Note: if a site only conducts anonymous testing, the site should report the test as SNS if client returns with a coupon.

- D. VMMC: This modality includes HIV testing for males conducted as part of VMMC programs in both facility and mobile outreach programs. Testing is recommended through the VMMC program, although not mandatory. Refer to <u>VMMC CIRC</u> for guidelines on data collection for VMMC.
- E. VCT: Refers to a clinic specifically intended for HIV testing services that is co-located within a broader health care facility. This data can typically be found in the VCT register. This should not include testing of patients referred by providers from other clinical services within the facility (TB, ANC, Inpatient, emergency, etc.). Even though the actual test may be administered in the VCT clinic, report those individuals under the serviced delivery modality from which they were referred. This modality should not include testing of exposed partners and exposed family members of an index case, who should be reported under the Index disaggregate.

PEPFAR-support definition:

Standard definitions of DSD and TA-SDI apply.

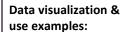
<u>For HTS services</u>, <u>direct service delivery includes</u>: ongoing procurement of critical HTS related commodities such as rapid HIV test kits or requisite materials (lancets, capillary tubes), samples and materials for proficiency testing, other HIV diagnostic commodities, or funding for salaries of HIV testing service providers including counselors, laboratory technicians, program managers, and/or community health workers. Staff who are responsible for the completeness and quality of routine patient records (paper or electronic) can be counted here; however, staff who exclusively fulfill MOH and donor reporting requirements cannot be counted.

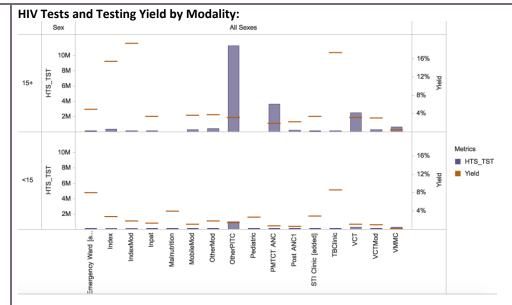
<u>For HTS services, ongoing support for service delivery improvement includes</u>: clinical mentoring/supportive supervision, HTS training, HTS guidance development, routine support of HTS M&E and reporting, or HIV test kits consumption forecasting and supply management.

Guiding narrative questions:

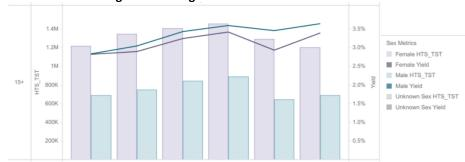
- 1. Please describe and/or specify any processes or data available for determining rates of retesting (not including verification testing), including maternal retesting and retesting for reengagement in HIV treatment services. Additionally,
- 2. Please describe and/or quantify (proportions retested prior to ART, concordance or discordance rates) verification testing occurring prior to ART initiation to minimize misdiagnosis.
- 3. Approximately what volume of testing reported under HTS_TST supports prevention programming*? And under which testing modality/ies is rapid diagnostic testing reported for the purpose(s) of prevention programming*?

*Testing for prevention differs from testing for case finding; see PEPFAR Guidance and Technical Considerations for additional details on HIV testing within prevention programs.

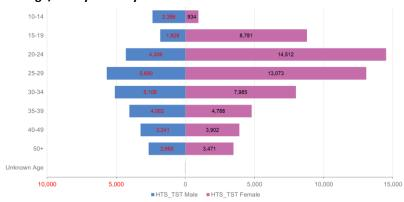


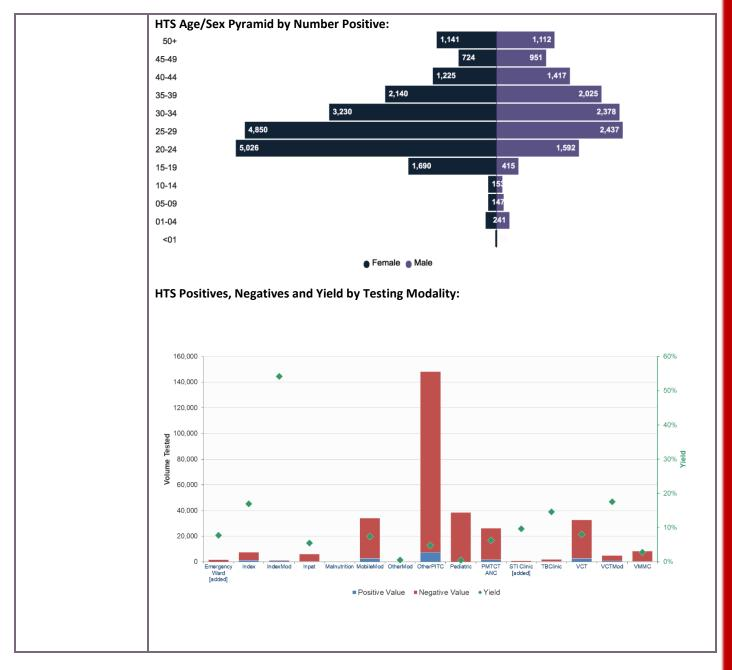


HIV Tests and Testing Yield Among Adult Men and Adult Women Over Time:



HTS Age/Sex Pyramid by Number Tested:





OVC_HIVST	TAT THE STATE OF T				
Description:	Percentage of orphans and vulnerable children (<18 and 18-20 years old) enrolled in the OVC Comprehensive program with HIV status reported to implementing partner.				
Numerator:	Data sources for this indicator include HIV test results that are self-reported by OVC (or their caregivers), results of HIV Risk Assessments conducted by implementing partners, registers, referral forms, client records, or other confidential case management and program monitoring tools that track those in treatment and care. Partners are strongly encouraged to confirm HIV and ART status through clinical record confirmation.				
Denominator:	Number of orphans and vulnerable children reported under the OVC_SERV "OVC Comprehensive" disaggregate (<18 years old and 18-20 years of age, active and graduated) Denominator is not collected again as part of this indicator, but is collected under the "OVC Comprehensive" disaggregate of OVC_SERV.				
Indicator changes (MER v2.6.1 to v2.7):	 Added age disaggregate to include participants 18-20 years of age to align with OVC_SERV indicator 				
Reporting level:	Facility & Community				
Reporting frequency:	Semi-Annually				
How to use:	Given the elevated risk of HIV infection among children affected by and vulnerable to HIV, it is imperative for PEPFAR implementing partners to monitor HIV status among OVC Comprehensive participants, to assess their risk of HIV infection, and to facilitate access and continuity of treatment for those who are living with HIV. When the implementing partner determines that the child is at risk of HIV infection, the program should refer children for testing and counseling services. When the implementing partner knows the HIV status, the program should ensure that the children are linked to appropriate care and treatment services as an essential element of quality case management. OVC programs should also play an important role in family-centered disclosure, for those who are living with HIV. The goal of monitoring OVC HIVSTAT is to increase the proportion of children in the OVC Comprehensive program with a known HIV status or for whom an HIV test is not required based on a risk assessment. • While OVC partners are encouraged to work with testing and clinical partners wherever possible to confirm HIV and ART status, this indicator is NOT intended to be an indicator of HIV tests performed or receipt of testing results, as these are measured elsewhere. • This indicator is NOT intended to imply that all OVC require an HIV test. OVC with known positive or negative status do not need to be tested. OVC with unknown HIV status should be assessed for risk, and if determined to be at risk, should be referred or otherwise supported, to access HTS. For younger children who are determined not to be at risk ("test not required based on risk assessment"), reassessment of risk will only be needed in cases where their risk situation changes (i.e., in cases of child sexual abuse). Older children whom the IP thinks may be sexually active should be assessed every reporting period. An HIV risk assessment should always occur prior to HIV testing to determine if a test is required. • Status disclosure to the implementing partner is				

- This indicator captures if implementing partners are tracking the HIV status of the OVC that they
 serve and enrollment in ART for those who are positive. Testing results for OVC who are referred
 for testing should be reported under HTS_TST based on the service delivery point where they are
 tested.
- This indicator also captures if implementing partners are tracking if the OVC that they serve who
 report to be living with HIV are successfully linked to and have continuity of treatment and care.
 ART treatment status should be recorded both at the time of enrollment as well as at regular
 intervals at least once during the reporting period.
- Since this is not a testing indicator, HIV positivity yield should NOT be calculated based onthis indicator. Yield calculations should only be made by testing partners.
- A helpful way to assess OVC_HIVSTAT performance is to create a "known status proxy" category of known status/risk (by combining those reported positive, negative, and those who have been risk assessed and found to not require a test) and compare this with the OVC_SERV <18 years of age or 18-20 years of age "OVC Comprehensive" disaggregates. These analyses encourage programs to actively follow-up on all instances of "HIV status unknown" by targeting instances of missing data, nondisclosure, and issues with reporting timing. The primary focus remains on OVC Comprehensive program participants <18 years of age, but the inclusion of participants 18-20 years of age analysis allows implementing partners to have a comprehensive understanding of the status of ALL the OVC in their programs.</p>
- This indicator is a subset of the <u>OVC_SERV</u> Comprehensive program. Only OVC who were reported under the OVC_SERV 0-20 years of age, excluding caregivers 18+ years of age, "OVC Comprehensive" disaggregate should be reported in the numerator for this indicator.
- In previous MER iterations, DREAMS participants who were reported under OVC_SERV were reported under OVC_HIVSTAT where feasible. With the denominator change to include only OVC Comprehensive program participants, DO NOT count non-Comprehensive (i.e. DREAMS or OVC Preventive) participants in the OVC_HIVSTAT numerator.
- In FY22, the age bands were introduced and aligned this indicator with TX_CURR, allowing for a more accurate assessment of proxy coverage calculations for OVC <15. However, TX_CURR proxy coverage has been underrepresenting coverage of OVC programs due to misalignment of OVC and TX indicators. The addition of the 18-20 age band also improves an OVC program's ability to more closely calculate the requested TX_CURR proxy coverage targets. Although a misalignment remains for participants 20 years of age, participants who are 18-19 years of age who were not previously captured in this calculated proxy coverage, are now included into the metric, better demonstrating the OU's program coverage.</p>

How to collect:

Data sources for this indicator include HIV test results that are either clinically confirmed or self-reported by OVC (or their caregivers), results of HIV Risk Assessments conducted by implementing partners, registers, referral forms, client records, or other confidential case management and program monitoring tools that track those in treatment and care. Per COP Guidance, OVC and Clinical IPs should work together as multi-disciplinary teams, including by developing memoranda of understanding (MOU) and data sharing agreements, to ensure that children in need of an HIV test and/or HIV treatment are appropriately served.

Implementation of the HIV risk assessment should be integrated into case management and on-going case monitoring, and should not be conducted separately, if possible. This will vary by partner and project. The partners should work out a timeline based on their experience of how long referral completion and status disclosure usually takes and factor that into their casemanagement processes.

Implementing partners will record the OVC's clinically confirmed or self-reported HIV status semi-annually.

Reporting Scenarios:

Q1: Daniel reports to the community health worker (CHW) that he is HIV-negative, but his last test was 2 years ago. Is Daniel still reported as "Negative," or as "No Status" and needs to be risk assessed?

A1: Based on their knowledge of the child from case management records, if the CHW believes that

the child has no risk of HIV infection (i.e., no one in the household is living with HIV, they are not exposed to violence, child is not sexually active yet) then getting another test done is not necessary and the CHW would report them as "Negative." This applies mainly to younger children under 12 years of age (depends on average age of sexual debut in the country). For adolescents, werecommend getting risk assessed if the test was not conducted in the reporting period.

In that same scenario, what if the CHW decides to administer the HIV Risk Assessment to Daniel and finds that an HIV test is not indicated? How should that be reported?

This should be reported as "Test Not Required Based on Risk Assessment" because once the CHW decides to conduct a risk assessment, this means that the child's status is in question and should be reported accordingly.

Q2: Elizabeth reports to the CHW that she is negative for HIV and had an HIV test within the past 6 months, but the CHW knows that she was recently exposed to something that could put her at high risk (e.g., GBV, sexually active). What should the CHW do?

A2: Because the CHW thinks that Elizabeth may be at risk of HIV infection, the CHW would conduct the risk assessment and she is no longer reported as "Reported HIV Negative." If found at risk (e.g., GBV exposure) then she should be referred for testing. If determined to be "Test Not Required Based on Risk Assessment" Elizabeth would be captured as "Test Not Required Based on Risk Assessment."

If she completes the testing within the reporting period and the caregiver is willing to disclose the result of the test, her response would be captured accordingly. If she is risk assessed and referred for testing, but her caregiver is not able/willing to complete the test or disclose the status within the reporting period, it is captured as "No HIV Status." Hopefully, by the following reporting period, the caregiver will have completed the referral and disclosed the child's status so it can be captured as positive or negative. It is understandable that the whole process from risk assessment to referral completion and disclosure may not becompleted within 6 months and there be movement from "No HIV Status" to "Reported HIV-Positive" or "Reported HIV-Negative" in future reporting periods.

Q3: What do we do when a caregiver refuses to disclose their status and the status of their child or refuses to complete an HIV test – even when the HIV risk screening tool indicates thattheir child is at high risk of HIV infection?

A3: A caregiver should never be forced to disclose their or their child's status, the results of anHIV test, or to complete an HIV test. HIV status and completion of an HIV test are not required for enrollment in an OVC program. If a child is believed to be at high risk of HIV and the caregiver is reluctant to disclose results or complete a test, OVC programs should attempt to facilitate a meeting with the caregiver, and persons specially trained on HIV disclosure. OVC programs may also consider enlisting the support of community members with whom the caregiver has greater trust. Until the client chooses to disclose test results, status under OVC_HIVSTAT should be recorded as "No HIV Status."

Q4: How do we report on HIV-exposed infants who are still too young to have had their final HIV status testing?

A4: Because HIV-exposed infants may be tested at multiple points prior to receiving a final HIV status, they should be counted as "no status" until such time that the clinic determines their final status as positive (infected) or negative (not infected). A note can be entered in DATIM in the narrative section indicating the number of children entered as "no status" that are HIV-exposed (i.e., infants during the reporting period who were of undetermined status). It is important for all HIV-exposed infants and their caregivers to be facilitated to make appointments deemed necessary by the clinic.

Q5: Jane is an 11-year-old AGYW enrolled in DREAMS, and one of the DREAMS services she receives is also an eligible OVC service. Therefore, she is captured under the OVC_SERV disaggregate, "DREAMS." If the implementing partner knows that Jane is HIV-negative, should Jane's HIV status be reported under OVC_HIVSTAT?

A5: No. Under the OVC_HIVSTAT definition, only participants enrolled in the OVC Comprehensive program should have their HIV status reported. Participants reported under the "DREAMS" or "OVC Preventive" OVC_SERV disaggregates should NOT be captured under OVC_HIVSTAT since the participants counted here are not enrolled in the OVC Comprehensive program.

Q6: Nelson is a 14-year-old who has just successfully completed one of the approved primary prevention of HIV and sexual violence curricula. He has disclosed to the course facilitator that he is living with HIV. Should his HIV status be reported under OVC_HIVSTAT?

A6: No. Only those children and adolescents who are enrolled in the OVC Comprehensive program are to have their HIV status reported under OVC_HIVSTAT. The course facilitator should check to ensure that the child is linked to a health facility and referred to the OVC Comprehensive program for an assessment to determine whether the child and his family need additional support from the OVC Program. If Nelson is enrolled in the OVC Comprehensive program in a future reporting period, then his HIV status would be reported under OVC_HIVSTAT.

How to review for data quality:

The OVC_HIVSTAT Total Numerator should equal the OVC_SERV 0-20 years of age "OVC Comprehensive" age disaggregates, including active and graduated. Review any site with the following reporting issues: (1) numerator greater than 100% of OVC_SERV 0-20 years of age "OVC Comprehensive" age disaggregates, and (2) very low coverage of OVC_HIVSTAT (defined as OVC_HIVSTAT numerator, divided by OVC_SERV 0-20 years of age "OVC Comprehensive" age disaggregates) which provides data on reporting of status.

Missing data should be documented under "HIV status unknown" or "Reported HIV-positive- Not currently receiving ART or ART status unknown." Potential reasons for missing data may include: (1) IP was not able to collect information from all caregivers of OVC_SERV 0-20 year old Comprehensive participants within the reporting period, or (2) IP was not able to locate all the caregivers of OVC_SERV 0-20 year old Comprehensive participants (e.g., relocated, migrant work).

Reported HIV-positive +
Reported HIV-negative +
HIV status unknown +

HIV test not required based on risk assessment

= 100%

Number of orphans and vulnerable children reported under the OVC_SERV "OVC Comprehensive" disaggregate

How to calculate annual total:

This is a snapshot indicator. Results are cumulative at each reporting period.

Disaggregations:	Numerator Disaggregations:			
	Disaggregate Groups	Disaggregates		
	Age/Sex/Status Type [Required]	 Reported HIV-positive to implementing partner Currently receiving ART, by: Unknown age F/M, <1 F/M, 1-4 F/M, 5-9 F/M, 10-14 F/M, 15-17 F/M, 18-20 F/M Not currently receiving ART or ART status unknown, by: Unknown age F/M, <1 F/M, 1-4 F/M, 5-9 F/M, 10-14 F/M, 15-17 F/M, 18-20 F/M 		

	17 F/M, 18-20 F/M Test not required based on risk assessment , by: Unknown age F/M, <1 F/M, 1-4 F/M, 5-9 F/M, 10-14 F/M, 15-17 F/M, 18-20 F/M No HIV status reported to the implementing partner (HIV status unknown), by: Unknown age F/M, <1 F/M, 1-4 F/M, 5-9 F/M, 10-14 F/M, 15-17 F/M, 18-20 F/M ominator Disaggregations:
Disaggregate Groups	Disaggregates

Disaggregate descriptions & definitions:

Age/Sex/Status Type Disaggregate Definitions:

See OVC SERV "OVC

Comprehensive" disaggregate."

All Status Type disaggregates noted below should be reported by fine age/sex band using the following options: Unknown age F/M, <1 F/M, 1-4 F/M, 5-9 F/M, 10-14 F/M, 15-17 F/M, 18-20 F/M

See OVC SERV "OVC Comprehensive" disaggregate.

- "Reported HIV-positive to IP" includes all OVC 0-20 years of age enrolled in the OVC Comprehensive program who are either clinically confirmed to be living with HIV and/or self-report to the IP that they are living with HIV based on an HIV test conducted during or prior to the reporting period (regardless of where the test occurred). All OVC in this category should be reported as "currently receiving ART" or "not currently receiving ART or ART Status Unknown." This also includes OVC 0-20 years of age who report that they are living with HIV based on an HIV test conducted during previous project reporting periods. OVC entered in either category as "Reported HIV-positive currently receiving ART" or "Reported HIV-positive not currently receiving ART or ART Status Unknown" in the previous reporting period should be followed in the current reporting period and their current ART treatment status noted. To be counted as "currently receiving ART," the IP should confirm at the last visit preceding the reporting month whether the response to the following questions is "yes" to ensure that this captures more than just initial linkage to care: Are you taking your ARV pills every day?
- "Reported HIV-negative to IP" includes OVC 0-20 years of age enrolled in the OVC Comprehensive program who are either clinically confirmed to be HIV-negative or self- report that they are HIV-negative to the IP based on an HIV test conducted during the reporting period (regardless of where the test occurred). For a child who reports multiple tests within the current period, use the most recent test. For OVC entered as "Reported HIV-negative to IP" in a previous reporting period if the IP believes the child's risk has not changed in the last 6 months, they should continue to report the child as HIV-negative during the current reporting period. However, if the IP believes that the child has recently been exposed to risk of HIV infection (e.g., sexual violence) or if an adolescent has become sexually active, then the IP should conduct an HIV risk assessment. Potential outcomes reported after the HIV risk assessment include (1) the child is tested and reported as HIV-positive and either currently receiving ART or not receiving ART or ART status unknown, or (2) the child is tested and reported as HIV-negative, (3) the child is reported as "No HIV Status reported to the IP", or (4) the child is reported as "Test not required based on risk assessment."
- "Test not required based on risk assessment" includes OVC 0-20 years of age enrolled in the OVC Comprehensive program who based on a risk assessment made by the implementing partner do not require a test during the reporting period (formerly known as test not indicated).
- "No HIV status reported to the IP" (HIV status unknown) includes all OVC 0-20 years of age enrolled in the OVC Comprehensive program who do not fit into the above categories andwho report to the IP that they do not know their HIV status or for whom HIV status is missing. Potential scenarios for reporting a child in this category include:
 - Final outcome not yet confirmed for HIV-exposed infants
 - Not yet assessed: Child enrolled in program, but not yet assessed for HIV risk.

- Refuse HIV assessment: Caregiver has been approached but did not agree to let the IP conduct a risk assessment on the child in the reporting period.
- At risk for HIV: Child has been assessed and is at risk for HIV, but caregiver has not yet taken child to be tested (including if they have refused testing referral or if they have accepted the referral but not yet completed the test).
- HIV referral completed: OVC has completed HIV test, but result is not available OR caregiver doesn't report results to IP in the reporting period.
- o Refuse report: Caregiver has been approached by IP but has not yet agreed to disclose whether the child has been tested and his/her current HIV status in the reporting period.
- Missing: No available data, including because an IP did not attempt to find out about a child's status.

IPs should aim to move a newly enrolled OVC with HIV Status Unknown through the assessment cascade within the reporting period. A newly enrolled child would initially be considered "HIV Status Unknown" until the child is risk assessed. If the OVC is found to not be at risk at present, the child will be noted as "Test not required based on risk assessment." If the OVC is found to be at risk, the child will be referred for HIV testing and then the program will work with the guardian to disclose the results until the child can be reported as "Reported HIV-Negative", "Reported HIV-Positive – currently on ART" or "Reported HIV-Positive – not currently on ART or ART status unknown."

For children reported as "HIV Status Unknown" in the previous reporting period, the IP should ensure that child is risk assessed, referred for testing if needed, and supported to disclose new test results. Children reported as "Test not required based on risk assessment" with no changes in their risk situation for the past 6 months, don't need to be reassessed. If the IP believes the child's risk situation has changed in the last 6 months, then the child should be reassessed by the implementing partner to determine whether testing is indicated and the results entered as outline above, and the child should receive appropriate follow-up.

PEPFAR-support definition:

Modifications to standard definition of DSD and TA-SDI related to eligible goods and services:

Provision of key staff or eligible goods/services for OVC participants receiving care and support services in the community includes: This can include funding of salaries (partial or full) for staff of the organization delivering the individual, small group or community level activity (e.g., psychosocial support, child protection services, education, etc.). Partial salary support may include stipends or incentives for volunteers/para-social workers or paying for transportation of those staff to the point of service delivery. For goods or services to be eligible, goods or services (e.g., bursaries, cash transfers, uniforms) can either be paid for out of the implementing partner's budget or be provided as a result of the IP's efforts to leverage and mobilize non-project resources. For example, an IP may help OVC program participants fill out and file forms necessary for the receipt of government provided cash transfers, social grants, or bursaries for which they are eligible. Given the focus on long-term local ownership, IPs are encouraged to mobilize goods and services whenever possible.

For care and support services, ongoing support for OVC service delivery for improvement includes: the development of activity-related curricula, education materials, etc., supportive supervision of volunteers, support for setting quality standards and/or ethical guidelines, and monitoring visits to assess the quality of the activity, including a home visit, a visit to a school to verify a child's attendance and progress in school, or observation of a child's participation in kids clubs.

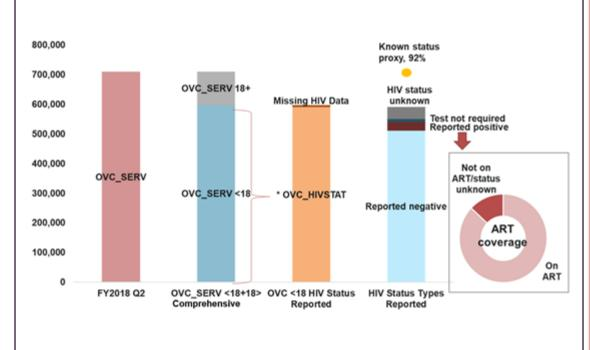
Guiding narrative questions:

- Please report the percentage of OVC comprehensive beneficiaries 0-20 years of age who have a clinically confirmed HIV status vs. a self-reported HIV status for both OVC_HIVSTAT_POS and OVC_HIVSTAT_NEG.
- 2. Please describe how OVC and clinical IPs are working together to responsibly share this information for clinical confirmation and jointly serving OVC participants. Include any challenges and what is being done to overcome these challenges.
- 3. If the sum of reported HIV-negative and reported HIV-positive and Test not required based on risk assessment is less than 90% of OVC_SERV 0-20 years of age "OVC Comprehensive" disaggregate, please explain why such a high proportion are being reported in the category of "HIV Status"

- Unknown" (i.e., the performance metric described in the "how to use" section). Are there certain partners that are struggling with reporting or understanding the disaggregates? How is the OU responding?
- 4. Please explain the breakdown of those reported under "HIV Status Unknown." What percentage of caregivers refused to disclose a child's HIV status? What percentage represents those who have been referred for testing but do not yet have results? What percentage represents missing data where an implementing partner failed to document the child's HIV status? What are the other reasons? Specifically, for the <1 year age band, please report the number who are HEI who have not yet received a final HIV status outcome.
- 5. For children reported as "Reported HIV-Positive not currently on ART or ART Status Unknown," what efforts are being undertaken in response? Are there certain partners with low ART coverage, why? Is this an issue related to community case management? Or are partners unable to collect timely confirmation of treatment status (i.e., missing)?

Data visualization & use examples:

OVC HIVSTAT Cascade:



PMTCT_EII	D				
Description:	Percentage of infants born to women living with HIV who received a sample collected for a virologic HIV test by 12 months of age				
Numerator:	Number of infants who had a virologic HIV test (sample collected) by 12 months of age during the reporting period	The numerator is a measure of sample collection for virologic testing. Age refers to age at specimen collection			
Denominator:	PMTCT STAT POS + HTS TST POS from the [PostANC1: Pregnancy/L&D] + [PostANC1: BF] modalities (see PMTCT_STAT & HTS_TST reference sheets)	Calculated indicator, sum of: PMTCT_STAT POS: (1) Newly Tested Positive, (2) Known Positive at entry (see PMTCT_STAT reference sheet for more details) and (3) HTS_TST_POS: [PostANC1: Pregnancy/L&D] + [PostANC1: BF] modalities (see HTS_TST_reference sheet for more details)			
Indicator changes (MER v2.6.1 to 2.7):	 The numerator will now capture any virologic HI just the first virologic test. Two disaggregates were added ("first test" and "Updated guiding narrative questions. 	V test (sample collected) by 12 months of age, not "second or more test").			
Reporting level:	Facility				
Reporting frequency:	Quarterly				
How to use:	This indicator measures the extent to which HIV-exposed infants receive a virologic HIV test to determine their HIV status by 12 months of age. The indicator is disaggregated by the age of the infant at the time of sample collection, specifically between birth and ≤2 months and between 2 and 12 months of age. It is also disaggregated by the number of tests that an infant has had, specifically, a first test or a second/subsequent test. Previously, this indicator only captured the first virologic test. Because there is ongoing exposure of infants to HIV throughout the duration of breastfeeding, this revised indicator will now capture all virologic tests collected by 12 months of age. Subsequent sample collected refers to the second or next sample collected in the infant testing cascade per the country's national algorithm (i.e., at 9 months for an infant who previously had a sample collected at 6 weeks or 4-6 weeks with a sample previously collected at birth). The 0 to ≤2 month and 2-12-month age periods are based on age at collection of sample, not on date of result return to the facility or caregiver. It is likely that at the time of reporting there will be samples that have been collected but for which no result is documented in the register or patient record. This percentage is a proxy measure, relying on PMTCT_STAT_POS + HTS_TST_POS [PostANC1: Pregnancy/L&D] + [PostANC1: BF] modalities as a proxy denominator for total number of HEI. Reviewing infants with a virologic test (N) against this proxy denominator should be done with caution;				
How to collect:	see assumptions and limitations in the data quality so This indicator should be collected from the clinical so records) to ensure unduplicated patient counting. HI' exposed infants and samples collected for virologic to electronic systems). If the standard report does not continue patient files should be used. Additional supporting in standard laboratory Information systems (i.e., DNA P systems); however, it will be important to ensure that with HIV receiving a confirmatory virologic HIV test reduced form of virologic testing is qualitative HIV DNA P blood spots (DBS), but this indicator also includes whe collection for testing should not be reported: (1) Server	V-exposed infant registers patient V-exposed infant registers should be used to count esting. (If available, information could come from contain all the required information, individual aformation for this indicator can be obtained from PCR or POC/near POC logbooks or electronic at repeat tests of the same sample or infants living esult are not included to avoid double counting. Ints up to 18 months of age. The most commonly PCR or nucleic acid testing ("NAT") using dried nole-blood samples. Three other types of sample			

those who have completed breastfeeding should not be reported in this indicator. (See HTS_TST for additional details). (2) Virologic tests conducted with the purpose of confirming the diagnosis of HIV, and (3) Virologic tests used for clinical monitoring of children on ART, such as viral load quantification.

Repeat samples collected from the same infant due to a quality issue, indeterminate result, or confirmation of a positive test should not be documented under PMTCT_EID.

The results of HIV infant virologic testing are collected under the PMTCT_HEI indicator. Please see the reference sheet for PMTCT_HEI for more information. Under PMTCT_EID, implementing partners should report on all infants whose samples were collected for a virologic test, even if no test result has been recorded in the patient record/register at the time of reporting. Comparison of PMTCT_EID with PMTCT_HEI will allow countries to track if there is a mismatch between samples collected and results returned. HIV status of infants at the end of the breastfeeding period and the outcomes of the PMTCT program are measured in PMTCT_FO.

Birth testing: If an infant receives a test at birth and again by 6 weeks, both tests should be reported into MER, classified as "first test" and "second or more test," respectively, under the ≤2 month disaggregate. It is important for countries with birth testing to develop tracking systems to ensure that all infants with a negative birth test receive the 4–6-week test and can adequately track testing of individual infants over time. By the first year of life, infants who receive birth testing may thus have one sample reported under "first test" (the birth test), and 2 samples reported under "second or more testing" (the 4–6 week test and the 9-month test).

How to review for data quality:

Infant testing coverage = (PMTCT_EID / PMTCT_STAT_POS + HTS_TST_POS from the [PostANC1: Pregnancy/L&D] + [PostANC1: BF] modalities) is a proxy calculation, relying on PMTCT_STAT_POS + HTS_TST_POS from the [PostANC1: Pregnancy/L&D] + [PostANC1: BF] modalities as a proxy denominator for the total number of HIV-exposed infants (HEI). Reviewing infants with a virologic test (N) against these denominator results should be done carefully—see assumptions and limitations below. Review of outlier percentages for testingcoverage by age band is recommended (e.g., review high and low outliers for 0-<2-month testing coverage disaggregate).

Assumption: The total number of pregnant and breastfeeding women living with HIV, and therefore HEI, does not significantly vary quarter by quarter. We would not expect all the women reported under PMTCT_STAT_POS to have given birth to the infants reported in the same quarter under PMTCT_EID. However, despite that time period mismatch, the assumption is that the total number of women living with HIV (estimated HEI) does not vary significantly quarter by quarter, so it is reasonable to compare infants tested to the PMTCT_STAT_POS & HTS_TST_POS PostANC1: Pregnancy/L&D and PostANC1: Breastfeeding denominator from the same reporting time period. However, as countries attempt to collect more patient-level data, some countries may track the number of infants expected to have a virologic test at a specific age through tracking estimated delivery dates, cohort monitoring, maternity registers, or through other means. Countries with the ability to track this information may choose to detail the expected number of infants in a quarter and the source of the data in the MER narrative section for this indicator. Additionally, some infants may present for virologic testing whose mother may not have been previously seen at that site (no prior PMTCT services). Countries may also choose to report information about these infants in the narrative, as their mother would not have been included in PMTCT_EID denominator.

PMTCT_EID total numerator is defined as the total number of infants who had a first sample collected for a virologic HIV test (0-≤2 months and 2-12 months). PMTCT_EID total numerator should NOT exceed the PMTCT_EID denominator.

For historical trend analyses, first test, 0-≤2 months disaggregate, may be compared to prior year PMTCT_EID results. Some countries may see variations depending on whether birth and/or 4-6week testing was previously reported into PMTCT_EID under MER 2.6.

In countries that perform birth testing on all infants with the next test at 4–6 weeks, the country should aim to achieve 95% EID coverage for the second or more test, $0-\le 2$ month disaggregate. In countries that perform birth testing on high-risk infants only, EID coverage for the first test, $0-\le 2$ month

	disaggregate, may reach 100% coverage, representing both infants receiving a birth test and 4–6-week test. Countries in this situation may include in their narrative how birth testing may impact the interpretation of EID coverage, and what estimated proportion of the PMTCT_EID first test disaggregate total is from birth testing.				
How to calculate annual total:	Sum total numerator results across quarters, reflecting first sample collected for a virologic HIV test.				
Disaggregations:	Numerator Disaggregations:				
	Disaggregate Groups Disaggregates				
	Infant Test by Age at Sample Collection [Required]	 First test: Infants who had a first sample collected for a virologic HIV test between birth and less than or equal to 2 months of age (0-≤2 months) Infants who had a first sample collected for a virologic HIV test between 2 and 12 months of age. Second test or more: Infants with at least a second sample collected for a virologic HIV test between birth and less than or equal to 2 months of age (0-≤2 months) Infants with at least a second sample collected for a 			
		virologic HIV test between 2 and 12 months of age.			
		Denominator Disaggregations:			
	Disaggregate Groups	Disaggregates			
	N/A	See PMTCT_STAT and HTS_TST: ANC1 + PostANC1 (Pregnancy/L&D) + Post ANC1 (Breastfeeding)			
Disaggregate descriptions & definitions:	 Infant Test by Age at Sample Collection: For the numerator to be calculated, implementing partners are required to report: Infants who had a first sample collected for a virologic HIV test between birth and 2 months of age (0-≤2 months, or 0-60 days): Age at the time the sample is collected should be reported. Infants who had a first sample collected for a virologic HIV test between 2 and 12 months (61-365 days) of age: Age at the time the sample is collected should be reported. Infants with at least a second sample collected for a virologic HIV test between birth and ≤2 months of age (0-≤2 months, or 0-60 days): Age at the time the sample is collected should be reported. Infants with at least a second sample collected for a virologic HIV test between 2 and 12 months (61-365 days) of age: Age at the time the sample is collected should be reported. Age: The definition of data collection ≤2 months EID is defined as 0-60 days. 2-12 months EID is defined 				
	as 61-365 days to prevent double co by 2 months of age.	unting of HIV-exposed infants who have a sample collected for EID			
PEPFAR-support definition:	infant prophylaxis, lab commodities, Ongoing support for PMTCT service providers, clinical mentoring and superinfrastructure/renovation of facilitie	or funding for salaries of health care workers. delivery improvement includes: training of PMTCT service opportive supervision of PTMCT service stes, s, support for PMTCT service data collection, reporting, data pport, ARV consumption forecasting and supply management,			
		patients, supporting patient follow-up/ continuity of treatment,			

Guiding narrative questions:

- 1. Provide context for low EID testing coverage by geographic area or partner/implementing mechanism, including any planned activities/remedial actions. For example, PMTCT_EID is lower than previous quarters due to a stock out of DBS reagent.
- 2. Provide context for ability of programs to collect virologic samples for infants at different time points in the first year of life (e.g. birth, 4-6 weeks, and 9 months).

PMTCT_FO					
Description:	Percentage of final outcomes among HIV-exposed in	nfants registered in a birth cohort			
Numerator:	Number of HIV-exposed infants with a documented outcome by 18 months of age disaggregated by outcome type. (Note: Collection of 18-month visit outcomes is recommended at 24 months of age, see additional explanation to the right.)	Calculated indicator in DATIM, sum of: HIV-infected, HIV-uninfected, HIV-final status unknown, died without status known. It is recommended to wait to collect the 18 month visit outcomes until the patient is 24 months of age for the following reasons: (1) this allows for children who present several months late to their 18-month visit to be included in the numerator and (2) cohort reporting is easiest when monthly reporting by facilities is used and where the birth month and the reporting month are the same calendar month (i.e., for infants born in January 2012, their 24-month reporting month would be January 2014, rather than using the 18-month reporting month of July 2013).			
Denominator:	Number of HIV-exposed infants who were born 24 months prior to the reporting period and registered in the birth cohort.	Only those HIV-exposed infants, registered in the birth cohort at any time between 0 and 18 months of age (including transfers-ins), who were born 24 months prior to the reporting period are included in the denominator.			
Indicator changes (MER v2.6.1 to v2.7):	Revised "How to use" section.				
Reporting level:	Facility				
Reporting frequency:	Annually				
How to use:	In settings where national guidelines support breastfeeding of HIV-exposed infants, antibody testing of all HIV-exposed children, at 18 months of age and/or 3 months after cessation of breastfeeding, whichever is later, is recommended to determine final HIV status ('final outcome'/FO) of HIV-exposed children. To accomplish this goal, it is recommended to identify infants at birth or at the first infant follow-up visit and track them through the end ofthe breastfeeding period. This indicator measures progress toward ensuring that all infants born to women living with HIV have an outcome documented. In settings where a mother- infant register is utilized and/or it is common practice for women living with HIV to breastfeed less than or more than 18 months please describe in the narrative the final outcome time point.				
How to collect:	narrative the final outcome time point. To report on this indicator PEPFAR-supported sites would ideally use registers or facility held cards for HIV-exposed infants that collect longitudinal information on follow-up and are organized by birth month of infants. This methodology is referred to as birth cohort reporting. Two examples of birth cohort reporting: 1. In Kenya, this indicator was first piloted by PEPFAR and the Ministry of Health in Western Kenya and is currently integrated into the national HIV summary reporting tool. Data from the facility HIV-exposed infant longitudinal follow-up register, which organizes infants by birth-month cohorts, are aggregated into a report summarizing outcomes for infants reaching 24 months of age during each month. 2. In Malawi, clinic staff complete monthly follow up reporting forms as part of the national quarterly supervision visits using data collected directly from cards of HIV-exposed infants, which are kept in a binder that is organized by birth month (no register of HIV-exposed children is used).				

		As an example, for those infants born in FY 2018, the outcomes would be reported in FY 2020. FY 2020 (Report results for the entire 12-month reporting period for these indicators at													
	FY 2020	(Repo	rt resu	lts for tl			nonth r orting		ig perio	d for th	nese ir	ndicator	s at		
	Reporting Month (FY18)	OCT	NOV	DEC	JAN	FEB	MAR	APR	MAY	JUN	JUL	AUG	SEP		
	Birth	↓ OCT	↓ NOV	↓ DEC	↓ JAN	↓ FEB	↓ MAR	↓ APR	↓ MAY	↓ JUN	↓ JUL	↓ AUG	↓ SEP		
	Month (FY20)	001	1101	BEG	0/414	125	WIZATA	ALIX	WIZT	0014	002	AGG	OLI		
	Both appro exposed inf (denominat	ants re					-		-	-	-			f HIV-	
How to review for data quality:	By design, the numerator should equal the denominator because "unknown" is an outcome type. This allows for facilities to check that all HIV-exposed infants have an outcome assigned to them during the reporting process.														
How to calculate annual total:	N/A. Data i	s repor	ted on	y once	annua	illy at C)4.								
Disaggregations:					N	umera	tor Dis	aggreg	ations						
	Disag	ggregat	e Grou	ps					Dis	aggre	gates				
	Outcome T	ype			•		infecte								
	[Required]				:		uninfe		nknowi	n					
									us knov						
					De				gation						
Disaggregate Groups Disaggre				aggre	gates										
	N/A				N	/A									
Disaggregate	Outcome T	ype:			1 1	-									
descriptions &															
definitions:	 For the numerator to be calculated, implementing partners are required to report: HIV-infected: Number of HIV-exposed infants identified as HIV-infected at any point during follow-up. HIV-infected includes infants and children with diagnostic virologic or serologic confirmation of HIV-infection (DNA PCR before 18 months; rapid test at 18 months) and those with a presumptive HIV diagnosis where DNA PCR is not available. Site should also maintain data on HIV infected infants and whether they are linked or not linked to ART services, or whether they have no information on patient linkage to ART programs. HIV-uninfected: Number of HIV-exposed infants with a negative 18-month antibody test documented. Based on national guidelines, countries should determine if "HIV- uninfected" includes infants with a documented negative antibody test that was done at least 3 months after cessation of breastfeeding but before 18 months of age. HIV final status unknown: Sum of the following disaggregates (not reported in DATIM but should 														
	they h HIV-ui docun includ cessat HIV fir	ninfectonented es infaction of I	ed: Nur Based hts witl breastf us unkr	mber of on nath a doc eeding	f HIV-e ional g ument but be Sum of	exposed guideling ed neg efore 1	d infant nes, cou ative a 3 mont	ts with untries ntibod hs of a	a nega should y test t ge.	tive 18 I deter hat wa	mine i Is don	f "HIV- e at lea:	uninfed st 3 mc	et eted" nths after	

	Every infant in a given cohort should be assigned one outcome only.					
PEPFAR-support	Standard definition of DSD and TA-SDI used.					
definition:						
	<u>Provision of key staff or commodities for PMTCT include:</u> commodities such as test kits, ARVs, lab					
	commodities, or funding for salaries of health care workers.					
	Ongoing support for PMTCT service delivery improvement includes: training of PMTCT service					
	providers, clinical mentoring and supportive supervision of PTMCT service sites,					
	infrastructure/renovation of facilities, support for PMTCT service data collection, reporting, data					
	quality, QI/QA of PMTCT services support, ARV consumption forecasting and supply management,					
	support of lab clinical monitoring of patients, supporting patient follow-up/ continuity of treatment,					
	support of mother mentoring programs.					
Guiding narrative	1. Provide context for PMTCT_FO results (e.g., PMTCT_FO not equal to 100%, low or high rate of HIV-					
questions:	uninfected infants) and describe how this data being use for program management?					
	2. Provide context on:					
	The status of birth cohort monitoring in your operating unit, geographic area or					
	partner/implementing mechanism, including any planned activities.					
	The data source used for reporting, and any key information about data quality thatis					
	important for interpretation of results (see MER reference sheet for examples).					
	The number and proportion of PEPFAR-supported PMTCT sites implementing cohort The number and proportion of PEPFAR-supported PMTCT sites implementing cohort The number and proportion of PEPFAR-supported PMTCT sites implementing cohort The number and proportion of PEPFAR-supported PMTCT sites implementing cohort					
	monitoring and able to (1) report on PMTCT_FO and (2) longitudinally track mothers to assess continuity of treatment/viral suppression.					
	3. Provide context on trends for the proportion of infants with an unknown outcome (the sum of					
	"unknown" plus "died" over time. Has this increased or decreased? What approaches are being					
	implemented to reduce the proportion of infants with unknown ("unknown" + "died") status?					
Data visualization &	Proportion of Results From Each Final Outcome Status:					
use examples:						
	● HIV-uninfected ■ HIV-final status unknown					
	HIV-uninfected 85.5% HIV-infected					
	Other Outcomes: Died					

PMTCT_HE	(including PMTCT_HEI_POS)			
Description:	Number of HIV-exposed infants, with a virologic HIV to diagnostic sample was collected by 12 months of age			
Numerator:	Number of HIV-exposed infants with a virologic HIV test result returned in the reporting period, whose diagnostic sample was collected by 12 months of age.	This indicator includes negative results and the first positive test (excludes confirmatory testing). It includes 3 required sets of disaggregations: (1) disaggregation by result outcome (positive or negative), (2) disaggregation by age based on the infant's age at specimen collection for virologic testing; (3) Confirmation of ART initiation, also disaggregated by age at specimen collection.		
Denominator:	N/A			
Indicator changes (MER v2.6.1 to 2.7):	 This indicator now documents infants with a viro Added new disaggregates to report on positive a result. Updated guiding narrative questions. 	ological HIV test results returned. nd negative infants with a negative or positive test		
Reporting level:	Facility			
Reporting frequency:	Quarterly			
How to use:	This indicator measures the number of HIV-exposed infants, with a test result returned in a reporting period, disaggregated by test outcome (positive or negative), age at sample collection, and ART initiation status. Identification is by virologic HIV testing: DNA PCR testing of dried blood spots (DBS) or whole-blood samples analyzed by high-throughput conventional or point of care (POC) platforms. Infants are defined as a child aged between 0 days (newborn) and 12 months of age, and age disaggregation is based on the infant age at the time of sample collection. The infant age reported should not be based on how old the infant was when the result was available to the site but when the sample was collected. This indicator can include infants identified as HIV-uninfected (negative) or HIV-infected (positive) on any virologic test by 12 months of age. Infants may be HIV-uninfected on their first virologic test, but at a later age acquire HIV and be identified as HIV-infected through a second or subsequent testing, and they should be counted in this indicator if they were aged 0–12 months at the time of second or subsequent sample collection. Confirmatory testing (collection of a second sample for repeat virologic testing after the first virologic test is positive) and indeterminate results are excluded. Positive Infants and Linkage to ART: PMTCT_HEI will be used to track how many infants living with HIV are identified in a reporting period, and the "ART initiation confirmed" disaggregate can be compared to PMTCT_HEI_POS to describe rates of linkage to ART for infants living with HIV (PMTCT_HEI_POS_ART / PMTCT_HEI_POS to describe rates of linkage to ART for infants living with HIV (PMTCT_HEI_POS_ART on the proportion of infants living with HIV confirmed as initiating ART can be used to help identify sites with potential successes or challenges in documentation, linkage, and/or initiation of infants living with HIV. Comparison to TX_NEW Age <1 Year: The disaggregate for PMTCT_HEI_POS infants confirmed as initiati			

section on "How to review for data quality."

Proxy Positivity: Proxy positivity is best calculated using age disaggregates (0-≤2 months and 2-12 months) for PMTCT_HEI_POS, divided by the sum of PMTCT_HEI_POS + PMTCT_HEI_NEG using the same age disaggregates. Summing multiple quarters of data is recommended, as quarter-specific comparisons may provide a less accurate proxy.

A rough proxy calculation for results returned: PMTCT_HEI_POS + PMTCT_HEI_NEG total numerator (results returned) can be compared with PMTCT_EID (samples collected) in the same quarter to understand the proportion of all samples collected that have been returned. At the site level, this analysis can prompt action if there is a mismatch between sample collection (PMTCT_EID) and results returned (PMTCT_HEI_POS + PMTCT_HEI_NEG). Mismatches between samples collected and returned or drops in results returned only should warrant additional evaluation. Mismatches might also be due to multiple samples per infant in the PMTCT_HEI numerator or results taken near the end of a reporting period.

It is also important to note that infants reported under HEI may not be exactly the same as infants reported through PMTCT_EID in the quarterly time period due to turnaround times that may extend from one quarter to another. Also, samples that have been collected but have data quality or indeterminate results will not be reported in PMTCT_HEI, which only includes positive and negative test results. Additionally, PMTCT_EID is limited to infants with a first virologic test sample collected during the reporting period; whereas PMTCT_HEI includes infants whose result was returned during the reporting period, but their sample could have been collected in the prior period.

Birth cohort monitoring: HIV status of infants at the end of the breastfeeding period and the outcomes of the PMTCT program are measured in the PMTCT Final Outcome indicator, PMTCT FO.

Limitations and Considerations:

- This indicator does not collect the number of infants whose test result is unknown, including those
 infants with unresolved indeterminate tests. As such, "percent unknown" cannot be calculated
 through the MER indicator, though it is still an important metric for program monitoring. Notifying
 caregivers of infant test results remains important.
- The infants reported as tested under the revised PMTCT_EID indicator are not necessarily the same infants whose positive results would be reported under the PMTCT_HEI positive infant disaggregate in the same quarter.
- In MER, there is no way to report that an infant is linked in a quarter different from when the infant received the diagnosis. PMTCT_HEI_POS_ART is a disaggregate of PMTCT_HEI_POS, meaning that the ART status of an infant must be reported in the same quarter in which the infant is reported in HEI_POS. It is important for countries to track infant linkage and ensure that all infants are initiated on treatment as soon as possible, even if it cannot be reported in MER.

How to collect:

This indicator should be collected from the clinical source (i.e., HIV-exposed infant registers or patient records) to ensure unduplicated patient counting and patient care. HIV-exposed infant registers should be used to count infants whose results were returned in the reporting period and the age at the time of sample collection. (If available, information could come from electronic systems). If the standard report does not contain all the required information, individual patient files should be used.

Additional supporting information for this indicator can be obtained from standard laboratory information systems (i.e., DNA PCR or POC/near POC logbooks or electronic systems); however, it will be important to ensure that repeat tests of the same sample or HIV-infected infants receiving a confirmatory virologic HIV test result are not counted twice. Indeterminate test results should not be included. Please note that PMTCT_HEI_POS should include all HIV-positive infants identified at the facility in the quarter, regardless of entry point (i.e., not just those identified through the PMTCT entry point). Therefore, a PMTCT clinic may need to compile testing data from other entry points at the facility (e.g., inpatient wards, malnutrition program) to report accurately and completely on this indicator.

Only HIV-exposed infants receiving a positive or negative result returned from a virologic HIV test on a sample collected when they were between ages 0 through 12 months should be included in this indicator. In certain circumstances, some infants may have 2 results returned in the same quarter (e.g., first and subsequent tests). Only the most recent test should be captured for this indicator if the infant was still aged 12 months or less at the time of sample collection.

Infants who initially were identified negative from a first virologic test but who were later identified as HIV-infected after a later virologic test should be included, if the infant was still aged 12 months or less at the time of sample collection. Identification is by virologic HIV testing: DNA PCR testing of dried blood spots (DBS) or whole-blood samples analyzed by high-throughput conventional or point of care (POC) platforms. Serologic testing or "rapid" testing cannot diagnose HIV infection in an infant, so infants with a positive serologic test result and no virologic test result should NOT be included; however, infants with a positive serologic test and a negative or positive virologic test result with sample collected by 12 months of age should be included and reflect the result of the virologic test.

The numerator is divided into HIV-exposed infants who had their diagnostic sample collected for virologic testing between birth and ≤2 months of age and those whose diagnostic sample was collected between 2 and 12 months of age. The 0–≤2 month and 2–12-month time periods are based on <u>age at sample collection</u> for virologic HIV testing, not on date of result available to the facility or caregiver. HIV-exposed infants with a negative or positive test result should be reported in the quarterly time period in which they are identified, even if the sample was collected/sent in the previous quarter; their age should be reported by age at the time of collection of the sample that produced the negative or positive result, and not the age when the result was available to the site.

<u>Example scenario to clarify time period and age:</u> An infant has a DBS collected in quarter 3, aged 11 months. Due to long turnaround times, the positive result returns to the site in quarter 4 and staff now identify him/her as HIV-infected at 13 months old. This infant should be counted in quarter 4 as HIV-infected, and his/her age should be reported as 11 months (2–12 months age band).

ART Initiation: An additional disaggregate of the numerator is that an infant living with HIV is confirmed as having initiated ART. An infant living with HIV reported as "ART initiation confirmed" should have documentation of an ART regimen in their record. An infant living with HIV whose record includes documentation of "referred to ART" or an ART clinic number without evidence of receipt of an ART regimen should not be reported as "ART initiation confirmed." ART does **not** include infant ARV prophylaxis regimens for PMTCT. An infant should only be included in the initiated ART disaggregate if the infant initiated ART in the same quarter as the result was received at the facility.

How to review for data quality:

PMTCT_HEI total numerator = PMTCT_HEI_POS (sum of results returned for 0 to \leq 2 months and 2-12 months disaggregates) + PMTCT_HEI_NEG (sum of results returned for 0 to \leq 2 months and 2-12 months disaggregates).

Linkage and ART Initiation:

- Compare the PMTCT_HEI_POS ART initiation confirmed (disaggregate) to the PMTCT_ HEI_POS disaggregate to calculate linkage to ART. Significantly <100% or >100% linkage of HIVinfected infants to ART may reflect referrals to different sites, program weakness, or poor data quality and requires review to confirm.
- TX_NEW comparison: HEI_POS_ART disaggregate is expected to be close in value to TX_NEW age <1; however, some discrepancies could be expected and significant discrepancies should be reviewed to confirm. These values may differ in part because the age disaggregate definitions for these indicators differs. TX_NEW age is based on age at ART initiation, while PMTCT_HEI_POS is based on age at virologic sample collection.
 - Scenario: An infant's virologic sample was collected when the infant was 11 months old near the end of Q1. The infant's positive result was available to the site in Q2 and she started ART in Q2 at 13 months of age. Under PMTCT_HEI_POS in Q2, she would be reported as "Positive, ART initiation confirmed, age 2-12mo;" however, under

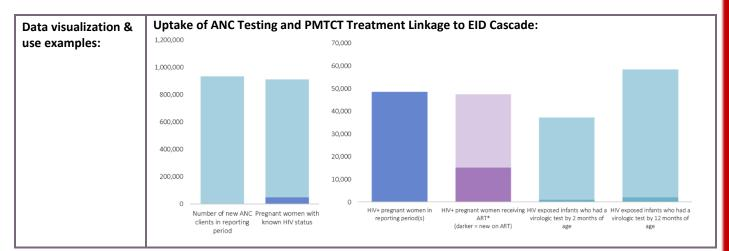
	TX_NEW in Q2 she would be reported in the 1-9-year age group.				
How to calculate annual total:	Sum results across quarters.				
Disaggregations:		Numerator Disaggregations:			
	Disaggregate Groups	Disaggregates			
	Infant age at virologic sample collection and result returned [Required] Result returned, Positive,	 Negative, 0 to ≤2 months Negative, 2 to 12 months Positive, 0 to ≤2 months Positive, 2 to 12 months Positive, confirmed initiated ART, 0-2 months of age 			
	confirmed initiated ART by age at virologic sample collection [Required]	Positive, confirmed initiated ART, 2-12 months			
		Denominator Disaggregations:			
	Disaggregate Groups	Disaggregates			
	N/A	N/A ic sample collection for negative infants: For the numerator to be			
Disaggregate descriptions & definitions:	 calculated, implementing partners a HIV-exposed negative infar sample collection: 0-≤2 modays). These values will aud 	re required to report: ts identified in a quarter, disaggregated by the age at time of onths of age (0-60 days), or between 2-12 months of age (61-365			
	 calculated, implementing partners are required to report: HIV-infected infants identified in a quarter, disaggregated by the age at time of sample collection: 0-≤2 months of age (0-60 days), or between 2-12 months of age (61-365 days). These values will auto-sum to the numerator. 				
	 Description of positive, confirmed initiated ART by age at virologic sample collection: Implementing partners are required to note infants living with HIV, disaggregated by age 0-≤2months and between 2-12 months, who are confirmed as initiating ART by:				
		n ≤2 months EID is defined as 0-60 days. 2-12 months EID is defined punting of HIV-exposed infants who have a sample collected for EID			
PEPFAR-support	Standard definition of DSD and TA-S	SDI used.			
definition:	but not limited to DBS bundles or co	es for PMTCT includes: commodities such as test kits (e.g., including ollection kit, POC/near POC sample collection kits and testing ohylaxis, lab commodities; or funding for salaries of health care			
	providers, clinical mentoring and su infrastructure/renovation of facilitie quality, QI/QA of PMTCT services su	delivery improvement includes: training of PMTCT service pportive supervision of PTMCT service sites, es, support for PMTCT service data collection, reporting, data upport, ARV consumption forecasting and supply management, patients, supporting patient follow-up/ continuity of treatment, ams.			

Guiding narrative questions:

- 1. Describe the data source used for reporting on this indicator, and any key information about data quality that is important for interpretation of quantitative results.
- 2. Linkage: (PMTCT_HEI_POS confirmed initiated ART (disaggregation) / PMTCT_HEI_POS disaggregate). Please describe rates of linkage of positive infants (including young infants, ages 0-≤2 months based on age of virologic sample collection) by subnational area. Please provide context for areas with low linkage rates, and describe activities aimed at improving infant ART initiation.
- 3. Please describe the proportion of positive and negative results returned in a quarter (including young infants 0-≤2 months) by subnational area. Please provide context for areas with low results returned rates, and detail activities to improve results return.

PMTCT_ST	AT (including PMTCT_STAT_POS)		
Description:	Percentage of pregnant women with known HIV status at antenatal care (includes those who already knew their HIV status prior to ANC)		
Numerator:	Number of pregnant women with known HIV status at first antenatal care visit (ANC1) (includes those who already knew their HIV status prior to ANC1)	The numerator is the sum of the following 2 data elements: 1. The number of women with a previously known HIV status (both known HIV-positive and known negative) attending their first ANC visit (ANC1) for a new pregnancy over the last reporting period. 2. The number of women attending ANC1 who were tested for HIV and received results	
Denominator:	Number of new ANC clients in reporting period	N/A	
Indicator changes (MER v2.6.1 to v2.7):	None		
Reporting level:	Facility	Facility	
Reporting frequency:	Quarterly		
How to use:	Track progress toward ensuring that all pregnant women who attend PEPFAR-supported antenatal care (ANC) know their HIV status and those newly testing positive are initiated on ART.		
How to collect:	care (ANC) know their HIV status and those newly testing positive are initiated on ART. The data source is the ANC register. There is a risk of double counting as a pregnant woman could be tested multiple times during one pregnancy; therefore, partners should ensure a data collection and reporting system is in place to minimize double counting, including a longitudinal ANC register (meaning a register that is able to record all information about one pregnancy in one location, with rows or columns that allow for recording information on multiple visits during that pregnancy). Subsequent testing during pregnancy and breastfeeding should be counted in the respective HTS modalities: Post ANC1: Pregnancy/L&D and Post ANC1: Breastfeeding. There is also a risk of undercounting if those women who already knew their HIV status prior to attending ANC are not documented; therefore, the ANC register should at a minimum document both "previously known positive" and "newly tested positive." It may be appropriate to report "Known Negative" women under the "Recent Negative" disaggregate if national guidelines do not require retesting women known to be HIV-negative (often women tested in the last 3 month; however, exact timing depends on local guidelines). See disaggregate definitions below for additional information. Women reported under the "Newly Tested Positive" and "New Negative" disaggregations will autopopulate the HTS_TST ANC1 modality. Women who are tested later in pregnancy, during L&D, and/or during breastfeeding should be reported under the respective HTS modalities: Post		
How to review for data quality:	PMTCT_STAT should never be above 100% at a site, and therefore review of the method of data collection and correction of any errors at sites with greater than 100% coverage is important o ensuring data quality for this indicator. Retesting of HIV-negative women during pregnancy, at L&D, and through the postpartumperiod is an important program strategy and is collected under the respective HTS modalities: Post ANC1: Pregnancy/L&D and Post ANC1: Breastfeeding. Please see the HTS TST reference sheet for more		
	information on collecting this information.		

How to calculate annual total:	Assuming site level records avoid double counting (as described above) across the annual reporting cycle, sum numerator and denominator across all reporting periods for the annual result.		
Disaggregations:	Numerator Disaggregations:		
	Disaggregate Groups	Disaggregates	
	Status and Age [Required] <u>Underlined portions auto-populate into the PMTCT (ANC1-ONLY) HTS TST modality.</u>	 Known Positives: <10, 10-14, 15-19, 20-24, 25-29, 30-34, 35-39, 40-44, 45-49, 50+, Unknown Age Newly Tested Positives: <10, 10-14, 15-19, 20-24, 25-29, 30-34, 35-39, 40-44, 45-49, 50+, Unknown Age New Negatives: <10, 10-14, 15-19, 20-24, 25-29, 30-34, 35-39, 40-44, 45-49, 50+, Unknown Age Recent Negatives at Entry: <10, 10-14, 15-19, 20-24, 25-29, 30-34, 35-39, 40-44, 45-49, 50+, Unknown Age 	
	Denominator Disaggregations:		
	Disaggregate Groups	Disaggregates	
	Age [Required]	<10, 10-14, 15-19, 20-24, 25-29, 30-34, 35-39, 40-44, 45-49, 50+, Unknown Age	
Disaggregate descriptions & definitions:	 Status and Age: Known Positive at entry: Number of pregnant women attending ANC for a new pregnancy who were tested and confirmed HIV-positive at any point prior to the current pregnancy should be reported as known positive at entry. Pregnant women with known HIV status attending ANC for a new pregnancy may not need retesting if they are already on ART, or they may be required to be retested prior to initiating ART based on national guidelines. Known positives who are re-tested and confirmed to be HIV positiveprior to initiating ART should still be documented as known positive at entry. Newly Tested Positive: The number of women attending ANC1 who were tested for HIV and received a positive result. Women who tested negative prior to this pregnancyand are tested again at ANC1 for this new pregnancy should be counted in this indicator. New Negative: The number of women attending ANC1 who were tested for HIV and received a negative result. Women who tested negative prior to this pregnancy and aretested again at ANC1 should be counted in this indicator. Recent Negative at Entry: Number of pregnant women attending ANC for a new pregnancy who recently tested HIV-negative and are not eligible – according to country clinical guidelines - for another HIV test at ANC1. For example, women who tested negative within 3 months of attending ANC1 may not be recommended for testing per country clinical guidelines. This is expected to be a less utilized disaggregate. 		
PEPFAR-support definition:	Standard definition of DSD and TA-SDI used. Provision of key staff or commodities for PMTCT includes: commodities such as test kits, ARVs, lab commodities, or funding for salaries of health care workers. Ongoing support for PMTCT service delivery improvement includes: training of PMTCT service providers, clinical mentoring and supportive supervision of PTMCT service sites,		
Guiding narrative	infrastructure/renovation of facilities, support for PMTCT service data collection, reporting, data quality, QI/QA of PMTCT services support, ARV consumption forecasting and supply management, support of lab clinical monitoring of patients, supporting patient follow-up/ continuity of treatment, support of mother mentoring programs. 1. Provide context for poor performance in PMTCT_STAT coverage (Numerator/Denominator = STAT		
questions:	coverage) by geographic area, age, or partner/implementing mechanism, including any planned activities/remedial actions. 2. For areas where age disaggregates are NOT completely reported, describe challenges for collecting and/or plan and timeline for collection.		



Description:	Percentage of new and relapsed TB cases	with docum	nented HIV status
Numerator:	Number of new and relapsed TB cases wit documented HIV status, during the report	h	The numerator can be generated by counting the number of new and relapsed TB cases with documented HIV test results during the reporting period.
Denominator:	Total number of new and relapsed TB case the reporting period	es, during	The denominator can be generated by counting the number of new and relapsed TB cases during the reporting period.
Indicator changes (MER v2.6.1 to v2.7):	Added a new numerator disaggregate "Recently Tested Negatives" to better account for HIV testing coverage among various sub-groups among individuals with TB disease.		
Reporting level:	Facility		
Reporting frequency:	Quarterly		
How to use:	This indicator measures the performance of the TB program in ensuring that TB cases know their HIV status.		
How to review for data quality:	The numerator and denominator can be obtained from basic management unit TB registers as well as additional data collection sources (i.e., HIV testing registers) that may contain relevant information (i.e., HIV test results, enrollment in HIV care programs). Programs should modify the register as needed to easily capture this information (<1 F, <1 M, 1-4 F, 1-4 M, 5-9 F, 5-9 M, 10-14 F, 10-14 M, 15-19 F, 15-19 M, 20-24 F, 20-24 M, 25-29 F, 25-29 M, 30-34 F, 30-34 M, 35-39 F, 35-39 M, 40-44 F, 40-44 M, 45-49 F, 45-49 M, 50+ F, 50+ M, Unknown age F, Unknown age M) and (Known HIV-positive at service entry). The data source is the TB register. There is a risk of double counting as TB patients could be tested multiple times during their TB treatment; therefore, partners should ensure a data collection and reporting system is in place to minimize double counting. There is also a risk of undercounting if those patients who already knew their HIV status prior to attending TB clinics are not documented; therefore, the TB register at a minimum should document "Known HIV-positive at service entry; Newly tested HIV-positive; Tested HIV-negative; Recently tested HIV-negative." Only one disaggregation type is used for age and gender (fine age and gender disaggregations) • Denominator ≥ numerator. • Numerator ≥ subtotal of each of the disaggregations		
How to calculate	Denominator ≥ subtotal of each of the disaggregations		
annual total:	Sum results across quarters for both the numerator and denominator.		
Disaggregations:	Num	erator Disa	ggregations:
	Disaggregate Groups		Disaggregates
	Status by Age/Sex [Required] <u>Underlined portions auto-populate into the TB HTS_TST modality.</u>	15-19 F/M,4 F/M • <u>Newly</u> <u>14F/N</u>	n Positive: <1 F/M, 1-4 F/M, 5-9 F/M, 10-14 F/M, F/M, 20-24 F/M, 25-29 F/M, 30-34 F/M, 35-39 A0-44 F/M, 45-49 F/M, 50+ F/M, Unknown Age y Tested Positive: <1 F/M, 1-4 F/M, 5-9 F/M, 10-M, 15-19 F/M, 20-24 F/M, 25-29 F/M, 30-34 F/M, DF/M, 40-44 F/M, 45-49 F/M, 50+ F/M, Unknown F/M

	Deno	 New Negative: <1 F/M, 1-4 F/M, 5-9 F/M, 10-14 F/M, 15-19 F/M, 20-24 F/M, 25-29 F/M, 30-34 F/M, 35-39 F/M, 40-44 F/M, 45-49 F/M, 50+ F/M, Unknown Age F/M Recently Tested Negative: <1 F/M, 1-4 F/M, 5-9 F/M, 10-14 F/M, 15-19 F/M, 20-24 F/M, 25-29 F/M, 30-34 F/M, 35-39 F/M,40-44 F/M, 45-49 F/M, 50+ F/M, Unknown Age F/M 	
	Disaggregate Groups	Disaggregates	
	Age/Sex [Required]	<1 F/M, 1-4 F/M, 5-9 F/M, 10-14 F/M, 15-19 F/M, 20- 24 F/M, 25-29 F/M, 30-34 F/M, 35-39 F/M, 40-44 F/M, 45-49 F/M, 50+ F/M, Unknown Age F/M	
Disaggregate descriptions & definitions:	"Recently Tested Negative:" Number of TB cases who recently tested HIV-negative within a 6-week period, or more recently according to country clinical guidelines, and are not eligible for another HIV test at the time of presentation in the TB clinic in accordance with national HTS guidelines. For example, an individual with symptoms of TB (presumptive TB) who underwent HIV testing as part of their clinical evaluation prior to being referred to a TB clinic and arrive at the TB clinic with a negative HIV test result not older than 6 weeks and who may not yet be eligible for additional HTS according to national HTS guidelines.		
PEPFAR-support definition:	Standard definition of DSD and TA-SDI used. Provision of key staff or commodities for TB cases receiving HIV-related services includes: funding of test kits, ARVs, ARTs, and lab commodities or funding of salaries or provision of Health Care Workers for TB/HIV-related services. Staff responsible for maintaining patient records are included in this category; however, staff responsible for fulfilling reporting and routine M&E requirements are not included. Ongoing support for TB cases receiving HIV-related services includes: training of TB/HIV service providers, clinical mentoring and supportive supervision of staff at TB/HIV sites, infrastructure/renovation of facilities, support of TB/HIV service data collection, reporting, data quality, QI/QA of TB/HIV services support, ARV consumption forecasting and supply management, support of lab clinical monitoring of patients, supporting patient follow up/ continuity of treatment, support of other TB/HIV programs.		
Guiding narrative questions:	 If coverage for this indicator is less than 95%, please explain why. If there are any age/sex bands that are below the 95% threshold (even if overall reporting is over 95%), please explain why. Please describe how the denominator was determined. Describe the sources for the data that you are reporting (i.e., are the data from just PEPFAR-supported facilities or do the data reflect national-level data, including those from non-PEPFAR supported facilities)? 		
Data visualization & use examples:	TB_STAT Coverage:	STAT coverage and TB_STAT D	
use examples.	200K - 160K - 120K - 80K - 40K -	100% 90% 60% Wetrics TB_STAT D TB_STAT D TB_STAT Coverage	

TREATMENT INDICATORS



CXCA_TX		
Description:	Percentage of cervical cancer screen-positive women who are living with HIV and on ART, eligible for cryotherapy, thermocoagulation or LEEP who received cryotherapy, thermocoagulation, or LEEP	
Numerator:	Number of women with a positive VIA screening test who are living with HIV and on ART eligible for cryotherapy, thermocoagulation, or LEEP who received cryotherapy, thermocoagulation or LEEP	The numerator captures the number of individual women living with HIV (WLHIV) on ART who required treatment for precancerous cervical lesions, who received that treatment.
Denominator:	Number of women living with HIV (WLHIV) on ART at PEPFAR supported sites who are eligible forcryotherapy, thermocoagulation or LEEP, in other words CXCA_SCRN_POS.	See <u>CXCA_SCRN_POS</u> .
Indicator changes (MER v2.6.1 to v2.7):	None	
Reporting level:	Facility	
Reporting frequency:	Semi-Annually	
How to use:	It is vital that all women living with HIV (WLHIV) on ART requiring treatment for precancerous lesions receive the treatment for which they are eligible. The purpose of this indicator is to monitor whether women requiring (and eligible for) treatment for precancerous lesions received treatment. CXCA_SCRN and CXCA_TX should be analyzed together at the district or sub-regional level that includes sites where both screening and treatment would occur, in order to monitor the percentage of positive women who receive treatment while accounting for patient referrals between facilities. The globally accepted benchmark of at least 90% eligible for treatment of precancerous lesions receiving treatment should be used when monitoring performance (WHO, 2021).	
How to collect:	The primary data sources for this indicator are registers or logbooks in use at the point of precancerous lesion treatment service delivery. Client and facility level data collection tools should include the data elements required for disaggregation. Data for the numerator should be generated by counting the total number of WLHIV on ART who received precancerous lesion treatment (cryotherapy, thermocoagulation or LEEP or other) who were eligible for that treatment. Challenges may arise in counting when women are referred for LEEP, but who are found eligible for cryotherapy (or thermocoagulation) upon presenting at the LEEP service delivery point. It is vital that facility level data collection and program monitoring tools capture the data elements necessary to	
	identify this key performance issue, which can lead to data quality issues for this indicator.	
How to review for data quality:	The numerator for this indicator should not be larger than CXCA_SCRN and should be equal to 100% or less of the CXCA_SCRN_POS disaggregate (not including suspected cancer).	
How to calculate annual total:	Sum results across both reporting periods for the numerator.	
Disaggregations:	Numerator Disaggregations:	
	Disaggregate Groups	Disaggregates
	Treatment Type by Age 35-39, 40-4 [Required] ■ 1st time so	reened, Cryotherapy by: 15-19, 20-24, 25-29, 30-34, 44, 45-49, 50-54, 55-59, 60-64, 65+, Unknown Age reened: Thermocoagulation by: 15-19, 20-24, 25-29, 39, 40-44, 45-49, 50-54, 55-59, 60-64, 65+, Unknown

 40-44, 45-49, 50-54, 5 Rescreened after previous thermocoagulation or 39, 40-44, 45-49, 50-5 Rescreened after previous 19, 20-24, 25-29, 30-364, 65+, Unknown Age Rescreened after previous 29, 30-34, 35-39, 40-40 Unknown Age Post-treatment follow 	vious negative, LEEP by: 15-19, 20-24, 25-4, 45-49, 50-54, 55-59, 60-64, 65+, v-up, Cryotherapy by: 15-19, 20-24, 25-29,
30-34, 35-39, 40-44, 4	5-49, 50-54, 55-59, 60-64, 65+, Unknown
Age	
	y-up, Thermocoagulation by: 15-19, 20- 9, 40-44, 45-49, 50-54, 55-59, 60-64, 65+,
Post-treatment follow	y-up, LEEP by: 15-19, 20-24, 25-29, 30-34,
35-39, 40-44, 45-49, 5	0-54, 55-59, 60-64, 65+, Unknown Age
Denominator Disaggrega	ations:

Disaggregate descriptions & definitions:

Treatment Type

See CXCA SCRN POS.

Disaggregate Groups

- Cryotherapy
 - Outpatient ablative treatment option for small precancerous cervical lesions.

See CXCA SCRN POS.

 By applying a highly cooled metal disc (cryoprobe) to the cervix and freezing the abnormal areas (along with normal areas) covered by it, cryotherapy eliminates precancerous areas on the cervix by freezing.

Disaggregates

- Thermocoagulation
 - o Outpatient ablative treatment option for small precancerous cervical lesions.
 - o It uses electricity to generate temperatures of 100–120 °C for ablation of cervical lesions and can be used for all stages of cervical cancer.
- LEEP
 - The primary outpatient treatment for large precancerous cervical lesions.
 - The removal of abnormal areas from the cervix and the entire transformation zone, using a loop made of thin wire powered by an electrosurgical unit; the loop tool cuts and coagulates at the same time; this is followed by use of a ball electrode to complete the coagulation.

Screening Visit Type

- 1st Time screening
 - This disaggregate allows the monitoring of screening service provision (and positivity rate) in the screening-naïve population living with HIV – only women being screened for the first time in their lifetime should be counted under this disaggregate.
- Rescreening after previous negative result
 - This disaggregate allows the monitoring of screening service provision (and positivity rate) in the population of WLHIV who have received at least 1 cervical cancer screening test in their lifetime, and who received a negative result on their most recent screening test.
 - WHO recommends that WLHIV or women of unknown HIV status who receive a negative cervical cancer screening test result be rescreened every 3-5 years. (WHO guideline for screening and treatment of cervical pre-cancer lesions for cervical cancer prevention, second edition. Geneva: World Health Organization; 2021.)
 - As a program matures, countries should consider adding an additional performance indicator which measures whether women that should return for routine rescreening in a

given time period are returning in that time period (e.g., number of rescreened women in a given time period, over the number of women who were expected to be rescreened in the same time period).

- Post-treatment follow-up screening
 - This disaggregate allows the monitoring of screening service provision (and positivity rate) in the population of WLHIV who have received at least 1 cervical cancer screening test in their lifetime, and who received precancerous lesion treatment due to a positive screening result on their last screening test.
 - Some national guidelines require post-treatment follow-up screening at intervals that differ from the PEPFAR screening algorithm – programs should use additional indicators to monitor the additional follow-up time points, and this should be noted in the narrative.

PEPFAR-support definition:

Standard definition of DSD and TA-SDI used.

For precancerous cervical lesion treatment services, direct service delivery includes: ongoing procurement of critical treatment related commodities such as carbon dioxide or nitrous oxide gas or requisite materials (cryotips, specula, spatulas and swabs, exam gloves, etc.), or funding for salaries of precancerous lesion treatment service providers including program managers, supervisors, and/or coordinators. Staff who are responsible for the completeness and quality of routine patient records (paper or electronic) can be counted here; however, staff who exclusively fulfill MOH and donor reporting requirements cannot be counted.

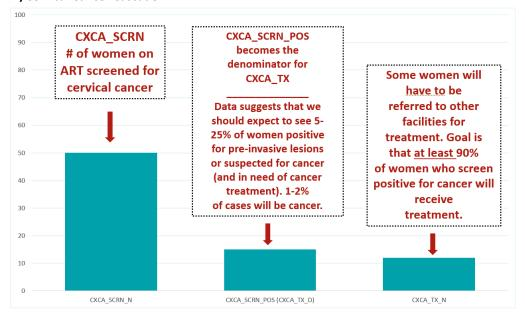
<u>For precancerous cervical lesion treatment services, ongoing support for service delivery improvement includes</u>: clinical mentoring/supportive supervision, cryotherapy, thermocoagulation or LEEP training, guidance development, infrastructure/renovation of facilities, site level QI/QA, routine support of M&E and reporting, or commodities consumption forecasting and supply management.

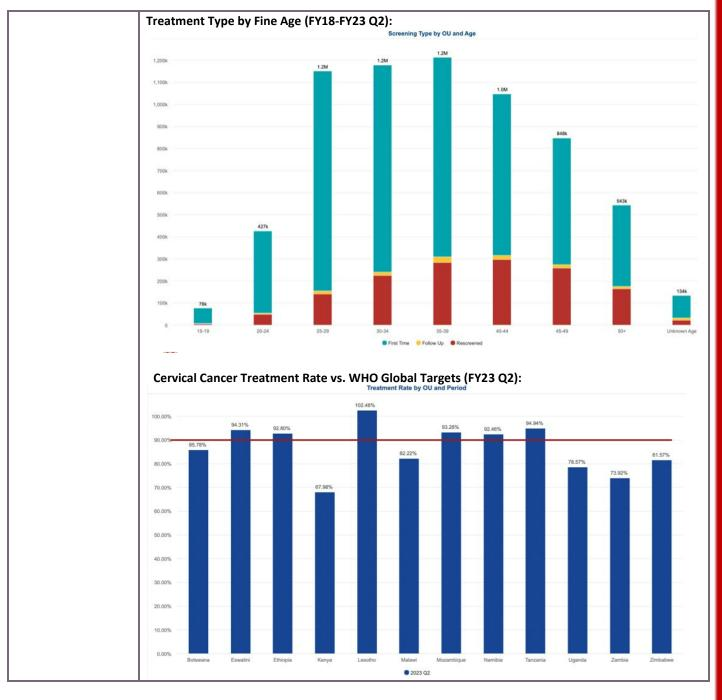
Guiding narrative questions:

- 1. Please describe challenges with the provision of same day treatment and/or with the return of women who postpone precancerous lesion treatment.
- 2. Please provide a summary of the outcomes of all women with suspected invasive cervical cancer. How many were seen at the referral site, how many were found to have invasive cancer? Of those with invasive cancer, how were they treated? Have there been any deaths from cervical cancer among women on ART? What are the barriers to diagnosis and treatment?

Data visualization & use examples:

HIV/Cervical Cancer Cascade:





PMTCT_AR	Т	
Description:	Percentage of pregnant women living with HIV who received ART to reduce the risk of mother-to-child-transmission (MTCT) during pregnancy	
Numerator:	Number of pregnant women living with HIV who received ART to reduce the risk of mother-to-child-transmission during pregnancy	Auto-Calculated indicator in DATIM, sum of: (1) New on life-long ART, (2) Already on life-long ART at the beginning of the current pregnancy
Denominator:	PMTCT_STAT_POS (see PMTCT_STAT)	Collected as part of PMTCT_STAT. Calculated indicator in DATIM, sum of: (1) New Positives, (2) Known Positive at entry (see PMTCT_STAT, Disaggregate Group Positivity Status for more details)
Indicator changes (MER v2.6.1 to v2.7):	None	
Reporting level:	Facility	
Reporting frequency:	Quarterly	
How to use:	Track progress toward ensuring that all pregnant care (ANC) know their HIV status and are initiated	on ART.
How to collect:	Data source is the ANC or PMTCT register depending on country context (in many high HIV prevalence settings information on the number of women receiving ART regimens is integrated into the ANC register). There is a risk of double counting, as a pregnant woman receiving ART at ANC should have multiple visits for each pregnancy. Therefore partners should ensure a data collection and reporting system is in place to minimize double counting of the same pregnant woman across visits including a paper based longitudinal ANC or PMTCT register (meaning a register that is able to record all information about 1 pregnancy in one location, with rows or columns that allow for recording information on multiple visits during that pregnancy) or an electronic medical record/patient tracking system. There is also a risk of undercounting if those women who are already on ART prior to attending ANC are not documented, therefore the ANC register should document both "New on ART" and "Already on ART at the beginning of the current pregnancy." Note: Those women reported in PMTCT_ART including newly enrolled on ART and already on ART at the beginning of pregnancy should also be reported in the TX_NEW and TX_CURR indicators, respectively. Women who are already on ART should not be counted in TX_NEW. PMTCT_ART is about initiation of ART (yes/no) or already on ART (yes/no). This will most likely be captured at ANC1 but may be captured at a future ANC visit. Women initiated on ART during L&D or breastfeeding should not be reported under PMTCT_ART but should still be reported under TX NEW.	
How to review for data quality:	Review any site with over 100% coverage or very low coverage to ensure they reflect expected results. In general, services should be reported at the site where they are delivered (however PMTCT_ART-"already on treatment" and PMTCT_STAT_POS "known positive at entry" are exceptions, see details under description of disaggregate below). Therefore, coverage at site level must be understood within the context of the service delivery model at that site. For example, in local areas where ART is integrated into ANC and low volume PMTCT sites are only testing for HIV and then referring women to other facilities for ART, the expectation is that for one individual PMTCT_STAT_POS (newly tested) will be documented at one facility and PMTCT_ART (new on ART) would be documented at another facility leading to the appearance of greater than >100% coverage at one site and 0% coverage at another.	

How to calculate annual total:	Sum results across quarters for	both the numerator and denominator.
Disaggregations:		Numerator Disaggregations:
	Disaggregate Groups	Disaggregates
	Maternal Regimen Type and Age [Required]	 New on ART by: <10, 10-14, 15-19, 20-24, 25-29, 30-34, 35-39, 40-44, 45-49, 50-54, 55-59, 60-64, 65+, Unknown Age Already on ART at the beginning of current pregnancy by: <10, 10-14, 15-19, 20-24, 25-29, 30-34, 35-39, 40-44, 45-49, 50-54, 55-59, 60-64, 65+, Unknown Age
		Denominator Disaggregations:
	Disaggregate Groups	Disaggregates
	N/A	See PMTCT_STAT_POS.
Disaggregate descriptions & definitions: PEPFAR-support	 Maternal Regimen Type: For the numerator to be calculated, implementing partners are required to report: The number of pregnant women living with HIV newly initiated on ART should only be counted in a regimen category if she actually received the regimen. Referral alone for ART should not be counted. Additionally, a woman who temporarily stopped ART and has started again during the same pregnancy should not be counted as new on treatment. The number of pregnant women living with HIV already on ART at beginning of pregnancy: May be counted even if ART is continuing to be received at another facility. For example, a woman who is already on treatment becomes pregnant and enrolls in ANC/PMTCT because she is living with HIV but is continuing to receive her ART at a nearby treatment clinic should be counted within this disaggregate. However, if a woman was initiated on ART at another facility during this pregnancy and then transfers-in to the ANC site, she should not be counted (since she was already counted at the first ANC site for this pregnancy). Standard definition of DSD and TA-SDI used. 	
definition:	Provision of key staff or commodities for PMTCT includes: commodities such as test kits, ARVs, lab commodities, or funding for salaries of health care workers. Ongoing support for PMTCT service delivery improvement includes: training of PMTCT service providers, clinical mentoring and supportive supervision of PTMCT service sites, infrastructure/renovation of facilities, support for PMTCT service data collection, reporting, data quality, QI/QA of PMTCT services support, ARV consumption forecasting and supply management, support of lab clinical monitoring of patients, supporting patient follow-up/continuity of treatment, support of mother mentoring programs.	
Guiding narrative questions:	by geographic area or partnactivities/remedial actions. 2. Describe activities related to If additional data available interruption in treatment (I a. Explain any differences in PI	TCT_ART coverage (PMTCT_ART / PMTCT_STAT_POS = ART coverage) ner/implementing mechanism, including any planned o ensuring continuity of treatment through the breastfeeding period. in country, describe continuity of treatment rates or rates of IT) among pregnant women continuing or starting ART as of ANC1. MTCT_ART coverage among newly identified women living with HIV known positives already on ART.

Docarinting	[
Description:	Proportion of new and relapsed	IB cases living wit	th HIV on ART during TB treatment
Numerator:	Number of TB cases with docume positive status who start or conti the reporting period		The numerator is generated by counting the total number of TB patients (new and relapse TB cases) with documented HIV-positive status during TB treatment who are newly initiated or already on ART.
Denominator:	TB_STAT_POS (see TB_STAT): Note registered TB cases with docume positive status during the reportion	nted HIV-	Denominator is not collected as part of this indicator, but is TB_STAT_POS.
Indicator changes (MER v2.6.1 to v2.7):	None		
Reporting level:	Facility		
Reporting frequency:	Annual		
How to use:	This indicator will measure the extent to which programs effectively link TB patients infected with HIV to appropriate HIV treatment. The HIV status of TB patients is often determined at the TB clinics (and will be captured with TB_STAT), but ART for TB cases is frequently provided by the HIV program. Therefore, provision of ART for this population often implies successful linkage between the TB and HIV program, which should be followed from TB_STAT_POS to TB_ART.		
How to collect:	The numerator is generated by counting the total number of TB patients (new and relapse TB cases) with documented HIV-positive status during TB treatment who are newly initiated or already on ART.		
How to review for data quality:	Only one disaggregation type is used for age/sex. Numerator ≥ subtotal of each of the disaggregations.		
How to calculate annual total:	 TB_ART: N/A. Data is reported only once annually at Q4. TB_STAT_POS (See TB_STAT): Sum results across quarters. 		
Disaggregations:		Numerator D	isaggregations:
	Disaggregate Groups		Disaggregates
	ART Status by Age/Sex [Required]	20-24 F/M, 2 F/M, 50-54 F F/M • Already on A F/M, 20-24 F 45-49 F/M, 5 Unknown Ag	
		Denominator	Disaggregations:
	Disaggregate Groups		Disaggregates
	TB_STAT_POS (See <u>TB_STAT</u>).	TB_STAT_POS (See <u>TB_STAT</u>).
Disaggregate descriptions & definitions:	Age Description: Age is defined as the age at the date of initiation on ART or current age, not the age at the date of reporting. ART Status Definition: This disaggregation should distinguish those who started ART during the reporting period (this should also be reported under TX_NEW) from those who were already on it at the beginning of the reporting period.		

PEPFAR-support definition:

Standard definition of DSD and TA-SDI used.

<u>Provision of key staff or commodities for TB cases receiving HIV-related services includes:</u> funding of test kits, ARVs, ARTs, and lab commodities or funding of salaries or provision of Health Care Workers for TB/HIV-related services. Staff responsible for maintaining patient records are included in this category; however, staff responsible for fulfilling reporting and routine M&E requirements are not included.

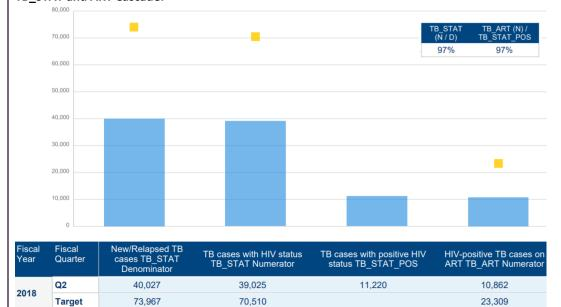
Ongoing support for TB cases receiving HIV-related services includes: training of TB/HIV service providers, clinical mentoring and supportive supervision of staff at TB/HIV sites, infrastructure/renovation of facilities, support of TB/HIV service data collection, reporting, data quality, QI/QA of TB/HIV services support, ARV consumption forecasting and supply management, support of lab clinical monitoring of patients, supporting patient follow up/continuity of treatment, support of other TB/HIV programs.

Guiding narrative questions:

- 1. If % coverage for TB_ART / TB_STAT_POS is less than 90%, please explain why.
- 2. Describe the sources for the data that you are reporting (i.e., are the data from just PEPFAR-supported facilities or do the data reflect national-level data, including those from non-PEPFAR-supported facilities)? As above, please describe the sources of the data you are reporting.

Data visualization & use examples:

TB_STAT and ART Cascade:



TX_CURR		
Description:	Number of adults and children currently receiving antiretroviral therapy (ART)	
Numerator:	Number of adults and children currently receiving antiretroviral therapy (ART)	Count the number of adults and children who are currently receiving ART.
Denominator:	N/A	
Indicator changes (MER v2.6.1 to v2.7):	None	
Reporting level:	Facility	
Reporting frequency:	Quarterly	
How to use:	This indicator measures the ongoing scale-up and uptake of ART and continuity of treatment in ART programs as a critical step in the HIV service cascade and assesses progress towards coverage of ART for all eligible people with HIV when reviewed against the number of PLHIV that are estimated to be eligible for treatment. It allows us to track the response to the epidemic in specific geographic areas and among specific populations as well as at the national level. Disaggregations by age and sex can help better understand which populations have achieved global HIV/AIDS targets and which populations are lagging behind. Collection of expanded age data (50-54, 55-59, 60-64, and 65+) is needed for planning appropriate HIV services for older adults as well as to integrate service needs. As the treatment cohort continues to age, the ability to monitor lifelong patient outcomes is critical. Finally, disaggregations on ARV dispensing quantity can be used to determine uptake of multi-month dispensing (MMD) at PEPFAR sites, in PEPFAR SNUs, and across PEPFAR partners.	
	This indicator should be collected from facility ART registers/databases, program monitoring tools, and drug supply management systems. Count the number of adults and children who are currently receiving ART in accordance with the nationally approved treatment protocol (or WHO/UNAIDS standards) at the end of the reporting period. Importantly, patients who have not received ARVs within 4 weeks (i.e., 28 days) of their last missed drug pick-up should not be counted. The following should also be considered: Patients on ART who initiated or transferred-in during the reporting period should be counted. Patients that pick up 3 or more months of anti-retroviral drugs at one visit (i.e., multi- month dispensation) should also be counted if they have received enough ARVs to last to the end of the reporting period at a minimum. However, if it is determined that a patient has died, they should immediately be removed from the TX_CURR results. Pregnant women with HIV who are eligible for and are receiving antiretroviral drugs for their own treatment should be counted. Pregnant women with HIV initiating lifelong ART through PMTCT will count as "current" on ART under this indicator. These include pregnant women with HIV who have newly initiated ART during the current pregnancy and pregnant women with HIV who are already on ART at the beginning of the current pregnancy and pregnant women with HIV who are already on ART at the beginning of the current pregnancy. Individuals excluded from the current on ART count are patients who died, stopped treatment, transferred out, or experienced interruption in treatment (IIT). Patients who have not received ARVs within 4 weeks (i.e., 28 days) of their last missed drug pick-up should not be counted. Patients do not need to qualify as IIT before tracing efforts commence. Efforts to trace patients that have missed a clinical visit or drug pick-up should begin immediately following a missed clinical contact.	
	Patients who have not received ARVs within 4 we described further in the reporting of the TX ML in	

weeks or more of being off ARVs should also be counted under <u>TX_RTT</u> in the reporting period in which the patient returns to care and restarts ARVs.

TX_CURR should be reported from both PEPFAR-supported sites in the private and/or public sector. Patients currently receiving treatment from mobile clinics can be reported in two ways. Firstly, if the mobile clinic is associated with (e.g., receives commodities, reports to, is staffed by) a nearby health facility, then these individuals should be reported by that facility. Secondly, if a mobile clinic is stationary for more than 2 reporting periods, it should be added to the PEPFAR facility list with geocodes and data should be reported for this mobile clinic directly.

DO NOT include: Patients who receive ARVs for post-exposure prophylaxis (PEP) or short-term ART only for prevention (PrEP) should not be reported in this indicator.

See Appendix J for a visual representation of TX_CURR, TX_ML, TX_NEW, and TX_RTT.

Key Populations (KPs):

Both KP-specific and clinical partners should complete these KP disaggregations, but only if safe to maintain these files and to report. Reporting of the key population disaggregation should be consistent with what is described under the KP_PREV "How to review for data quality" section on mutual exclusivity of an individual who falls under multiple KP categories (e.g., FSW who injects drugs). In such instances, the individual should only be reported in ONE KP disaggregation category with which this person is most identified. See Appendix A to support the identification of key populations at service delivery.

The first priority of data collection and reporting of treatment among key populations must be to <u>do</u> <u>no harm.</u> These data must be managed confidentially to ensure the identities of individuals are protected and to prevent further stigma and discrimination of key populations.

How to review for data quality:

- Confirm that TX CURR ≥ TX NEW.
- Confirm that TX_CURR ≥ TX_RTT.
- Confirm that TX_CURR ≥ Disaggregates for ARV Dispensing Quantity.

How to calculate annual total:

This is a snapshot indicator. Results are cumulative at each reporting period.

Disaggregations:

Numerator Disaggregations: Disaggregate Groups Disaggregates Age/Sex <1 F/M, 1-4 F/M, 5-9 F/M, 10-14 F/M, 15-19 F/M, 20-24 F/M, [Required] 25-29 F/M, 30-34 F/M, 35-39 F/M, 40-44 F/M, 45-49 F/M, 50-54 F/M, 55-59 F/M, 60-64 F/M, 65+ F/M, Unknown Age F/M **Key Population Type** People who inject drugs (PWID) [Required] Men who have sex with men (MSM) Transgender people (TG) Female sex workers (FSW) People in prison and other closed settings ARV Dispensing Quantity by <3 months of ARVs (not MMD) dispensed to patient by: <15 Coarse Age/Sex F/M, 15+ F/M, Unknown Age F/M [Required] 3-5 months of ARVs dispensed to patient by: <15 F/M, 15+ F/M, Unknown Age F/M 6 or more months of ARVs dispensed to patient by: <15 F/M, 15+ F/M, Unknown Age F/M **Focused Population** Focused population [Optional] **Denominator Disaggregations: Disaggregate Groups Disaggregates** N/A N/A

Disaggregate descriptions & definitions:

For age /sex disaggregates:

CURRENT is a state defined by treatment status when last seen, so it is expected that characteristics of these patients would be updated each time they are seen. Age represents an individual's age at the end of the reporting period or when last seen at the facility. For example, a 14-year-old child will be counted as currently receiving treatment in the <15 years of age category at the end of reporting period "A." During reporting period "B" the child turns age 15 years and so at the end of this reporting period the child will be counted under the 15+ years of age category.

For ARV dispensing quantity by coarse age/sex disaggregates:

Patients should be categorized by the coarse age disaggregates while being further categorized by the months of ARVs dispensed: <3 months of ARVs dispensed to the patient, 3-5 months of ARVs dispensed to the patient, or 6 or more months of ARVs dispensed to the patient. By definition, patients dispensed just 1 or 2 months of ARVs are not receiving MMD. However, to ensure data completeness and quality, they are collected herein.

NOTE: MMD should not be confused with multi-month prescriptions. For example, patients receiving 6-month prescriptions that the facility fulfills in 2 refills of a 3-month supply can be counted as receiving MMD in the 3–5-month MMD disaggregate. Inversely, patients receiving 6-month prescriptions that the facility fulfills in 6 refills of a 1-month supply wouldbe counted in the <3 months disaggregated and would not be considered as receiving MMD.

Focused population disaggregate:

A focused population is a historically underserved population, including, but not limited to, individuals of a historically underserved race/ethnicity or tribal population. A focused population is not a key population (although individuals may be members of both), but rather a population of significant interest within an OU that is not tracked elsewhere within MER. Country teams may opt to use this disaggregate where relevant and feasible. Prior to entering data, the country team should contact their PEPFAR Program Manager and GHSD_SI@state.gov in order to define one focused population for the OU. This disaggregate should not be used without prior GHSD-PEPFAR approval.

PEPFAR-support definition:

Standard definition of DSD and TA-SDI used.

<u>Provision of key staff or commodities for PLHIV receiving ART includes</u>: the provision of key staff and/or commodities can include ongoing procurement of critical commodities, such as ARVs, or funding for salaries of HCW who deliver HIV treatment services. Staff who are responsible for the completeness and quality of routine patient records (paper or electronic) can be counted here; however, staff who exclusively fulfill MOH and donor reporting requirements cannot be counted.

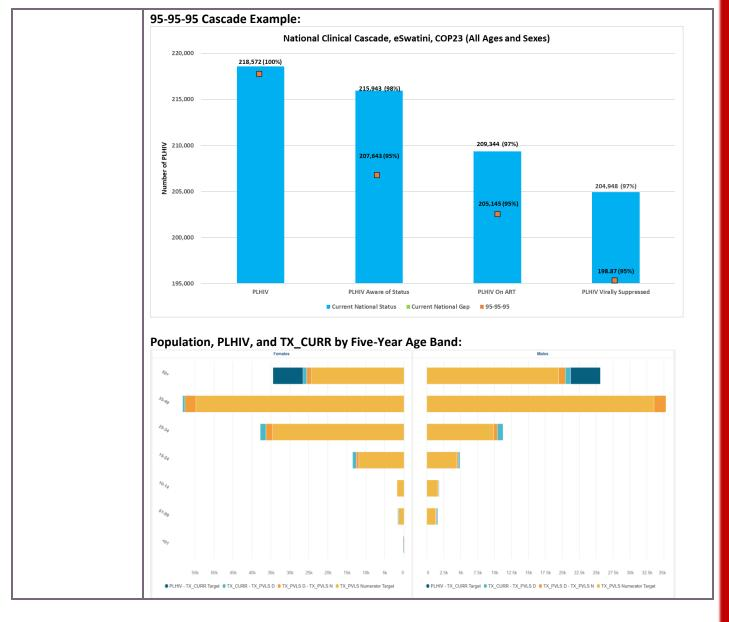
Ongoing support for PLHIV receiving ART service delivery improvement includes: clinical mentoring and supportive supervision of staff at HIV sites providing ART, support for quality improvement activities, patient tracking system support, routine support of ART M&E and reporting, commodities consumption forecasting, and supply management

Guiding narrative questions:

- 1. What percentage of patients are picking up their ART drugs on a quarterly basis? On a semi-annual basis?
- 2. What percentage of patients are being seen for clinical follow-up visits on a quarterly basis? On a semi-annual basis? On an annual basis?
- 3. Describe differences in MMD uptake across age and sex groups and sites/SNUs.

Data visualization & use examples:

See next page



TX_ML		
Description:	Number of ART patients (who were on ART at the beginning of the quarterly reporting period or initiated treatment during the reporting period) and then had no clinical contact since their last expected contact	
Numerator:	Number of ART patients (currently on ART or newly initiating ART) with no clinical contact or ARV pick-up for greater than 28 days since their last expected clinical contact or ARV pick-up	Clinical contact is defined as any clinical interaction with the patient, such as clinical assessment by a healthcare worker or provision of medication.
Denominator:	N/A	
Indicator changes (MER v2.6.1 to v2.7):	None	
Reporting level:	Facility	
Reporting frequency:	Quarterly	
How to use:	TX_ML (treatment mortality and loss) is intended to: (1) help better understand fluctuations or steady growth in TX_CURR over time, (2) encourage tracing of patients when a patient has had no clinical contact for greater than 28 days since their last expected contact and (3) promote timely identification of patient outcomes among patients known to have missed clinical visits or drug pickups, and (4) provide regular identification of patient outcomes among patients known to have missed clinical visits or drug pick-ups, recognizing that mortality outcomes (i.e., death) may be underreported. Serious attempts should be made to reengage any patient that has not returned for clinical services or drug pick-up and return them to treatment. PEPFAR implementing partners must ensure that immediate programmatic action is being taken to locate patients that have missed appointments. Patients should be traced in an active, safe, and confidential way that assures sustained adherence to treatment moving forward. Health care workers should leverage best practices to reach patients experiencing IIT, while protecting confidentiality. Those individuals that have had no clinical contact for greater than 28 days since their last expected clinical contact form the numerator of this indicator. These data can then be analyzed to understand details of the group of individuals who have interrupted treatment. In case of death, mortality data should be analyzed and investigated to determine causes of death, where possible. From a public health perspective, treatment adherence and continuity of treatment are essential to achieve and maintain viral suppression and ultimately reduce or eliminate disease transmission. Often, patients who appear to have experienced an interruption in treatment may have died or have self-transferred to another health care facility; as such, it is important to understand and make these distinctions as each one may require different programmatic interventions. It is important to note that this is not a cohort m	
How to collect:	This indicator should not count or report those pa TX_CURR at the beginning of the reporting period Clinical contact is defined as reporting to the clinic documented community visit with a community has Attempts to reach and re-engage patients into treact a clinical visit.	c for ART pick-up or clinical assessment, or a
		ected clinical contact, the clinic or other related staff t as soon as possible. Once a PLHIV has reached 28

days past their expected clinical contact or drug pick-up, she/he/they should be removed from TX_CURR, the clinic should again attempt to reach and re-engage the patient, and her/his/their current outcome should be determined. The outcomes are defined as not currently on ART at the facility if the patient:

- 1. Died
- 2. Interruption in treatment (IIT)
 - a. On treatment for <3 months when experienced IIT
 - b. On treatment for 3-5 months when experienced IIT
 - c. On treatment for 6+ months when experienced IIT
- 3. Transferred out
- 4. Refused (stopped) treatment

See Disaggregates and Descriptions section below for definitions of each of these outcomes.

Included in the classification of IIT are the following: patients for whom tracing is not attempted, and patients for whom tracing is attempted but unsuccessful or for whom status cannot otherwise be determined (i.e., patient may have died or may have silently transferred, but status is unknown). Patients should also be reported as IIT if they have been traced and scheduled to return after the end of the reporting period (in other words, they have not returned yet). A facility may wish to further distinguish these classifications, but they are not required for MER reporting. It is assumed that tracing will be attempted for every patient who has missed clinical visits at both <28 days and >28 days since the last expected clinical contact or ARV pick-up.

This indicator seeks to reconcile the status of patients who are TX_CURR during the reporting period and then fall off ART, i.e., into the classification of >28 days since clinical contact or ARV pick-up status DURING THE REPORTING PERIOD. This includes those ART patients who continue treatment from the prior reporting period (TX_CURR at the beginning of the reporting period), and those who newly initiate in this reporting period (TX_NEW). To reiterate, this indicator should not count nor report those patients who were already lost and not counted in TX_CURR at the beginning of the reporting period.

If a patient is re-engaged and restarted ART after >28 days of being off treatment, and remains on treatment until the end of the reporting period, then the patient should be added back to TX_CURR, but should not be counted in TX_ML. The patient may also be reported in TX_RTT, provided they were not counted in TX_CURR during the previous reporting period. (See TX_RTT for additional information.) Facilities should make every attempt to continue to contact persons who experienced IIT from a prior reporting period and return them to care, an outcome which would be reflected in the TX_RTT indicator.

Note that TX_ML requires that a patient is on treatment at the beginning of the reporting period or newly initiates treatment during the reporting period, while TX_RTT requires that a patient is not on treatment at the beginning of the reporting period and excludes patients who newly initiate treatment during the reporting period. Therefore, a patient cannot be counted in TX_ML and TX_RTT in the same reporting period.

Both TX_ML and TX_RTT have disaggregates on interruption in treatment. The TX_ML IIT disaggregate reflects the amount of time that a patient was on treatment when they experienced an interruption in treatment. The TX_RTT IIT disaggregate reflects the duration of interruption in treatment prior to being returned to treatment.

See Appendix J for a visual representation of TX CURR, TX ML, TX NEW, and TX RTT.

It is widely acknowledged that even where reporting is required, mortality data, especially cause of death, are often underreported or inaccurate. In addition, it may take some time for a clinic to discover that a patient has died. Thus, a clinic may classify a patient as TX_ML_IIT in the quarter the patient gets to >28 days past the expected clinical contact, but later discover that the patient died. If it is later discovered that the patient died, they do not need to be recounted or reclassified in this

indicator in a later quarter. Data on deaths should only be reported, if available, in the quarter when the patient gets to >28 days past the expected clinical contact. Program data available on deaths and the cause of death disaggregate under this indicator should be triangulated with mortality surveillance, where available, to understand causes of death among PLHIV. For more information on routine mortality monitoring, refer to Appendix H. **Key Populations (KPs):** Reporting on KP Type is now an optional disaggregate for this indicator. Tracking and reporting on KP type will aid the program to provide tailored services by utilizing outcome trends by KP. However, while useful information, it is not required. If choosing to report on KP type, it is important to adhere to the following guidance. Both KP-specific and clinical partners can complete these KP disaggregations, but only if it is safe to maintain these files and to report. Reporting of the key population disaggregation should be consistent with what is described under the KP PREV "How to review for data quality" section on mutual exclusivity of an individual who falls under multiple KP categories (e.g., FSW who injects drugs). In such instances, the individual should only be reported in ONE KP disaggregation category with which this person is most identified. See Appendix A to support the identification of key populations at service delivery. The first priority of data collection and reporting of treatment among key populations must be to do no harm. These data must be managed confidentially to ensure the identities of individuals are protected and to prevent further stigma and discrimination of key populations. Patient trackers, tracing logs, missed appointment reports, and other available sources should be How to review for routinely checked. These comparisons will help programs understand where efforts are required to data quality: better improve and/or ensure completeness of reporting. There should be no annual total. Data for this indicator are intended to provide context for TX CURR How to calculate results but the numerator should **NOT** be summed across reporting periods due to the active annual total: movement and potential reclassification of patients. **Numerator Disaggregations:** Disaggregations: **Disaggregate Groups** Disaggregates **Died** by: <1 M/F, 1-4 M/F, 5-9 M/F, 10-14 M/F, 15-19 M/F, 20-Outcome by Age/Sex [Required] 24 M/F, 25-29 M/F, 30-34 M/F, 35-39 M/F, 40-44 M/F, 45-49 M/F, 50-54 F/M, 55-59 F/M, 60-64 F/M, 65+ F/M, Unknown Age M/F **Interruption in Treatment (IIT)** by: ○ IIT After being on Treatment for <3 months by: <1 M/F, 1-4 M/F, 5-9 M/F, 10-14 M/F, 15-19 M/F, 20-24 M/F, 25-29 M/F, 30-34 M/F, 35-39 M/F, 40-44 M/F, 45-49 M/F, 50-54 F/M, 55-59 F/M, 60-64 F/M, 65+ F/M, Unknown Age M/F IIT After being on Treatment for 3-5 months by: <1 M/F, 1-4 M/F, 5-9 M/F, 10-14 M/F, 15-19 M/F, 20-24 M/F, 25-29 M/F, 30-34 M/F, 35-39 M/F, 40-44 M/F, 45-49 M/F, 50-54 F/M, 55-59 F/M, 60-64 F/M, 65+ F/M, Unknown Age M/F IIT After being on Treatment for 6+ months by: <1 M/F, 1-4 M/F, 5-9 M/F, 10-14 M/F, 15-19 M/F, 20-24 M/F, 25-29 M/F, 30-34 M/F, 35-39 M/F, 40-44 M/F, 45-49 M/F, 50-54 F/M, 55-59 F/M, 60-64 F/M, 65+ F/M, Unknown Age M/F Transferred Out by: <1 M/F, 1-4 M/F, 5-9 M/F, 10-14 M/F, 15-19 M/F, 20-24 M/F, 25-29 M/F, 30-34 M/F, 35-39 M/F, 40-44 M/F, 45-49 M/F, 50-54 F/M, 55-59 F/M, 60-64 F/M, 65+ F/M,

Unknown Age M/F

Key Population Type	 Refused (Stopped) Treatment by: <1 M/F, 1-4 M/F, 5-9 M/F, 10-14 M/F, 15-19 M/F. 20-24 M/F, 25-29 M/F, 30-34 M/F, 35-39 M/F, 40-44 M/F, 45-49 M/F, 50-54 F/M, 55-59 F/M, 60-64 F/M, 65+ F/M, Unknown Age M/F People who inject drugs (PWID) by Died, Interruption in
[Optional]	 People who inject drugs (PWID) by Died, Interruption in Treatment for <3 months, Interruption in Treatment for 6+ months, Transferred Out, Refused (Stopped) Treatment Men who have sex with men (MSM) by Died, Interruption in Treatment for <3 months, Interruption in Treatment for 6+ months, Transferred Out, Refused (Stopped) Treatment Transgender people (TG) by Died, Interruption in Treatment for <3 months, Interruption in Treatment for 3-5 months, Interruption in Treatment for 6+ months, Transferred Out, Refused (Stopped) Treatment Female sex workers (FSW) by Died, Interruption in Treatment for <3 months, Interruption in Treatment for 3-5 months, Interruption in Treatment for 6+ months, Transferred Out, Refused (Stopped) Treatment People in prison and other closed settings by Died, Interruptio in Treatment for <3 months, Interruption in Treatment for 6+ months, Transferred Out, Refused (Stopped) Treatment
Cause of death by age/sex (sub-disaggregate of the 'died' outcome above) [Optional]	 HIV disease resulting in TB by: <1 M/F, 1-4 M/F, 5-9 M/F, 10-14 M/F, 15-19 M/F, 20-24 M/F, 25-29 M/F, 30-34 M/F, 35-39 M/F, 40-44 M/F, 45-49 M/F, 50-54 F/M, 55-59 F/M, 60-64 F/M, 65+ F/M, Unknown Age M/F HIV disease resulting in cancer by: <1 M/F, 1-4 M/F, 5-9 M/F, 10-14 M/F, 15-19 M/F, 20-24 M/F, 25-29 M/F, 30-34 M/F, 35-3 M/F, 40-44 M/F, 45-49 M/F, 50-54 F/M, 55-59 F/M, 60-64 F/M, 65+ F/M, Unknown Age M/F HIV disease resulting in other infectious and parasitic disease by: <1 M/F, 1-4 M/F, 5-9 M/F, 10-14 M/F, 15-19 M/F, 20-24 M/F, 25-29 M/F, 30-34 M/F, 35-39 M/F, 40-44 M/F, 45-49 M/F, 50-54 F/M, 55-59 F/M, 60-64 F/M, 65+ F/M, Unknown Age M/F Other HIV disease, resulting in other diseases or conditions leading to death by: <1 M/F, 1-4 M/F, 5-9 M/F, 10-14 M/F, 15-19 M/F, 20-24 M/F, 25-29 M/F, 30-34 M/F, 35-39 M/F, 40-44 M/F, 45-49 M/F, 50-54 F/M, 55-59 F/M, 60-64 F/M, 65+ F/M, Unknown Age M/F Other natural causes by: <1 M/F, 1-4 M/F, 5-9 M/F, 10-14 M/F, 15-19 M/F, 20-24 M/F, 25-29 M/F, 30-34 M/F, 35-39 M/F, 40-44 M/F, 45-49 M/F, 50-54 F/M, 55-59 F/M, 60-64 F/M, 65+ F/M, Unknown Age M/F Other natural causes by: <1 M/F, 1-4 M/F, 5-9 M/F, 10-14 M/F, 15-19 M/F, 20-24 M/F, 25-29 M/F, 30-34 M/F, 35-39 M/F, 40-4 M/F, 45-49 M/F, 50-54 F/M, 55-59 F/M, 60-64 F/M, 65+ F/M, Unknown Age M/F
	 Non-natural causes by: <1 M/F, 1-4 M/F, 5-9 M/F, 10-14 M/F, 15-19 M/F, 20-24 M/F, 25-29 M/F, 30-34 M/F, 35-39 M/F, 40-4 M/F, 45-49 M/F, 50-54 F/M, 55-59 F/M, 60-64 F/M, 65+ F/M, Unknown Age M/F Unknown Cause by <1 M/F, 1-4 M/F, 5-9 M/F, 10-14 M/F, 15-1 M/F, 20-24 M/F, 25-29 M/F, 30-34 M/F, 35-39 M/F, 40-44 M/F 45-49 M/F, 50-54 F/M, 55-59 F/M, 60-64 F/M, 65+ F/M, Unknown Age M/F

	Denominator Disaggregations:	
	Disaggregate Groups	Disaggregates
ſ	N/A	N/A

Disaggregate descriptions & definitions:

Outcome definitions:

- **Died:** Patient was confirmed as dead by direct observation or by unambiguous report of family or close contact (neighbors, co-workers, etc.); it should not be presumed.
- Interruption in Treatment: Patient status has not or cannot be assessed (did not attempt to trace or traced but unable to locate). Regardless of whether the patient was on treatment for <3 months, 3-5 months or greater than 6 months, IIT is defined as:
 - Traced patient (unable to locate): Exhaustive attempts (e.g., phone calls, home visits, triangulation with other health facilities) were made to locate the patient, but patient was still not located through these efforts. Exhaustive attempts means completing more than 3 attempts to contact or locate the patient using multiple methods.
 - Traced patient (pending return): Patient was reached and a return appointment has been scheduled, but the patient has not returned to the clinic before the end of the reporting period.
 - Did not attempt to trace patient: No attempt was made to trace the patient during the reporting period.
- Transferred Out: Patient was confirmed to be successfully transferred to another health facility during the reporting period; this includes both "silent transfers" and "down-referrals." A "down-referral" refers to those instances where a patient is initiated at one facility (counted as TX_NEW and possibly TX_CURR at the initiating facility) and then transferred to a lower level facility for ongoing ART. "Silent transfer" refers to those patients that are lost to treatment at one facility, but have re-entered treatment at another facility without notifying the original departing facility. Through active tracing, the originating facility may learn that a patient has silently transferred.
- Refused (Stopped) ART: Patient was contacted and confirmed to have stopped ART during this
 reporting period. Reasons that the patient stopped ART should be investigated and well
 documented in the narratives for this indicator (e.g., stigma and discrimination, faith healing,
 etc.).

This indicator was originally introduced in FY19 and marked the first time PEPFAR collected mortality information through routine program data. Mortality is an essential measure to assess the impact of the health sector more broadly, and the HIV program in particular. Mortality data should be compared between sites and districts as well as by age and sex to determine the geographic and demographic areas where intensified interventions are most needed. Particularly, determining the cause-of-death (COD) or conditions experienced at the time of death among PLHIV can be used to help identify programmatic gaps and focus resources on interventions aimed at reducing preventable deaths.

Appendix I describes the ICD codes associated with the cause of death categories outlined below.

Cause of death definitions:

- HIV disease resulting in TB: Any patient with known or presumed TB (pulmonary and/or extrapulmonary) at the time of death without another identified COD
- HIV disease resulting in other infectious and parasitic disease: Any patient who died from any infectious cause other than TB; this includes infections not otherwise specified
- HIV disease resulting in cancer: Any patient with known or presumed cancer at the time of death
- Other HIV disease, resulting in other diseases or conditions leading to death: Any patient who
 died from a non-infectious, non-malignant cause that was related to HIV, such as acute HIV
 infection syndrome, (persistent) generalized lymphadenopathy, hematological and immunological
 abnormalities, etc.
- Other natural causes: Any patient who died from natural causes (including certain cancers and infections, etc.) that were not directly related to HIV disease.
- Non-natural causes: Any patient who died from non-natural causes (e.g., trauma, accident, suicide, war, etc.)

PEPFAR-support definition:

• Unknown Cause: Patients in whom cause of death was truly not known

Standard definition of DSD and TA-SDI used.

<u>Provision of key staff or commodities for PLHIV receiving ART includes</u>: the provision of key staff and/or commodities can include ongoing procurement of critical commodities, such as ARVs, or funding for salaries of HCW who deliver HIV treatment services. Staff who are responsible for the completeness and quality of routine patient records (paper or electronic) can be counted here; however, staff who exclusively fulfill MOH and donor reporting requirements cannot be counted.

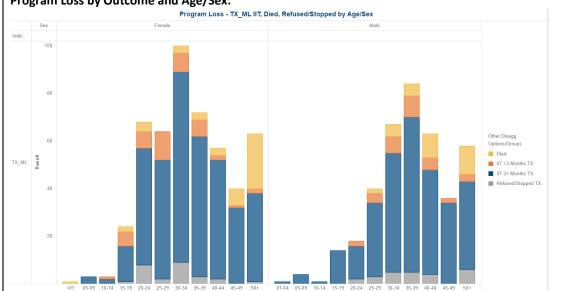
Ongoing support for PLHIV receiving ART service delivery improvement includes: clinical mentoring and supportive supervision of staff at HIV sites providing ART, support for quality improvement activities, patient tracking system support, routine support of ART M&E and reporting, commodities consumption forecasting and supply management.

Guiding narrative questions:

- 1. Describe patient tracing efforts in more detail. When does patient tracing occur (e.g., within 1 week of missed contact, within 4 weeks of missed contact, etc.)?
- 2. For all patients that refused (stopped ART), what reasons were cited for refusal [e.g., discrimination by the health facility, unfriendly services, inconvenient services (e.g., long wait times, asked to come back too frequently), faith healing, etc.]? How is the partner or country team working to address these issues and reengage these patients on life-saving ART?
- 3. What percentage of IIT patients (patients with no clinical contact for ≥ 28 days) received an active follow-up visit during the reporting period?
- 4. What is being done to address facilities with above average mortality? Or a higher than average number of patients who were untraceable?

Data visualization & use examples:

Program Loss by Outcome and Age/Sex:



TX_NEW		
Description:	Number of adults and children newly enrolled on antiretroviral therapy (ART)	
Numerator:	Number of adults and children newly enrolled on antiretroviral therapy (ART)	The indicator measures the ongoing scale-up and uptake of ART programs.
Denominator:	N/A	
Indicator changes (MER v2.6.1 to v2.7):	The numerator was expanded to include disa	aggregation by CD4 count by Age/Sex.
Reporting level:	Facility	
Reporting frequency:	Quarterly	
How to use:	The indicator measures the ongoing scale-up and uptake of ART programs. This measure is critical to monitor along with number of patients currently on ART in relation to the number of PLHIV that are estimated to be eligible for treatment to assess progress in the program's response to the epidemic in specific geographic areas and populations as well as at the national level. This is particularly critical in the context of current revisions to country- specific ART eligibility.	
	Reporting the number of new patients enrolled of program levels is critical to monitoring the HIV set between HIV diagnosis and initiating ART.	
	Disaggregation of new on ART by age/sex at ART initiation, and breastfeeding status at ART initiation, is important to understand the percentage of new ART initiations coming from priority populations. Note that pregnancy status at ART initiation is captured in the PMTCT ART indicator.	
		maller facilities without access to molecular
How to collect:	 Facility ART registers/databases, program monitor. The numerator can be generated by counting enrolled in ART in the reporting period, in accomprotocol (or WHO/UNAIDS standards). Patients who transfer in from another facility. Patients who have been off treatment for >2 TX_RTT. They should not be counted in TX_N Children under 5 years of age who are positive advanced HIV per WHO guidelines, thus CD4 NEW is a state defined by an individual initial expected that the characteristics of new parallife-long ART. For example, patients who reward and provided in the characteristics of new parallife-long ART. For example, patients who reward individuals reached with this indicator. 	ring tools, or drug supply management systems. If the number of adults and children who are newly cordance with the nationally approved treatment If the number of adults and children who are newly cordance with the nationally approved treatment If the number of adults and particular and par
		t women with HIV initiating lifelong ART through Γ under TX_CURR.
	indicator but not in PMTCT_ART.	c 2. castreeding should be counted under this
	See Appendix J for a visual representation of TX_	CURR, TX_ML, TX_NEW, and TX_RTT.

Key Populations (KPs):

Both KP-specific and clinical partners should complete these KP disaggregations, but only if safe to maintain these files and to report. Reporting of the key population disaggregation should be consistent with what is described under the KP_PREV "How to review for data quality" section on mutual exclusivity of an individual who falls under multiple KP categories (e.g., FSW who injects drugs). In such instances, the individual should only be reported in ONE KP disaggregation category with which this person is most identified. See Appendix A to support the identification of key populations at service delivery.

The first priority of data collection and reporting of treatment among key populations must be to <u>do</u> <u>no harm</u>. These data must be managed confidentially to ensure the identities of individuals are protected and to prevent further stigma and discrimination of key populations.

How to review for data quality:

 Numerator ≥ subtotal of each disaggregation: The total number of adults and children newly enrolled on ART should be greater or equal to the sum of all the age/sex disaggregations and pregnancy/breastfeeding status.

Numerator Disaggregations:

Confirm that TX_CURR ≥ TX_NEW.

How to calculate annual total:

Sum results across quarters

Disaggregations:

Numerator Disaggregations:		
Disaggregate Groups	Disaggregates	
CD4/Age/Sex [Required]	 CD4: <200: 5-9 M/F, 10-14 M/F, 15-19 M/F, 20-24M/F, 25-29 M/F, 30-34 M/F, 35-39 M/F, 40-44 M/F, 45-49 M/F, 50-54 F/M, 55-59 F/M, 60-64 F/M, 65+ F/M, Unknown Age M/F CD4: ≥200: 5-9 M/F, 10-14 M/F, 15-19 M/F, 20-24M/F, 25-29 M/F, 30-34 M/F, 35-39 M/F, 40-44 M/F, 45-49 M/F, 50-54 F/M, 55-59 F/M, 60-64 F/M, 65+ F/M, Unknown Age M/F Unknown CD4: <1 F/M, 1-4F/M, 5-9 M/F, 10-14 M/F, 15-19 M/F, 20-24M/F, 25-29 M/F, 30-34 M/F, 35-39 M/F, 40-44 M/F, 45-49 M/F, 50-54 F/M, 55-59 F/M, 60-64 F/M, 65+ F/M, Unknown Age M/F 	
Breastfeeding status at ART initiation [Required]	Breastfeeding at initiation of ART	
Key Population Type [Required]	 People who inject drugs (PWID) Men who have sex with men (MSM) Transgender people (TG) Female sex workers (FSW) People in prison and other closed settings 	
Focused Population [Optional]	Focused population	
	Denominator Disaggregations:	
Disaggregate Groups	Disaggregates	
N/A	N/A	

Disaggregate descriptions & definitions:

Age/Sex: Age is defined as the age of the patient at the date of initiation on ART, not the age at the date of reporting.

Children Under 5 years: All children under 5 years of age do not require CD4 count testing according to WHO guidance and should be recorded under Unknown CD4 disaggregate.

Focused population disaggregate: A focused population is a historically underserved population, including, but not limited to, individuals of a historically underserved race/ethnicity or tribal population. A focused population is not a key population (although individuals may be members of both), but rather a population of significant interest within an OU that is not tracked elsewhere within MER. Country teams may opt to use this disaggregate where relevant and feasible. Prior to entering data, the country team should contact their PEPFAR Program Manager and GHSD-PEPFAR approval.

PEPFAR-support definition:

Standard definition of DSD and TA-SDI used.

<u>Provision of key staff or commodities for PLHIV receiving ART includes</u>: the provision of key staff and/or commodities can include ongoing procurement of critical commodities, such as ARVs, or funding for salaries of HCW who deliver HIV treatment services. Staff who are responsible for the completeness and quality of routine patient records (paper or electronic) can be counted here; however, staff who exclusively fulfill MOH and donor reporting requirements cannot be counted.

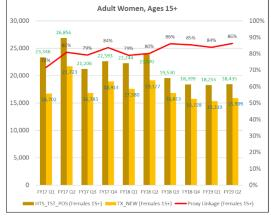
Ongoing support for PLHIV receiving ART service delivery improvement includes: clinical mentoring and supportive supervision of staff at HIV sites providing ART, support for quality improvement activities, patient tracking system support, routine support of ART M&E and reporting, commodities consumption forecasting and supply management.

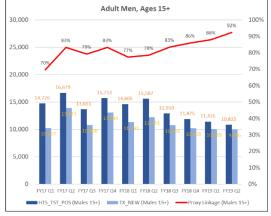
Guiding narrative questions:

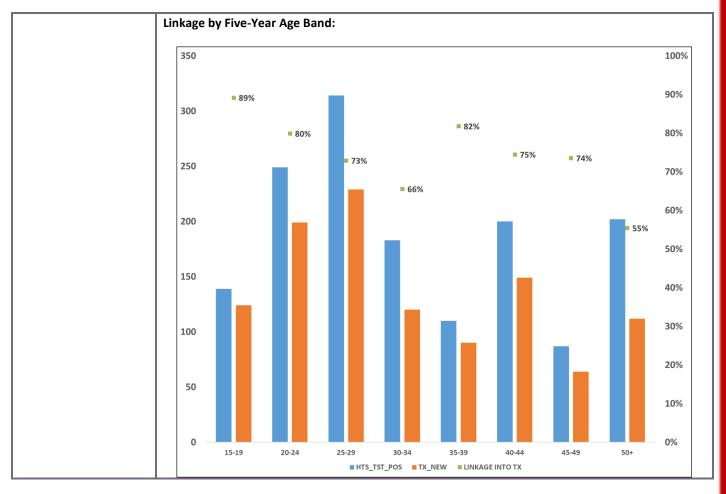
- 1. If TX NEW does NOT equal HTS TST POS, explain why.
- 2. If TX NEW result is markedly different from targets, explain why.
- 3. Describe your rationale for reporting TX_NEW vs. TX_RTT. How are you ensuring that patients that transferred in, experienced an interruption in treatment (IIT), or stopped treatment are NOT being counted in TX_NEW at the time they reinitiate treatment?

Data visualization & use examples:

HTS_TST_POS, TX_NEW, and Linkages by Age and Sex Over Time:







TX_RTT		
Description:	Number of ART patients who experienced an interruption in treatment (IIT) during any previous reporting period, who successfully restarted ARVs within the reporting period and remained on treatment until the end of the reporting period.	
Numerator:	Number of ART patients who experienced IIT during any previous reporting period, who successfully restarted ARVs within the reporting period and remained on treatment until the end of the reporting period.	These are individuals who were previously on ART who restarted ARVs after being off treatment for ≥28 days (and therefore experienced IIT).
Denominator:	N/A	
Indicator changes (MER v2.6.1 to v2.7):	The numerator was expanded to include disagram	ggregation by CD4 count by Age/Sex.
Reporting level:	Facility	
Reporting frequency:	Quarterly	
How to use:	· ·	

leveraging best practices at sites that successfully and efficiently bring patients back to care. Additionally, this disaggregate will be helpful forproviding high level oversight for clinical outcomes.

The CD4 result returned disaggregate for restarting or reinitiating on ART allows for targeted programming directed at reducing mortality from advanced HIV disease. Same day ART initiation should not be delayed due to pending CD4 results. If CD4 results are pending longer than 1 week, they should report patient under "Unknown CD4 result" disaggregate. For smaller facilities without access to molecular testing, there will be majority of results in Unknown CD4 disaggregate.

How to collect:

When a patient experiences interruption in treatment (i.e., more than 28 days since their most recent expected clinical contact), the clinic or other related staff should attempt to reach and reengage the patient as soon as possible. A patient is counted under TX_RTT in the reporting period in which the patient returns to treatment and restarts ARVs.

To be counted under TX_RTT, the patient must be returned to treatment during the current reporting period, and they must remain alive and on treatment until the end of the reporting period. Additionally, a patient should not have been counted under TX_CURR in the previous reporting period. The reason for not being counted under TX_CURR in the previous reporting period could include having experienced IIT in the previous reporting period, having experienced IIT at an earlier time point, or having stopped/refused treatment.

A newly initiated patient who experiences IIT and is returned to treatment within the same reporting period should not be counted in TX_RTT. A newly initiated patient who experiences IIT and is not on treatment at the end of a reporting period may be counted in TX_RTT during the next reporting period only if they are successfully returned to treatment during that next reporting period.

A patient should not be counted as TX_RTT if they have been traced and returned to treatment within 28 days of the last expected contact (clinical or ARV pick up). Furthermore, a patient should not be counted as TX_RTT if they do not remain current on ART at the end of the reporting period. For example, if a patient returns in the current reporting period after experiencing IIT in the previous reporting period, but again experiences IIT by the end of the current reporting period, the patient should not be counted as part of TX_RTT within the same reporting period.

- A patient who is counted on TX_RTT must be counted in TX_CURR in the same reporting period.
- A patient who was counted in TX_CURR in the previous reporting period cannot becounted in TX_RTT in the current reporting period.
- A patient cannot be counted on TX_NEW and TX_RTT in the same reporting period.
- A patient cannot be counted on TX ML and TX RTT in the same reporting period.
- A patient counted in TX_RTT should have been counted in TX_ML at some point intime, but not necessarily in the previous reporting period.

IIT is defined as no clinical contact or ARV drug pickup for greater than 28 days since the last expected contact. Clinical contact is defined as reporting to the clinic for ART pick-up or clinical assessment, or a documented community visit with a community health worker or peer from an ART refill group.

Both TX_ML and TX_RTT have disaggregates on interruption in treatment. The TX_ML IIT disaggregate reflects the amount of time that a patient was on treatment when they experienced an interruption in treatment. The TX_RTT IIT disaggregate reflects the duration of interruption in treatment prior to being returned to treatment.

See Appendix J for a visual representation of TX_CURR, TX_ML, TX_NEW, and TX_RTT.

Key Populations (KPs):

Both KP-specific and clinical partners should complete these KP disaggregations, but only if safe to maintain these files and to report. Reporting of the key population disaggregation should be consistent with what is described under the KP_PREV "How to review for data quality" section on mutual exclusivity of an individual who falls under multiple KP categories (e.g., FSW who injects drugs). In such instances, the individual should only be reported in ONE KP disaggregation category with which this person is most identified. See <u>Appendix A</u> to support the identification of key

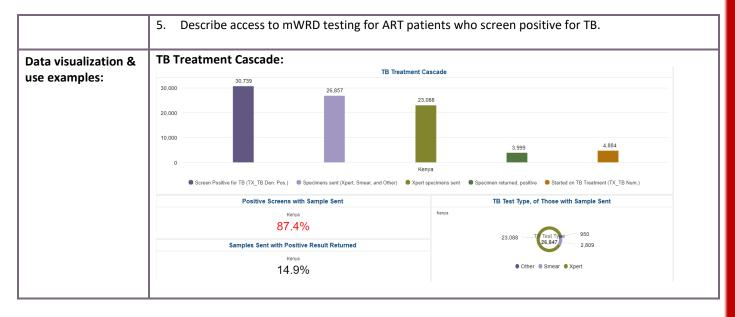
	populations at service delivery. The first priority of data collection and reporting of treatment among key populations must be to <u>do no harm</u> . These data must be managed confidentially to ensure the identities of individuals are protected and to prevent further stigma and discrimination of key populations.	
How to review for data quality:	Confirm that TX_CURR ≥ TX_RTT.	
How to calculate annual total:	Data for this indicator can be summed across reporting periods.	
Disaggregations:		Numerator Disaggregations:
	Disaggregate Groups	Disaggregates
	CD4 Result/Age/Sex [Required]	 CD4: <200: 5-9 M/F, 10-14 M/F, 15-19 M/F, 20-24M/F, 25-29 M/F, 30-34 M/F, 35-39 M/F, 40-44 M/F, 45-49 M/F, 50-54 F/M, 55-59 F/M, 60-64 F/M, 65+ F/M, Unknown Age M/F CD4: ≥200:
		 5-9 M/F, 10-14 M/F, 15-19 M/F, 20-24M/F, 25-29 M/F, 30-34 M/F, 35-39 M/F, 40-44 M/F, 45-49 M/F, 50-54 F/M, 55-59 F/M, 60-64 F/M, 65+ F/M, Unknown Age M/F
		 Unknown CD4: <1 M/F, 1-4 M/F, 5-9 M/F, 10-14 M/F, 15-19 M/F, 20-24M/F, 25-29 M/F, 30-34 M/F, 35-39 M/F, 40-44 M/F, 45-49 M/F, 50-54 F/M, 55-59 F/M, 60-64 F/M, 65+F/M, Unknown Age M/F Not Eligible for CD4: <1 M/F, 1-4 M/F, 5-9 M/F, 10-14 M/F, 15-19 M/F, 20-
		24M/F, 25-29 M/F, 30-34 M/F, 35-39 M/F, 40-44 M/F, 45-49 M/F, 50-54 F/M, 55-59 F/M, 60-64 F/M, 65+ F/M, Unknown Age M/F
	Key Population Type [Required]	 People who inject drugs (PWID) Men who have sex with men (MSM) Transgender people (TG) Female sex workers (FSW) People in prison and other closed settings
	Duration of treatment interruption before returning to treatment [Required]	 Experienced treatment interruption of <3 months before returning to treatment Experienced treatment interruption of 3-5 months before returning to treatment Experienced treatment interruption of 6+ months before returning to treatment
		Denominator Disaggregations:
	Disaggregate Groups	Disaggregates
Disaggregate descriptions & definitions:	were returned to treatmer months intervals. Duratior between the missed appoi	N/A erruption: This disaggregate is used to track how long patients who not experienced an interruption in ART by <3 months, 3-5 months, or 6+ of interruption in treatment should be measured by the time period intment that triggered IIT and theappointment where the patient was per example, if a patient misses a clinical contact on March 1, has no

	clinical contact for 28 days, and returns to treatment on April 1, their total duration of IIT would be 31 days. They would be counted in the <3 month "duration of IIT" disaggregate for TX_RTT.
	Children Under 5 years:
	All children under 5 years of age do not require CD4 testing according to WHO guidance, and should
	be recorded under Unknown CD4 disaggregate.
PEPFAR-support	Standard definition of DSD and TA-SDI used.
definition:	Provision of key staff or commodities for PLHIV receiving ART include: the provision of key staff and/or commodities can include ongoing procurement of critical commodities, such as ARVs, or funding for salaries of HCW who deliver HIV treatment services. Staff who are responsible for the completeness and quality of routine patient records (paper or electronic) can be counted here; however, staff who exclusively fulfill MOH and donor reporting requirements cannot be counted. Ongoing support for PLHIV receiving ART service delivery improvement includes: clinical mentoring and supportive supervision of staff at HIV sites providing ART, support for quality improvement activities, patient tracking system support, routine support of ART M&E and reporting, commodities consumption forecasting and supply management.
Guiding narrative questions:	How long were people off ARV? What percentage of PLHIV returned to care were off ARVs for 12 months or more? What interventions supported their return to care? What portion of an increase in TX_CURR is attributable to TX_RTT (vs. TX_NEW) in the reporting period?
	3. Taken together, what does TX_NEW, TX_ML, TX_CURR, TX_NET_NEW, TX_RTT, and TX_PVLS tell you about the quality of the treatment program at the facility?

ТХ_ТВ			
Description:	Proportion of ART patients screened for TB in the semiannual reporting period who start TB treatment.		
Numerator:	Number of ART patients who were started on TB treatment during the semiannual reporting period. The numerator can be generated by counting number of screened ART patients who were diagnosed with TB and started on anti-TB therefore during the reporting period.		
Denominator:	Number of ART patients who were screened for TB at least once during the semiannual reporting period.	The denominator can be generated by counting the number of ART patients who were screened for TB at least once during the reporting period.	
Indicator changes (MER v2.6.1 to v2.7):	 New disaggregate for type of TB screening to record Symptom Screen (alone), CXR (chest x-ray) or mWRD (molecular WHO-recommended rapid diagnostic testing). This new disaggregate aligns with the WHO recommendation to use CXR or mWRD in combination with WHO four-symptom screen (W4SS) to optimize TB case detection among people living with HIV (PLHIV), including those who are asymptomatic. Expanded age bands from coarse age bands to fine age bands. Clarified definitions of TB screen result by screening type. 		
Reporting level:	Facility		
Reporting frequency:	Semi-Annually		
How to use:	This indicator documents the TB screening of ART patients as well as the proportion who were diagnosed and started on TB therapy. The disaggregates demonstrate the cascade from screening to testing and can be used to identify gaps and challenges in TB diagnostic activities.		
How to collect:	diagnosed and started on TB therapy. The disaggregates demonstrate the cascade from screening to		

	Further information on how to use and collect these data is provided by WHO in the following guidelines: "Latent Tuberculosis Infection: Updated and Consolidated Guidelines for Programmatic Management."		
How to review for data quality:	Only one disaggregation type is used for age (fine disaggregates). Numerator ≥ subtotal of each of the disaggregations.		
How to calculate annual total:	TX_TB Denominator is a snapshot indicator (i.e., the APR calculation = Q4) because it is intended to capture whether a clinical event (screening) happened within the reporting period. This is why TX_TB Denominator should be compared to TX_CURR, another snapshot indicator. Note that the TX_TB Numerator, if analyzed on its own, could be summed across semiannual time periods to determine the number of ART patients who were started on TB treatment during the fiscal year.		
Disaggregations:		Numerator Disaggregations:	
	Disaggregate Groups	Disaggregates	
	ART Status (Already/New on ART) by Age/Sex [Required]	 Number of patients starting TB treatment who newly started ART during the reporting period: <1 F/M, 1-4 F/M, 5-9 F/M, 10-14 F/M, 15-19 F/M, 20-24 F/M, 25-29 F/M, 30-34 F/M, 35-39 F/M, 40-44 F/M, 45-49 F/M, 50-54 F/M, 55-59 F/M, 60-64 F/M, 65+ F/M, Unknown Age F/M Number of patients starting TB treatment who were already on ART prior to the start of the reporting period: <1 F/M, 1-4 F/M, 5-9 F/M, 10-14 F/M, 15-19 F/M, 20-24 F/M, 25-29 F/M, 30-34 F/M, 35-39 F/M, 40-44 F/M, 45-49 F/M, 50-54 F/M, 55-59 F/M, 60-64 F/M, 65+ F/M, Unknown Age F/M 	
	Denominator Disaggregations:		
	Disaggregate Groups	Disaggregates	
	Type of Screening	Number of patients that were screened for TB at least once	
		during the reporting period with these types of screening: Symptom Screen (alone) CXR mWRD	
	Start of ART by Screen Result by Age/Sex [Required] Specimen Sent	 Symptom Screen (alone) CXR mWRD New on ART/Screen Positive: <1 F/M, 1-4 F/M, 5-9 F/M, 10-14 F/M, 15-19 F/M, 20-24 F/M, 25-29 F/M, 30-34 F/M, 35-39 F/M, 40-44 F/M, 45-49 F/M, 50-54 F/M, 55-59 F/M, 60-64 F/M, 65+ F/M, Unknown Age F/M New on ART/Screen Negative: <1 F/M, 1-4 F/M, 5-9 F/M, 10-14 F/M, 15-19 F/M, 20-24 F/M, 25-29 F/M, 30-34 F/M, 35-39 F/M, 40-44 F/M, 45-49 F/M, 50-54 F/M, 55-59 F/M, 60-64 F/M, 65+ F/M, Unknown Age F/M Already on ART/Screen Positive: <1 F/M, 1-4 F/M, 5-9 F/M, 10-14 F/M, 15-19 F/M, 20-24 F/M, 25-29 F/M, 30-34 F/M, 35-39 F/M, 40-44 F/M, 45-49 F/M, 50-54 F/M, 55-59 F/M, 60-64 F/M, 65+ F/M, Unknown Age F/M Already on ART/Screen Negative: <1 F/M, 1-4 F/M, 5-9 F/M, 10-14 F/M, 15-19 F/M, 20-24 F/M, 25-29 F/M, 30-34 F/M, 35-39 F/M, 40-44 F/M, 45-49 F/M, 50-54 F/M, 55-59 F/M, 60-64 F/M, 65+ F/M, Unknown Age F/M Number of ART patients who had a specimen sent for bacteriologic 	
	by Age/Sex [Required]	 Symptom Screen (alone) CXR mWRD New on ART/Screen Positive: <1 F/M, 1-4 F/M, 5-9 F/M, 10-14 F/M, 15-19 F/M, 20-24 F/M, 25-29 F/M, 30-34 F/M, 35-39 F/M, 40-44 F/M, 45-49 F/M, 50-54 F/M, 55-59 F/M, 60-64 F/M, 65+ F/M, Unknown Age F/M New on ART/Screen Negative: <1 F/M, 1-4 F/M, 5-9 F/M, 10-14 F/M, 15-19 F/M, 20-24 F/M, 25-29 F/M, 30-34 F/M, 35-39 F/M, 40-44 F/M, 45-49 F/M, 50-54 F/M, 55-59 F/M, 60-64 F/M, 65+ F/M, Unknown Age F/M Already on ART/Screen Positive: <1 F/M, 1-4 F/M, 5-9 F/M, 10-14 F/M, 15-19 F/M, 20-24 F/M, 25-29 F/M, 30-34 F/M, 35-39 F/M, 40-44 F/M, 45-49 F/M, 50-54 F/M, 55-59 F/M, 60-64 F/M, 65+ F/M, Unknown Age F/M Already on ART/Screen Negative: <1 F/M, 1-4 F/M, 5-9 F/M, 10-14 F/M, 15-19 F/M, 20-24 F/M, 25-29 F/M, 30-34 F/M, 35-39 F/M, 40-44 F/M, 45-49 F/M, 50-54 F/M, 55-59 F/M, 60-64 F/M, 65+ F/M, Unknown Age F/M 	

	Desitive Describ Deturned Number of ADT estimate who had a resitive result returned for		
	Positive Result Returned Number of ART patients who had a positive result returned for [Required] bacteriologic diagnosis of active TB disease.		
Disaggregate	Age/Sex by ART Status:		
descriptions & definitions:	 Number of patients starting TB treatment who newly started ART during the reporting period: These individuals initiated TB treatment within 6 months of being enrolled on ART. Number of patients starting TB treatment who were already on ART prior to the start of the reporting period: These individuals initiated TB treatment at least 6 months (or longer) after being enrolled on ART. 		
	Type of Screening:		
	 Symptom Screen: patients who received symptom screening alone (without CXR, or mWRD, or other methods). A screening is considered positive if a patient reports at least one or more W4SS symptom during the reporting period. Screening negative is the absence of any of the symptoms at all clinical encounters. 		
	• CXR: patients who received a CXR for screening purposes, with or without symptom screening. A screening is considered positive if a CXR is suggestive of TB. All other results should be reported as a negative screening.		
	 mWRD: patients who received an mWRD for screening purposes, with or without symptom screening. A screening is considered positive if Mycobacterium Tuberculosis (MTB) is detected and negative if MTB is not detected. All other unsuccessful results (invalid, indeterminate RIF, error) should not be reported, but instead followed up with repeat sample collection and testing, and any successful repeat results reported as positive or negative. Patients with a positive mWRD result will not need further diagnostic tests and should start TB treatment. 		
	Age/Sex/Start of ART and Screen Result by Fine Age/Sex Disaggregates:		
	 Age/Sex/New on ART/Screen Positive: The number of patients who started ART in the reporting period and screened positive (according to the appropriate "Type of Screening" definition above) during the reporting period. 		
	 Age/Sex/New on ART/Screen Negative: The number of patients who started ART in the reporting period and who did not screen positive for TB during the reporting period. Age/Sex/Already on ART/Screen Positive: The number of patients who were on ART prior to the 		
	reporting period and who screened positive (according to the appropriate "Type of Screening" definition above) during the reporting period.		
	 Age/Sex/Already on ART/Screen Negative: The number of patients who were on ART prior to the reporting period and who did not screen positive for TB during the reporting period. 		
PEPFAR-support	Standard definition of DSD and TA-SDI used.		
definition:	Provision of key staff or commodities for routine HIV-related services includes: ongoing provision of critical re-occurring costs or commodities (such as ARVs, TB preventive therapy and diagnostic/screening tests) or funding of salaries or provision of Health Care Workers for HIV clinic services. Staff responsible for maintaining patient records in both HIV and TB clinics are included in this category; however, staff responsible for fulfilling reporting and routine M&E requirements are not		
	included.		
	Ongoing support for patients receiving routine HIV-related services includes: training of HIV service providers, clinical mentoring and supportive supervision of staff at HIV sites, infrastructure/renovation of facilities, support of HIV service data collection, reporting, data quality, QI/QA of HIV services support, ARV and IPT consumption forecasting and supply management, support of lab clinical.		
Guiding narrative questions:	 If the denominator does not roughly equal TX_CURR, please describe the main reasons. If there are issues with reporting the disaggregations, please describe. If there are issues with performance (e.g., if specimens are not sent for all persons who screened positive (excluding those who screened positive via mWRD), or if the numerator doesn't equal or exceed positive specimen returned), what are they and how can they be addressed? Are the patients in the numerator all receiving care from PEPFAR-supported sites? Are they receiving TB and HIV care from the same site? 		



VIRAL SUPPRESSION INDICATORS



Description:	Percentage of ART patients with a suppressed viral load (VL) result (<1000 copies/ml) documented in		
Numerator:	the medical or laboratory records/laboratory information systems (LIS) within the past 12 months • If there is more than one VL result for a patient		
Numerator:	Number of ART patients with suppressed VL results (<1,000 copies/ml) documented in the medical or laboratory records/LIS within the past 12 months	during the past 12 months, report the most recent result. Only patients who have been on ART for at least 3 months should be considered.	
Denominator:	Number of ART patients with a VL result documented in the medical or laboratory records/LIS within the past 12 months.	Only patients who have been on ART for at least 3 months should be considered.	
Indicator changes (MER v2.6.1 to v2.7):	Removed the routine vs. target testing indicator disaggregate		
Reporting level:	Facility		
Reporting frequency:	Quarterly		
How to use:	Viral Load Suppression Outcomes: This indicator monitors the proportion of documented viral load results from adult and pediatric ART patients who have been on ART for at least 3 months (or according to national guidelines) with a suppressed result (<1,000 copies/ml). This allows ART programs to monitor individual and overall programmatic response to ART as measured by virologic suppression. This indicator will provide data on patients who have a viral load (VL) test in the past 12 months and the percentage who were virally suppressed at the most recent test. Viral Load Testing Coverage: Comparison of the denominator for this indicator with the result for TX_CURR from 6 months earlier (i.e., 2 quarters prior) can be used to crudely estimate VL testing coverage supported by PEPFAR. For example, a comparison may be made between the FY20 Q1 denominator for TX_PVLS and FY19 Q3 TX_CURR, given that patients newly initiating ART and included in TX_CURR in FY19 Q4 and FY20 Q1 may not be eligible for a viral load test. In calculating this estimate, it is important to ensure that individuals, not tests, are being reported for TX_PVLS. Analyzing both VL testing coverage and suppression rates by geography, sub-population, and implementing mechanisms is essential for program management and quality of care. Real-time review of VL results should trigger an immediate response to follow-up on patients who are not suppressed (i.e., VL ≥1000 copies/mL).		
How to collect:	Pregnant Women Viral Load Testing Coverage Considerations: VL testing coverage for pregnant women can be estimated by comparing the TX_PVLS denominator "Pregnant" disaggregate to the sum of the last 4 quarters of PMTCT_ART "Already on ART" disaggregate. This coverage calculation may underestimate the number of pregnant women that nee a viral load test as it does not include pregnant women newly initiating ART. When country level guidance indicates a viral load test for pregnant women newly initiating ART, the coverage denominator should include both PMTCT_ART "New on ART" and PMTCT_ART "Already on ART." TX_PVLS only includes the most recent viral load test, but a patient's pregnancy and breastfeeding status changes over time. For example, when considering VL testing coverage proxy calculations, a patient with a VL test during pregnancy may not be included in the pregnancy disaggregate, if the patient's most recent VL test was during breastfeeding or after breastfeeding cessation. This indicator should be collected from clinical sources (e.g., electronic or paper patient records), where possible, to ensure de-duplicated patient counting and receipt of results to inform patient care Ideally, data for this indicator should be collected from an electronic medical records system (EMR) to		

minimize data collection errors and ensure that results are informing patient care. If data collection from an EMR is not possible, indicator data maybe collected from paper-based registers or reports that reflect the VL results. If standard patient registers do not contain all the required information, individual patient records should be reviewed.

If a clinical source does not exist or does not contain the desired information, data may be extracted from an electronic laboratory information system (LIS). VL results from an LIS must be linked to back to the individual patients and their record at sites.

NOTE: If patient-linked VL results from LIS are used for reporting, it is incumbent that the implementing partner ensure this information is transcribed into the patient record for timely VL results utilization/patient management.

The data source used for reporting on this indicator should be specified and data reported should be de-duplicated and used to inform patient care at sites. If the LIS is used, please explain why clinical sources could not be used to report on this indicator in the narrative (see guiding narrative question section below).

VL results should be reported for patients who have been on ART for at least 3 months (or according to national guidelines). It is important to ensure that the data sources used to collect and aggregate data are updated to be able to report VL results data for patients who have been on ART for at least 3 months.

Beginning in FY19, this indicator moved from annual to quarterly collection. The reporting period still covers a 12-month period and may include data from the previous fiscal year (see visual below). For example, when reporting data in FY20 Q1, country teams would be required to report data for January – September of FY19 and October – December of FY20.

TV DVI C Demanting		FY 2019			FY 2	.020	
TX_PVLS Reporting Timeframe	FY19 Q2	FY19 Q3	FY19 Q4	FY20 Q1	FY20 Q2	FY20 Q3	FY20 Q4
Timerranie	Jan Feb Mar	Apr May Jun	July Aug Sep	Oct Nov Dec	Jan Feb Mar	Apr May Jun	Jul Aug Sep
FY20 Q1 Reporting	FY20 Q1: 12 Months Reporting						
FY20 Q2 Reporting			FY20 Q2: 12 Mc	onths Reporting			
FY20 Q3 Reporting				FY20 Q3 12 Mo	nths Reporting		
FY20 Q4 Reporting					FY20 Q4: 12 Mc	onths Reporting	

Only VL tests with recorded results and VL results that are linked back to patients should be included in the numerator and denominator of this indicator. This indicator should be reported for all PEPFAR-supported treatment sites (i.e., from all reporting TX_CURR). VL monitoring result utilization should be promoted for individual patient, site, and program use. If a PEPFAR-supported treatment site (i.e., a site that has reported TX_CURR) has not collected any samples for VL testing, "0" should be entered for both the numerator and denominator.

Where more than one result is available for the reporting period, the most recent result should be reported. Programs should describe the method(s) of data collection and the results de-duplication methodology utilized in their narratives.

Key Populations (KPs):

Both KP-specific and clinical partners should complete these KP disaggregations, but only if safe to maintain these files and to report. Reporting of the key population disaggregation should be consistent with what is described under the KP_PREV "How to review for data quality" section on mutual exclusivity of an individual who falls under multiple KP categories (e.g., FSW who injects drugs). In such instances, the individual should only be reported in ONE KP disaggregation category with which this person is most identified. See Appendix A to support the identification of key populations at service delivery.

The first priority of data collection and reporting of treatment among key populations must be to <u>do</u> <u>no harm</u>. These data must be managed confidentially to ensure the identities of individuals are protected and to prevent further stigma and discrimination of key populations.

How to review for data quality: How to calculate annual total:	 Denominator ≥ Numerator: The number of VL results from adults and children on ART must be greater than or equal to the number of VL results from adult and pediatric ART patients with a VL <1,000 copies/ml. Numerator = sum of the Age/Sex numerator disaggregate: The total number of VL results from adult and pediatric ART patients with a VL <1,000 copies/ml. TX_CURR ≥ TX_PVLS (D): TX_CURR should be greater than or equal to the number of adults and children on ART with VL results This is a snapshot indicator. Results are cumulative at each reporting period. 		
Disaggregations:	Numerator Disaggregations:		
	Disaggregate Groups	Disaggregates	
	Age/Sex [Required]	<1 F/M, 1-4 F/M, 5-9 F/M, 10-14 F/M, 15-19 F/M, 20-24 F/M, 25-29 F/M, 30-34 F/M, 35-39 F/M, 40- 44 F/M, 45-49 F/M, 50-54 F/M, 55-59 F/M, 60-64 F/M, 65+ F/M, Unknown Age F/M	
	Pregnant/Breastfeeding [Required]	PregnantBreastfeeding	
	Key Population Type [Required]	 People who inject drugs (PWID) Men who have sex with men (MSM) Transgender people (TG) Female sex workers (FSW) People in prison and other closed settings 	
	Denominator Disaggregations: Disaggregate Groups Disaggregates		
	Age/Sex [Required]	<1 F/M, 1-4 F/M, 5-9 F/M, 10-14 F/M, 15-19 F/M, 20-24 F/M, 25-29 F/M, 30-34 F/M, 35-39 F/M, 40-44 F/M, 45-49 F/M, 50-54 F/M, 55-59 F/M, 60-64 F/M, 65+ F/M, Unknown Age F/M	
	Pregnant/Breastfeeding [Required]	PregnantBreastfeeding	
	Key Population Type [Required]	 People who inject drugs (PWID) Men who have sex with men (MSM) Transgender people (TG) Female sex workers (FSW) People in prison and other closed settings 	
Disaggregate descriptions & definitions:	• N/A	, sapa para a sara a	
PEPFAR-support	Standard definition of DSD and	TA-SDI used.	
definition:	Provision of key staff or commodities for PLHIV on ART who receive VL monitoring includes: the provision of key staff and/or commodities can include ongoing procurement of critical commod such as ARVs, or funding for salaries of HCW who deliver VL monitoring services. Staff who are responsible for the completeness and quality of routine patient records (paper or electronic) can counted here; however, staff who exclusively fulfill MOH and donor reporting requirements can counted.		
	Ongoing support for PLHIV receiving ART VL monitoring improvement includes: clinical ment supportive supervision of staff at HIV sites providing ART and VL monitoring services, support quality improvement activities, patient tracking, enhanced adherence counseling system supports.		

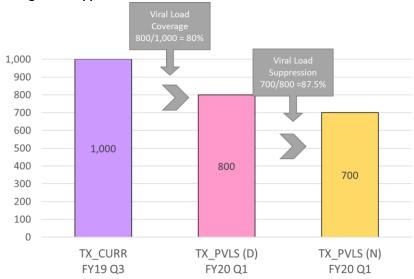
routine support of VL related M&E and reporting, VL related commodities consumption forecasting, and supply management

Guiding narrative questions:

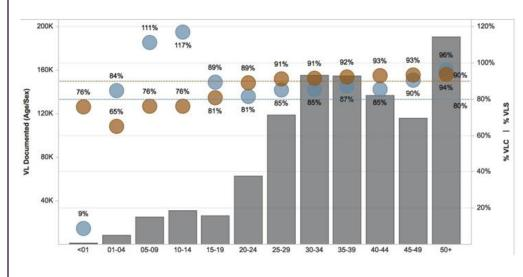
- 1. Briefly describe the VL testing algorithm used in country. Please ensure that the description includes any differences in the VL monitoring algorithm for different sub- populations (e.g., pregnant women, breastfeeding women, children, etc.).
- Specify and briefly describe the data sources used to report on this indicator (e.g., EMR, LIS, DHIS 2, etc.). If the LIS is used, please explain why clinical sources could not be used to report on this indicator.
- 3. What efforts are made to ensure individuals, not tests, are being reported (e.g., processes of deduplicating data to reflect unique individuals being tested and outcomes). Please describe the deduplication methodology used, if applicable.
- 4. Briefly provide explanation for low VL coverage at the OU-level, regional, by age/sex, or sub-population (pregnant and breastfeeding women, or key population).
- 5. Describe any association of ART regimen type with TX_PVLS.

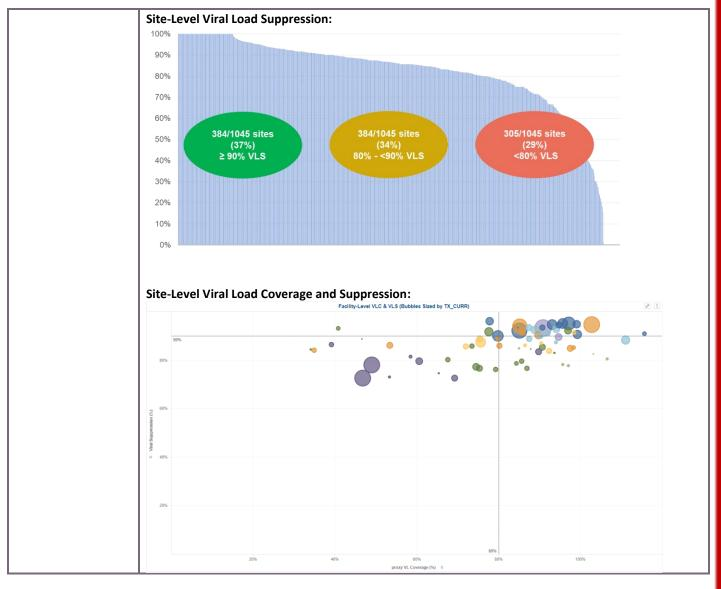
Data visualization & use examples:

Viral Load Coverage and Suppression Cascade:

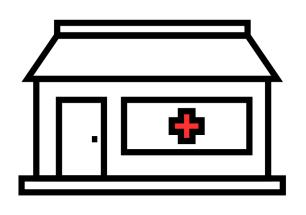


Viral Load Coverage and Suppression by Age and Sex:





HEALTH SYSTEMS INDICATORS



Description:	Number of new health workers who graduated from a pre-service training institution or program as a result of PEPFAR-supported strengthening efforts, within the reporting period, by select cadre		
Numerator:	Number of new health workers who graduated from a pre-service training institution or program as a result of PEPFAR-supported strengthening efforts, within the reporting period, by select cadre	The numerator is the sum of new health workers from the host country who graduated from a preservice training institution within the reporting period with full or partial PEPFAR support. Individuals may be in pre-service training over a number of years but can be counted as graduated when they have completed their program. Graduates do not need to attend a formal ceremony – completing the program and receiving documentation is sufficient.	
Denominator:	N/A		
Indicator changes (MER v2.6 to v2.6.1):	None		
Reporting level:	Above-Site		
Reporting frequency:	Annually		
How to use:	It is widely acknowledged that the lack of trained health workers is a major barrier to scaling up health services. The lack of a sufficient workforce in countries presents a serious challenge to every area of health. The data will tell us the number of new health workers who are available to enter the health workforce each year as a result of PEPFAR support.		
How to collect:	Training under this indicator is defined as "pre-service" training – the training of "new" health work (see definition below). Training generally occurs prior to the individual entering the health workforce in his or her new position (with the exception of certain training that may occur on-the job but that prepares health workers to function as a new cadre or with an expanded scope of practice in the health system). A health worker who advances to a higher cadre (e.g., a clinical assistant who completes training to become a clinical officer) shall be counted as a "new" health worker for the purposes of this indicator. The HRH goal is to expand the number of workers in the workforce and increase access to care through the advancement of current workers to higher level cadres through additional training and education.		
	Pre-service training institutions are university-based or affiliated schools of medicine, nursing, public health, social work, laboratory science, pharmacy, and other health-related fields. Non-professional or paraprofessional training would be any accredited and nationally recognized pre-service program that is a requirement for this cadre's entry into the workforce.		
"In-service" and "continuing education" training should not be included in the count for the but continue to be encouraged. These types of training may be captured by other indicato program areas (e.g., supply chain).			
	In order to count, the duration of training must meet or exceed a minimum of 6 months. For example, community health workers who receive a 3-month training course cannot be counted here. The training duration may be a combination of classroom and practical field time to arrive at 6 months.		
	A pre-service training program must be nationally accredited, or at the minimum meet national and international standards. The program must also have specific learning objectives, a course curriculum, expected knowledge, skills, and competencies to be gained by participants, as well as documented minimum requirements for course completion. The duration and intensity of training will vary by cadre; however, all training programs should have at a minimum the criteria listed above.		

Individuals may be in training over many reporting periods; however, only participants who have successfully completed their training should be counted.

Successful completion of training may be documented by diploma, certificate, or other evidence of completion of the program and subsequent eligibility to enter service.

Individuals not meeting these documented requirements should not be counted in this indicator.

"Health workers" refers to individuals involved in safeguarding and contributing to the prevention, promotion, and protection of the health of the population (both professional and auxiliary professionals). The categories below describe the different types of health workers to be considered under this indicator. This is not an exhaustive list of all health workers and position titles may vary from country to country. For the purposes of this indicator, health workers may include the following but is not limited to:

- Clinical professionals, including doctors, nurses, midwives, laboratory scientists, pharmacists, medical technologists, and psychologists. They usually have a tertiary education, and most countries have a formal method of certifying their qualifications.
- Clinical officers, medical and nursing assistants, lab and pharmacy technicians, auxiliary nurses, auxiliary midwives, T&C counselors. They should have completed a diploma or certificate program according to a standardized or accredited curriculum and support or substitute for universitytrained professionals.
- Workers in a health ministry, hospital and facility administrators, human resource managers, monitoring and evaluation advisors, epidemiologists, and other professional staff critical to health service delivery and program support.
- Social service workers including social workers, child and youth development workers, social welfare assistants.

PEPFAR support includes funding in the areas of curriculum development, teacher training and support, tuition/scholarships, infrastructure, materials/equipment, and practica/internships. For example, full or partial support of student tuition or scholarships, teacher salaries, and expansion/refurbishment of pre-service training facilities could all count under this indicator depending on the investment.

Data sources: MOH Human Resource Information Systems (HRIS), pre-service training institutions, Ministry of Education, Public Service, and/or private sector HRIS, Ministry of Social Welfare HRIS, professional boards and councils, alumni or graduate networks.

How to review for data quality:

N/A

How to calculate annual total:

N/A. Data is reported only once annually at Q4.

		- •	
Dica	GGr	gatio	nc.
Disa	SSI C	gatic	1113.

Numerator Disaggregations:		
Disaggregate Groups	Disaggregates	
By Cadre: [Required]	 Doctors Nurses Midwives Social Service Workers Laboratory Professionals Other 	
Denominator Disaggregations:		
Disaggregate Groups	Disaggregates	
N/A	N/A	

Disaggregate descriptions & definitions:	As a service delivery area indicator, the PEPFAR support categories of DSD and TA-SDI do not apply. To report results for this indicator, it is expected that PEPFAR provides support for this activity as defined below.
	 New health worker graduates of pre-service training institution or program will be counted as PEPFAR supported when PEPFAR is supporting the training of new health worker graduates, including: Tuition and fees - At least 50% of the students' tuition and fees were or will be provided by PEPFAR for at least 6 months of their education. Curriculum development – The students received or will receive training where PEPFAR curriculum development was essential to qualify them for their trained role. Infrastructure - The students received or will receive 6 months or more of education at an institution that could not have supported their education without PEPFAR-supported infrastructure improvements (classrooms, dormitories, utilities). Faculty support - The students received or will receive 6 months of more of education at an institution that could not have supported their education without one or more faculty members present and qualified due to PEPFAR support. Practica / internship support – The students would not have received or will not receive adequate practica or internship training without PEPFAR support (including transportation to or sufficient resources at the practicum facility). Materials / equipment - The students would not have received or will not receive education without materials or equipment (including books and supplies) provided by PEPFAR. PEPFAR educational programs (for non-university-based training institutions) - The students received or will receive their education in a PEPFAR-funded, non-university-based education program for one or more courses without which they would not graduate or be qualified for the intended role
PEPFAR-support definition:	No additional requirements needed outside of the standard definition.
Guiding narrative questions:	 For each cadre, describe nature of education (university, professional school), types of certification/accreditation (e.g., RN, LPN, ADN, BSN, NP, PA). For each cadre, describe how training is leading to employment and service gap filling and aligned to reaching HIV epidemic control.

LAB_PTCQI			
Description:	Number of PEPFAR-supported laboratory-based testing and/or Point-of-Care Testing (POCT) sites engaged in continuous quality Improvement (CQI) and proficiency testing (PT) activities.		
Numerator:	 Number of PEPFAR-supported laboratory-based testing and/or Point-of-Care Testing sites engaged in CQI activities. Number of PEPFAR-supported laboratory-based testing and/or Point-of-Care Testing sites engaged in PT activities. Number of specimens received for testing at all PEPFAR-supported laboratory-based testing and/or Point-of-Care Testing sites within a testing category. The numerator is generated by counting number of PEPFAR-supported laboratory testing and point-of-care testing sites from the properties of t	ory-based for each ement in of ratory-based	
Denominator:	N/A		
Indicator changes (MER v2.6.1 to v2.7):	 Reduced the number of CQI disaggregates to only capture information on participation in CQI and certification/accreditation and no longer capture information on external audits or audit scores. Reduced the number of PT disaggregates to only capture information on participation in PT and no longer capture information on PT performance. Changed the testing category of TB Xpert to TB molecular WHO-recommended diagnostic (mWRD). Added testing category TB LF-LAM. 		
Reporting level:	Facility		
Reporting frequency:	Annually		
How to use:	 Monitoring Engagement in CQI and PT: CQI and PT programs are critical to ensure efficient and quality assured laboratory testing. Monitoring testing sites' levels of engagement in CQI and PT enables the identification of facilities, geographic areas, andimplementing partners that may benefit from additional support related to laboratory quality. Engagement in CQI and PT may also be used to monitor progress over time (e.g., progress toward laboratory accreditation) and maintenance of quality assured laboratory testing. Recommendations for engagement in CQI and PT are outlined below. Implementing partners reporting data that do not meet these recommendationsshould be prepared to provide detailed explanations and action plans. 100% of laboratory-based testing sites participating in CQI and PT. >90% of POCT sites, particularly HIV serology/diagnostic testing sites, participating in CQI and PT; with the goal of all POCT sites participating in CQI and PT. Year-over-year increases in the proportions of testing sites achieving higher levelsof engagement in CQI (e.g., an increase in the proportion of accredited testing sites as compared to the previous year). Once saturation is achieved, it is critical that this indicator be used to monitor maintenance of CQI and PT programs. Providing Context for Testing Results: Levels of engagement in CQI and PT may be used to provide context for testing results at the facility, SNU, or OU levels. Testing results reported in an 		
	SNU where a low percentage of testing sites are engaged in CQI, for example, may infe degree of confidence than if the SNU had a high percentage of testing sites engaged in note that enrollment and achievement in CQI and PT programs are proxy indicators fo quality and provide an indication of quality practices rather than a direct measuremen quality at the site. • Monitoring Availability of Laboratory Services: The number of specimens received for	n CQI. Please or laboratory nt of testing	

testing category assesses the extent to which PEPFAR-supported laboratories and/or POCT sites are maintaining or expanding laboratory services. The number of specimens received may also be used to monitor the capacity of testing sites and scale- up efforts over time.

• Assessing the Clinic-Lab Interface: The number of specimens received for testing may be used in conjunction with other indicators to monitor the clinic-lab interface.

How to collect:

Which facilities are counted?

Collect data for the LAB_PTCQI indicator, both laboratory and POCT, at facilities with PEPFAR-supported laboratories or POCT sites. A PEPFAR-supported laboratory or testing site is defined as a facility that receives direct service delivery (DSD) or technical assistance for service delivery improvement (TA-SDI) from PEPFAR, is the recipient of specimens from PEPFAR-supported clinics, and/or receives proficiency testing panels via PEPFAR support. See definitions for 'laboratory' and 'POCT site' below.

How many laboratory-based testing sites are in the facility?

A facility may have one laboratory-based testing site (e.g., HIV Viral Load laboratory-based testing site), multiple laboratory-based testing sites with different testing categories (e.g., HIV Serology/Diagnostic and HIV Viral Load laboratory-based testing sites), and/or multiple laboratory-based testing sites with the same testing category (e.g., Two HIV Viral Load laboratory-based testing sites - each under a distinct entity/department within the facility).

How many POCT sites are in the facility?

A facility may have one POCT site (e.g., HIV Rapid Test POCT site), multiple POCT siteswith different testing categories (e.g., HIV Rapid Test POCT site and CD4 POCT site), and/or multiple POCT sites with the same testing category (e.g., Two HIV Serology/Diagnostic test POCT sites – one associated with the PMTCT program and the other associated with the TB program).

Where can data for this indicator be found?

Data on engagement in CQI and PT can be obtained from program records of PEPFAR- funded partners. Additionally, laboratory-based testing and POCT site-level documentation can be used to assess CQI and PT engagement. Data on the number of specimens received for testing can be obtained from specimen registers/logbooks and/or laboratory information systems (L.

How are data interpreted and reported (Laboratory-Based Testing)?

Identify the level of engagement in CQI activities for each laboratory-based testing site by choosing one of the following:

- Performs this test but does not participate in CQI (see definition of "CQI participation" below).
- Performs this test, participates in CQI, but is not fully accredited (see definition of "accreditation" below).
- Performs this test, participates in CQI, and is fully accredited.

Identify the level of engagement in PT activities for each laboratory-based testing site by choosing one of the following:

- Performs this test but does not participate in PT (see definition of "PT participation" below).
- Performs this test and participates in PT.

Sum the number of specimens received for testing at all POCT sites within a testing category. See definition for "specimens received for testing."

How are data interpreted and reported (Point-of-Care Testing)?

Identify the level of engagement in CQI activities for each POCT site by choosing one of the following:

- Performs this test but does not participate in CQI.
- Performs this test, participates in CQI, but has not been fully certified/accredited.
- Performs this test, participates in CQI, and has been fully certified/accredited.

Identify the level of engagement in PT activities for each POCT site by choosing one of the following:

Performs this test but does not participate in PT (see definition of 'PT participation' below).

Performs this test and participates in PT.

Sum the number of specimens received for testing at all POCT sites within a testing category. See definition for "specimens received for testing."

DEFINITIONS (LABORATORY-BASED TESTING SITES):

Laboratory:

- A. Having dedicated physical laboratory infrastructure
- B. Having dedicated trained laboratory professionals performing testing
- C. Conducting laboratory testing in one or more of the following areas:
 - a. Diagnosis of HIV infection with rapid test kits, EIA, WB, or other molecular methods
 - b. Infant Virologic Testing / Early Infant Diagnosis (IVT/EID)
 - c. HIV viral load
 - d. TB diagnostics: molecular WHO-recommended diagnostic (mWRD), LF-LAM, AFB, or culture
 - e. CD4
 - f. Rapid Test for Recent Infection

Note: If a point-of-care assay (such as a rapid diagnostic test or Pima CD4) is performed at a laboratory-based testing site, as defined above, data should be reported in the laboratory portion of the LAB_PTCQI indicator.

Laboratory-based testing site: A point within a facility (with a PEPFAR-supported laboratory) that performs one of the tests defined in the testing categories within a laboratory.

CQI Participation: CQI activities implement, improve, or maintain a Quality Management System (QMS). A functioning QMS is essential to provide accurate and reliable results with safety, efficiency, monitoring, and accountability throughout the testing process.

A laboratory-based testing site is counted as participating in CQI if they are engaged in activities within the testing category that are supported by a locally, nationally, regionally, or internationally recognized CQI or accreditation preparedness program.

Examples of recognized programs:

- A. Strengthening Laboratory Management Towards Accreditation (SLMTA)
- B. Other established programs that utilize an auditing process such as WHO AFRO Stepwise Laboratory Quality Improvement Process Towards accreditation (SLIPTA) stepwise processes or CDC/PAHO Caribbean Laboratory Quality Management System Stepwise Improvement Process towards Accreditation (CDC/PAHO LQMS-SIP).
- C. Locally-recognized basic laboratory quality management system programs
- D. Locally-recognized laboratory mentorship programs
- E. Participation in laboratory accreditation programs based on recognized laboratory standards such as African Society for Blood Transfusion (AfSBT), College of American Pathologists (CAP), or International Organization for Standardization (ISO).

Accreditation: Refers to accreditation by a national, regional, or internationally recognized accreditation body, such as College of American Pathologists (CAP), International Organization for Standardization (ISO) accreditation programs, regional accreditation bodies such as the South African National Accreditation System (SANAS), or other approved accreditation organizations. A laboratory-based testing site is assessed by a standardized set of criteria defined by an acceptable national, regional, or international organization. Accreditation certificates are a formal recognition that a laboratory is competent to perform clinical testing. Laboratory-based testing site accreditation status must be current.

PT Participation: Defined as enrollment/participation in at least one round of a local, national, regional, and/or international external quality assurance or proficiency testing program at any time during the reporting period.

Specimen received for testing: A specimen is received for testing if its arrival at the laboratory-based testing site was recorded in a register/logbook and/or LIS within the reporting timeframe. A specimen received for testing may or may not have been tested/analyzed.

DEFINITIONS (POINT-OF-CARE TESTING SITES):

POCT site:

- A. The site performs testing near or at the place of interaction with the patient/client.
- B. The site performs testing in an environment which does not have a formal laboratory infrastructure.
- C. Testing at the POCT site is performed by healthcare workers who may not be laboratorians.
- D. Conducting POCT in one or more of the following areas:
 - a. HIV rapid test
 - b. Infant Virologic Testing / Early Infant Diagnosis (IVT/EID)
 - c. HIV viral load
 - d. TB diagnostics: molecular WHO-recommended diagnostic (mWRD), LF-LAM, or AFB
 - e. CD4 testing
 - f. Rapid Test for Recent Infection

Notes: Sites conducting HIV rapid testing are considered POCT unless the testing is conducted in a laboratory (see definition of laboratory) by laboratorians. A laboratory-based testing site and POCT site may both be present at a facility. If a point-of-care assay (such as an HIV rapid test or Pima CD4) is performed at a laboratory-based testing site, CQI and PT data should be reported in the laboratory portion of the indicator (LAB_PTCQI (Laboratory)). LAB_PTCQI reporting only applies to facility-based testing. Data on CQI engagement, PT participation, or the number of specimens received for HIV rapid testing (or other POCT) that is conducted outside of a designated health facility (e.g., at a community-level service delivery point) should not be reported for LAB_PTCQI.

CQI Participation: A POCT site is counted as participating in CQI if they are engaged in activities within the defined test category that are supported by a locally, nationally, regionally, or internationally recognized CQI or certification preparedness program.

Examples of POCT CQI programs:

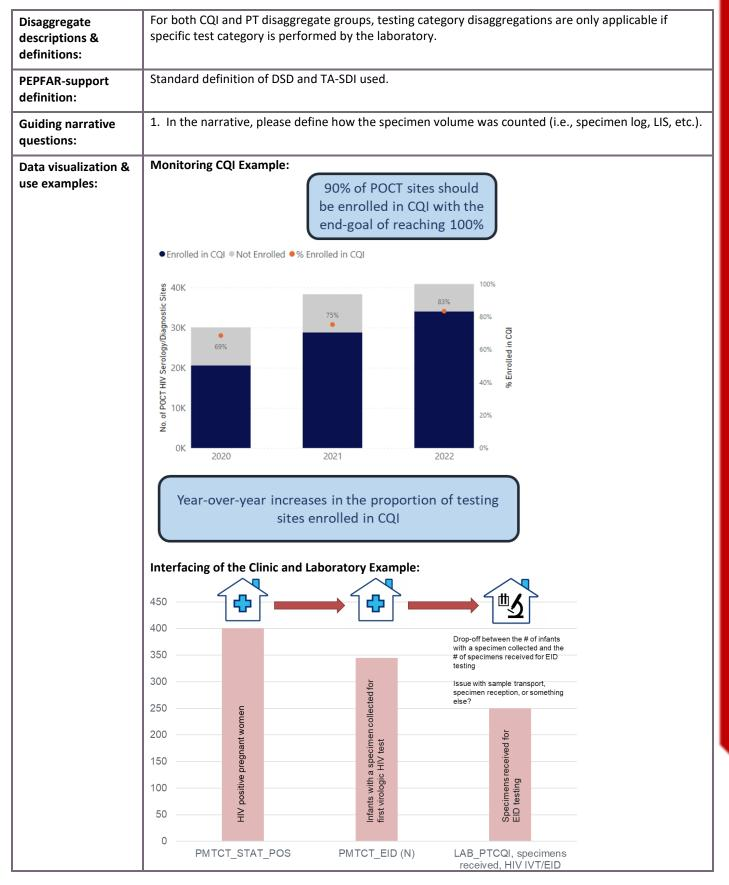
- A. Rapid Testing Continuous Quality Improvement (RT-CQI)
- B. Other established programs that utilize WHO/CDC Stepwise Process for Improving the Quality of HIV rapid testing (SPI-RT) or the WHO/CDC Stepwise process for Improving the Quality of HIV-Related Point-of-Care-Testing (SPI-POCT) Checklists to audit the POCT sites.
- C. Locally-recognized basic quality management system programs
- D. Locally-recognized laboratory mentorship programs

Certification/Accreditation: Refers to accreditation or certification by a national, regional or internationally recognized accreditation body, such as College of American Pathologists (CAP), International Organization for Standardization (ISO) accreditation programs, regional accreditation bodies such as the South African National Accreditation System (SANAS), local certification bodies, or other approved accreditation organizations. A point-of-care testing site is assessed by a standardized set of criteria defined by an acceptable local, national, regional, or international organization. Accreditation or certification certificates are a formal recognition that a point-of-care site is competent to perform clinical testing. Point-of-care testing site accreditation or certification status must be current.

PT Participation: Defined as enrollment or participation in at least one round of a local, national, regional, and/or international external quality assurance or proficiency testing program within the reporting period.

Specimen received for testing: A specimen is received for testing if its arrival at the POCT site was recorded in a register/logbook and/or LIS within the reporting timeframe. A specimen received for testing may or may not have been tested/analyzed.

How to review for data quality:	There is no total numerator for this indicator. Subtotals are automatically summed across the CQI and PT data elements for each laboratory-based testing category.	
How to calculate annual total:	N/A. Data is reported only once annually at Q4.	
Disaggregations:		Numerator Disaggregations:
	Disaggregate Groups	Disaggregates
	CQI at laboratory-based testing sites by test category: HIV serology/diagnostic testing, HIV IVT/EID, HIV Viral Load, TB mWRD, TB LF-LAM, TB AFB, TB Culture, CD4, Rapid Test for Recent Infection) [Required]	 How many sites perform this test but do not participate in CQI? How many sites perform this test, participate in CQI, but are not fully accredited? How many sites perform this test, participate in CQI, and are fully accredited?
	CQI at point-of-care-based testing sites by test category: HIV serology/diagnostic testing, HIV IVT/EID, HIV Viral Load, TB mWRD, TB LF-LAM, TB AFB, CD4, Rapid Test for Recent Infection) [Required]	 How many sites perform this test but do not participate in CQI? How many sites perform this test and participate in CQI, but are not fully certified/accredited? How many sites perform this test, participate in CQI, and are fully certified/audited?
	PT at laboratory-based testing sites by test category: HIV serology/diagnostic testing, HIV IVT/EID, HIV Viral Load, TB mWRD, TB_LF-LAM, TB AFB, TB Culture, CD4, Rapid Test for Recent Infection) [Required]	 How many sites performed this test but do not participate in PT? How many sites perform this test and participate in PT?
	PT at point-of-care testing sites by test category: HIV serology/diagnostic testing, HIV IVT/EID, HIV Viral Load, TB mWRD, TB_LF-LAM, TB AFB, CD4, Rapid Test for Recent Infection) [Required]	 How many sites performed this test but do not participate in PT? How many sites perform this test and participate in PT?
	Testing Volume by laboratory vs. point-of-care testing and test category: HIV serology/diagnostic testing, HIV IVT/EID, HIV Viral Load, TB mWRD, TB LF-LAM, TB AFB, TB Culture, CD4, Rapid Test for Recent Infection) [Required]	Number of specimens received for testing at all PEPFAR-supported laboratory-based testing sites within a testing category
		Denominator Disaggregations:
	Disaggregate Groups	Disaggregates
	N/A	N/A



SC_ARVDIS	P		
Description:	The number of adult and pediatric ARV bottles (units) dispensed by ARV drug category at the end of the reporting period		
Numerator:	Number of ARV bottles (units) dispensed within the reporting period by ARV drug category Number of bottles of ARVs by category dispensed to patients		
Denominator:	N/A		
Indicator changes (MER v2.6.1 to v2.7):	None		
Reporting level:	Facility		
Reporting frequency:	Semi-Annually		
How to use:	This indicator measures the number of ARV bottles of several types of ARVs dispensed from a facility. These data should be used to help understand uptake, transition, and maintenance of patients to optimized ARV regimens, as well as the phasing out of non-optimal regimens. By reviewing trends over time by each ARV category, programs should monitor coverage of DTG-based regimens relative to other regimens down to the implementing partner and facility level. In addition, data from this indicator should prompt action to investigate any specific sites dispensing regimens which may not be		
How to collect:	to other regimens down to the implementing partner and facility level. In addition, data from this		

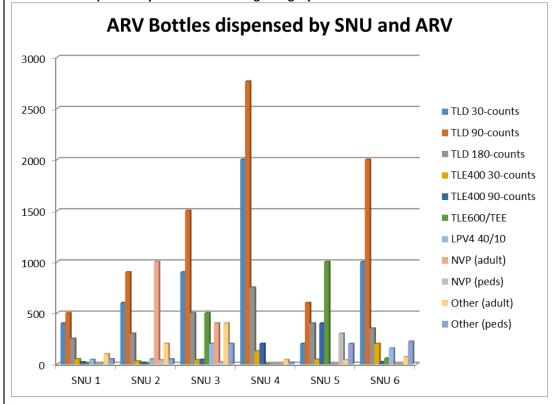
How to review for data quality: How to calculate annual total:	of dispensed data does not align with the PEPFAR reporting period, use the data available from that reporting period and include the following in the narrative: (1) rationale for the data discrepancy and (2) which months are included in the data reported. If an OU does not support any of the ARV drug categories in the disaggregates list, enter zero for each ARV category and provide an explanation in the narrative. Do not include any commodities dispensed for PrEP services in reporting on this indicator. PrEP commodities include but are not limited to: Emtricitabine/Tenofovir 200/300 mg, Lamivudine/Tenofovir 300/300 mg, Dapivirine Vaginal Ring (DVR), and cabotegravir (CAB-LA). At each facility: ensure that the number of drugs dispensed is not greater than the stock issued to the site. Sum results across reporting periods. This indicator represents the number of ARV bottles dispensed during each reporting period. At Q2, report the total number of bottles dispensed in the first 6 months of the fiscal year (i.e., Q1 and Q2). At Q4, report the total number of bottles dispensed in the last 6 months of the fiscal year (i.e., Q3, and Q4).	
Disaggregations:		Numerator Disaggregations:
	Drug Categories [Required]	• TLD 30-count bottles • TLD 90-count bottles • TLD 180-count bottles • TLE/400 30-count bottles • TLE/400 90-count bottles • TLE 600/TEE bottles • DTG 10 90-count bottles • LPV/r 100/25 tabs 60 tabs/bottle • LPV/r 40/10 (pediatric) bottles • NVP (adult) bottles • NVP (pediatric) bottles • Other (adult) bottles (as described below) • Other (pediatric) bottles (as described below) Denominator Disaggregations:
	Disaggregate Groups	Disaggregates
	N/A	N/A
Disaggregate descriptions & definitions:	For Drug categories: Products included in the "Other" category consist of, first, commodities not listed in the product-specific disaggregates and, second, those which are used for second- and third-line treatment only. These are expected to be a much smaller proportion of the total than Dolutegravir-based regimens. Indicative products belonging in the "Other (adult)" and "Other (pediatric)" lists are below but are not exhaustive. Other (adult) bottles (Examples of adult bottles are below but are NOT EXHAUSTIVE.) Atazanavir/Ritonavir 300/100 Lopinavir/Ritonavir 200/50 mg Other (pediatric) bottles (Examples of pediatric bottles are below but are NOT EXHAUSTIVE.) Darunavir 75 mg	
PEPEΔR-support	Raltegravir 100 mg (Granules Nonstandard definition of DSD a	
PEPFAR-support definition:	Nonstandard definition of DSD and TA-SDI: All facilities that report on TX_CURR (whether DSD or TA_SDI) are required to report on this indicator. Reporting is required regardless of which entity (PEPFAR, Global Fund, host country, etc.) supports the procurement of drugs for the facility.	

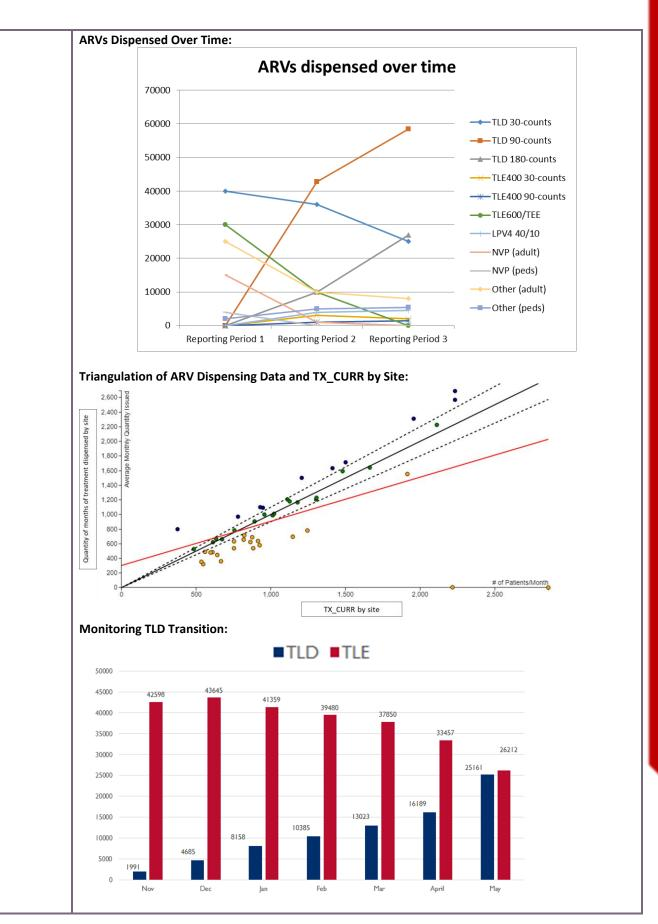
Guiding narrative questions:

- 1. What data source(s) are used for this indicator? Specify whether the quantities reported are those which are dispensed to the patients (preferred) or issued to the facilities from a distribution center.
- 2. Describe data on ARV dispensation data are reported through the system and how orders are calculated?
 - a. Is the system managed through an 'informed push'? Is it a pull system? Is ARV dispensation data reported actual or is it an average/calculated/estimated?
 - b. If an LMIS is available, how often do facilities report into the LMIS (e.g., monthly, quarterly)?
- 3. How does SC ARVDISP compare to TX CURR? What is the ratio between the two?
- 4. How do the quantities associated with 90 and 180 count bottles align with multi-month dispensation data?
- 5. If more frequent dispensation data are available (monthly or quarterly LMIS data, for example), especially data from the SC-FACT reporting system (as was recommended in the COP guidance), utilize that to further explain the data reported.

Data visualization & use examples:

ARV Bottles Dispensed by SNU and ARV Drug Category:





Description:	The current number of ARV drug units (bottles) at the end of the reporting period by ARV drug		
Numerator:	The number of ARV drug units (bottles) at the end of the reporting period by ARV drug category		
Denominator:	N/A	N/A	
Indicator changes (MER v2.6.1 to v2.7):	None		
Reporting level:	PEPFAR-supported facilities as well as intermedia ARVs are held in inventory)	te or central warehouses and/or locations where	
Reporting frequency:	Semi-annually		
How to use:	This indicator measures the number of ARV drug units available at the time of reporting. This can serve as an indication of the current stock levels at PEPFAR-supported facilities. The indicator is designed to provide insight into the 'on-the-shelf' availability of crucial products, required for HIV treatment.		
	Data from this indicator may be coupled with SC_ARVDISP to determine how long the quantity of stock will last based on past ARV dispensation records. Similarly, data from this indicator can be used with forecasting data to illustrate that either sufficient stock are available for future or an upcoming need by ARV category exists. Data from SC_CURR can be used in many ways, such as: (1) to justify a change in the supply plan (i.e., if one ARV drug category is overstocked while another is understocked), (2) to illustrate if a ARV drug category is not being dispensed as anticipated, (3) to determine if an ARV drug category is overstocked, (4) to determine where ARVs may be overstocked, (5) to identify bottlenecks or sites where stock is available and, when coupled with SC_ARVDISP, not dispensed. Data can also be used to examine the relationship between facilities dispensing to patients and sites providing ARVs to dispensing sites (i.e., warehouses) to determine if quantities held at any site are reasonable.		
How to collect:	This indicator should be collected from facility dispensing registers or stock records, reported at the site level, based on data available to the facility-based implementing partner, but could include host government-supported Warehouse or Logistics Management Information System(s) (LMIS) as well. Operational Units (OUs) should work with IPs supporting facilities and/or the supply chain IPs to access facility dispensing registers or the LMIS to consolidate dispensing data by site and ARV category for reporting.		
	Data should be reported, as indicated, in the categories below: TLD 30-count bottles TLD 90-count bottles TLE 180-count bottles TLE/400 30-count bottles TLE/400 90-count bottles TLE 600/TEE bottles DTG 10 90-count bottles dispensed LPV/r 100/25 tabs 60 tabs/bottle dispensed LPV/r 40/10 (pediatric) bottles NVP (adult) bottles NVP (pediatric), (not including NVP 10) bottles Other (adult) bottles (as described below) Other (pediatric) bottles (as described below)		

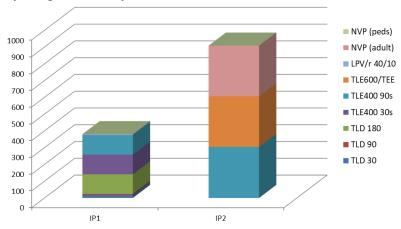
This indicator should be used to describe any anticipated stock-outs, ARV gaps, or are unable to extend their treatment coverage due to supply constraints. In addition, programs should utilize monthly data on each ARV drug category, when available, especially if those data are collected for donor organization and collaboration (such as the PPMR-HIV or SC-FACT). If any OU does not support one of the drugs in the disaggregate list, report zero and note it in your narrative. Do not include any commodities dispensed for PrEP services in reporting on this indicator. PrEP commodities include but are not limited to: Emtricitabine/Tenofovir 200/300 mg, Lamivudine/Tenofovir 300/300 mg, Dapivirine Vaginal Ring (DVR), and cabotegravir (CAB-LA). How to review for N/A data quality: This is a snapshot indicator measuring the number of units of ARV drugs currently available at the end How to calculate of reporting period. annual total: **Numerator Disaggregations:** Disaggregations: **Disaggregate Groups** Disaggregates **Drug Categories** TLD 30-count bottles [Required] TLD 90-count bottles TLD 180-count bottles TLE/400 30-count bottles TLE/400 90-count bottles TLE 600/TEE bottles DTG 10 90-count bottles LPV/r 100/25 tabs 60 tabs/bottle LPV/r 40/10 (pediatric) bottles NVP (adult) bottles NVP (pediatric) bottles Other (adult) bottles Other (pediatric) bottles **Denominator Disaggregations: Disaggregate Groups** Disaggregates N/A N/A Products included in the "Other" category consist of, first, commodities not listed in the product-Disaggregate specific disaggregates and, second, those which are used for second- and third-line treatment only. descriptions & These are expected to be a much smaller proportion of the total than Dolutegravir-based regimens. definitions: Indicative products belonging in the "Other (adult)" and "Other (pediatric)" lists are below but are not exhaustive. Other (adult) bottles (Examples of adult bottles are below but are **NOT EXHAUSTIVE**.) Atazanavir/Ritonavir 300/100 Lopinavir/Ritonavir 200/50 mg Other (pediatric) bottles (Examples of pediatric bottles are below but are NOT EXHAUSTIVE.) Darunavir 75 mg Raltegravir 100 mg (Granules for suspension) Nonstandard definition of DSD and TA-SDI: All facilities that report on TX_CURR (whether DSD or **PEPFAR-support** TA SDI) are required to report on this indicator. Reporting is required regardless of which entity definition: (PEPFAR, Global Fund, host country, etc.) supports the procurement of drugs for the site. All warehouses that supply drugs to PEPFAR-supported sites are required to report on this indicator.

Guiding narrative questions:

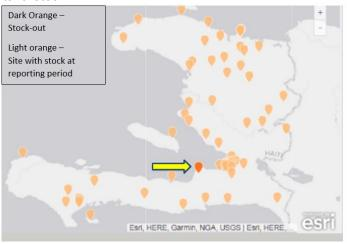
- 1. What data source(s) are used to report on this indicator? Specify whether the data source is: the LMIS, Forecasting software or database, the central medical stores warehouse information system, the PPMR-HIV (Procurement Planning and Monitoring Report for HIV), and/or another source.
- 2. Report when the quantification was done and if the forecast or supply plan have been updated recently, if so, provide a date and whether or not the data from SC_CURR informed that action.
- 3. Describe the drug distribution period (e.g., monthly, bi-monthly, etc.).
- 4. If the SC_CURR data plus an outside forecast or quantification demonstrates that a stock out will occur for any medication at the central or intermediate levels, please describe why and what is being done to mitigate that stock out or if it was planned, i.e., a product no longer recommended in the standard treatment guidelines.
- 5. If the data shows waste, please describe why and what is being done to mitigate this event as well as any plans for environmentally safe destruction. Likewise, if funding is unavailable for destruction, please describe that.
- 6. Are stock-outs a problem at the time of report? Use the data to determine why the stock-out occurred. If data outside SC_CURR and SC_ARVDISP are used to determine why the stock-out occurred, please describe that analysis and actions taken to mitigate.
- 7. During the reporting period, have stock-outs been a problem?
- 8. Use the data to show any anticipated gaps, needed shipments, under- or overstocks, or stock appropriate situations based on current and expected consumption/dispensed to patients.


Data visualization & use examples:

Count of Sites Reporting Stock-out by Product and IP:



Sites with Stock-Outs vs. Stock:





Description:	Percentage of people living with HIV who know their HIV status		
Numerator:	Number who know their HIV status	Number who know their HIV status	
Denominator:	Number of people living with HIV (PLHIV E	Estimate)	
Indicator changes (MER v2.6.1 to v2.7):	None		
Reporting level:		e entered for all SNUs, regardless of PEPFAR-funded support otal of the sub-national number should equal the total	
Reporting frequency:	Annually		
How to use:	Diagnosed is the first 95 of the global targets. To ensure people living with HIV receive the care and treatment required to live healthy, productive lives, and to reduce the chance of transmitting HIV, it is critical that they know their status. In many countries, targeting testing and counselling at locations and populations with the highest HIV burden will be the most efficient way to reach people living with HIV and ensure they are aware of their status. This indicator captures the efficacy and coverage of HIV testing interventions.		
How to collect:	This indicator is harmonized with GAM indicator "People living with HIV who know their HIV status." There are multiple methods to estimate the number of people living with HIV who know their status. Case-based surveillance: In countries with well-functioning HIV reporting systems, the number of people diagnosed can be estimated from national case-based data. The number of deaths among PLHIV must be subtracted from the cumulative number diagnosed to calculate the number of people living with HIV who know their status. Certain population-based surveys include questions about known HIV status. Although this information may be subject to under-reporting bias, when combined with survey-related HIV testing it can provide an estimate of known status among survey respondents. Many population-based surveys include questions on HIV testing history. These questions can provide a range for the proportion of PLHIV with known status. The percentage of people living with HIV in the survey who have been tested in the past 12 months and received the results provides the upper range of known status (there will be a small proportion equal to the annual incidence rate – less than 2% in most cases – of people who might have converted in the 12 months after being tested). The percentage of people living with HIV in the survey who have ever been tested and received the results provides the lower range of known status. When using survey-based methods, note that: Household surveys are often restricted to respondents of reproductive age (15–49), and so may not be representative of people living with HIV <15 years and >49 years. Because household surveys are typically only done every 5 years, data from non-recent surveys may not reflect current levels of testing coverage.		
Disaggregations:		erator Disaggregations:	
	Disaggregate Groups	Disaggregates	
	Age/Sex • <1! [Required]	5 F/M, 15+ F/M	
		male	

	Denominator Disaggregations:	
	Disaggregate Groups	Disaggregates
	PLHIV Estimates	Denominator is not collected as part of indicator, but rather is submitted in DATIM during COP planning [PLHIV estimates submitted in the PEPFAR Implementation and Planning Attributes].
Data entered by:	This data should be entered in DATIM by the USG country team.	
Guiding narrative questions:	Describe how the number of individuals diagnosed was calculated or estimated.	

TX_CURR_I	NAT	
Description:	Percentage of people living with HIV receiving antiretroviral therapy	
Numerator:	Number of PLHIV on ART at the end of the reporting period	
Denominator:	Number of people living with HIV (PLHIV Estimate)	
Indicator changes (MER v2.6.1 to v2.7):	None	
Reporting level:	National and Sub-national: Data should be entered for all SNUs, regardless of PEPFAR-funded support for these geographical areas; so that the total of the sub-national number should equal the total number of national number.	
Reporting frequency:	Annually	
How to use:	ART coverage is the second 95 of the global target, and an important step in ending the AIDS epidemic. Antiretroviral therapy has been shown to reduce HIV-related morbidity and mortality among those living with HIV, and onward HIV transmission. Studies have also shown that early initiation, regardless of an individual's CD4 cell count, can enhance treatment benefits and save lives, and WHO currently recommends treatment for all. The percentage of adults and children receiving antiretroviral therapy among all adults and children living with HIV provides a benchmark for monitoring global targets over time and comparing progress across countries. It is one of the 10 global indicators in WHO's 2015 Consolidated strategic information guidelines for HIV in the health sector. This indicator is harmonized with GAM indicator "People living with HIV on antiretroviral therapy." It is imperative that country teams use the host country indicator narrative to describe what definition of interruption in treatment/loss to follow-up is being used for TX_CURR reporting. Does the host country result assume an IIT/LTFU definition of <28 days or <90 days?	
How to collect:	This indicator measures the progress towards providing antiretroviral therapy to all people living with HIV. The data source for this indicator is ART program monitoring tools, such as ART patient registers, pharmacy dispensing records, and summary reporting forms. The number of adults and children receiving treatment can be obtained through data from facility-based antiretroviral therapy registers or drug supply management systems. Data should be collected continuously and aggregated on a monthly or quarterly basis to obtain subnational and national totals. The most recent full year of data should be used for annual reporting. Data should be collected from health facility recording and reporting forms, program data, health information system. This indicator can be generated by counting the number of adults and children receiving antiretroviral therapy at the end of the reporting period. This value should equal the number of adults and children who have ever started antiretroviral therapy minus those not currently on treatment prior to the end of the reporting period. This will exclude those who died, stopped treatment, or experienced interruption in treatment during the year. Some people pick up several months of antiretroviral medicines (ARVs) at one visit, which could cover the last months of the reporting period. Efforts should be made to include these people in the numerator as receiving antiretrovirals even if they do not attend the clinic in the last month of the reporting period. When disaggregating the numerator by age, people receiving antiretroviral therapy should be reported in the relevant age category based on their age at the end of the reporting year. Pregnant women living with HIV who are on antiretroviral therapy should be included in the numerator. People receiving antiretroviral therapy in the private and public sectors should be included where data are available.	

Disaggregations:		Numerator Disaggregations:
	Disaggregate Groups	Disaggregates
	Age/Sex (Fine) [Required, if possible]	• <1 F/M, 1-4 F/M, 5-9 F/M, 10-14 F/M, 15-19 F/M, 20-24 F/M, 25-29 F/M, 30-34 F/M, 35-39 F/M, 40-44 F/M, 45-49 F/M, 50+ F/M
	Age/Sex (Coarse) [Conditional, if finer is not possible]	• <15 F/M, 15+ F/M
	Sex-Only	Female
	[Conditional, if both fine age/sex and coarse age/sex are not possible]	Male
	Denominator Disaggregations:	
	Disaggregate Groups	Disaggregates
	PLHIV Estimates	Denominator is not collected as part of indicator, but rather is submitted in DATIM during COP planning [PLHIV estimates submitted in the PEPFAR Implementation and Planning Attributes].
Data entered by:	This data should be entered in DATIM by the USG country team.	
Guiding narrative questions:	 Does the host country TX_CURR result assume an IIT/LTFU definition of <28 days or <90 days? <p>Describe the data systems and methods of aggregation used at the national and subnational levels to report treatment data. </p> Outline any work that the host country government has done to ensure that the reported figures 	
	are accurate (i.e., data quality assessments, results adjustment, etc.).3. Discuss progress towards aligning host-country age/sex disaggregations to standard five-year ag and sex bands?	
	and sex bands?	

VL_SUPPRE	SSION_NAT	
Description:	Percentage of people living with HIV who have suppressed viral loads at the end of the reporting period	
Numerator:	Number of people living with HIV and on ART [in the reporting period] who have a suppressed viral load (<1000 copies/mL)	
Denominator:	Number of people living with HIV (PLHIV Estimate)	
Indicator changes (MER v2.6.1 to v2.7):	None	
Reporting level:	National and Sub-national: Data should be entered for all SNUs, regardless of PEPFAR-funded support for these geographical areas; so that the total of the sub-national number should equal the total number of national number.	
Reporting frequency:	Annually	
How to use:	Viral suppression is the third and last 95 of the global targets, and the ultimate goal of the HIV treatment cascade. Patients on ART who achieve and maintain viral suppression minimize their risk of disease progression and HIV transmission. Viral suppression is a critical quality of service quality; unsuppressed viral load can be indicative of suboptimal treatment adherence and can lead to the development and spread of drug resistance. This indicator is harmonized with GAM indicator "People living with HIV who have suppressed viral loads."	
How to collect:	The numerator can be generated by counting the number of adults and children receiving antiretroviral therapy who have a suppressed viral load at the end of the reporting period. Count the patient if, during the reporting months, viral load has been recorded and is <1000 copies/mL. For countries with other thresholds (e.g., undetectable <50 copies/ml or <400 copies/ml), preliminary evidence from several studies suggests the proportion of those with 50 copies/ml or above and less than 1000 copies/ml is small, so no adjustment is required. The testing threshold value should be reported in the narrative for countries with thresholds other than <1000 copies/ml.	
	Viral-load testing should be routine rather than targeted (e.g., when treatment failure is suspected). If multiple viral-load tests are done annually for a person, only the last routine test result should be reported. Results from targeted viral loads should not be reported. If viral-load testing coverage is less than 75% of those receiving antiretroviral therapy in the reporting year, results should be interpreted with caution.	
	Tools for measuring viral load may vary across countries. Routine viral-load suppression tests from clinical and program data should be reported where available. In countries where such data are not available, results from HIV population-based surveys or drug-resistance surveys based on a random sample of people on antiretroviral therapy may be reported. Countries should report the source of the numerator and denominator data, and data from both sources should be reported if available, although clinical and program data are preferred. If results from a survey are used, that should be included when reporting.	
	Where clinical and program data are available from routine monitoring systems, results will be recorded in patient files or in a laboratory system. Data should be de-duplicated where patients receive multiple viral-load tests in a year.	
	If an HIV population-based or drug-resistance survey is used in place of routine program monitoring data, measurement of viral load should be done for the entire population of HIV- positive individuals where ARV is detected in specimens. Self-reported treatment status has been shown to be of limited quality. Therefore, viral-load estimates among those who report receiving antiretroviral therapy should not be used.	

Disaggregations:		Numerator Disaggregations:
	Disaggregate Groups	Disaggregates
	Age/Sex (Fine) [Required, if possible]	• <1 F/M, 1-4 F/M, 5-9 F/M, 10-14 F/M, 15-19 F/M, 20-24 F/M, 25-29 F/M, 30-34 F/M, 35-39 F/M, 40-44 F/M, 45-49 F/M, 50+ F/M
	Age/Sex (Coarse) [Conditional, if finer is not possible]	• <15 F/M, 15+ F/M
	Sex-Only [Conditional, if both fine age/sex and coarse age/sex are not possible]	FemaleMale
	Denominator Disaggregations:	
	Disaggregate Groups	Disaggregates
	PLHIV Estimates	Denominator is not collected as part of indicator, but rather is submitted in DATIM during COP planning [PLHIV estimates submitted in the PEPFAR Implementation and Planning Attributes].
Data entered by:	This data should be entered in DATIM by the USG country team.	
Guiding narrative questions:	 Describe the data systems and methods of aggregation used at the national and subnational levels to report treatment data. Outline any work that the host country government has done to ensure that the reported figures are accurate (i.e., data quality assessments, results adjustment, etc.). Discuss progress towards aligning host-country age/sex disaggregations to standard five-year age and sex bands? 	
	4. For targets, please describe the host country target setting process.	

PMTCT_ST	AI_NAI	
Description:	Percentage of pregnant women with known HIV status	
Numerator:	Number of pregnant women attending antenatal clinics (ANC) and/or had a facility-based delivery and were tested for HIV during pregnancy, or already knew they were living with HIV	
Denominator:	Number of pregnant women who attended ANC or had a facility-based delivery in the past 12 months	
Indicator changes (MER v2.6.1 to v2.7):	None	
Reporting level:	National and Sub-national: Data should be entered for all SNUs, regardless of PEPFAR-funded support for these geographical areas; so that the total of the sub-national number should equal the total number of national number.	
Reporting frequency:	Annually	
How to use:	The risk of mother-to-child transmission (MTCT) can be significantly reduced by providing ARVs to the mother during pregnancy, delivery, and (if applicable) breastfeeding. This indicator provides information on coverage of the first step in the prevention of mother-to-child transmission (PMTCT) cascade. High coverage enables early initiation of care and treatment for mothers living with HIV. The total number of identified women living with HIV provides the facility-specific number of pregnant women living with HIV to start a facility-based PMTCT cascade. This indicator is harmonized with GAM indicator "Percentage of pregnant women with known HIV status."	
How to collect:	For the numerator and denominator: The data source is ANC, PMTCT and L&D program monitoring tools, such as patient registers and summary reporting forms. Numerator: Count all women who were enrolled in ANC during the 12-month reporting period whose HIV status is known positive, or who received an HIV test result (positive or negative) during ANC. Reconcile with all women in the L&D register who whose date of delivery was in the 12 months reporting period and whose HIV status at L&D was known positive, or who received an HIV test result (positive or negative) at ANC or L&D to avoid double counting. The numerator is a composite of the following two data components: 1. The number of women with known (positive) HIV infection attending ANC for a new pregnancy over the last reporting period 2. The number of women attending ANC, L&D who were tested for HIV and received results The numerator can be summed from categories a-d below: a. Number of pregnant women with unknown HIV status attending ANC who received an HIV test and result during the current pregnancy b. Pregnant women with known HIV infection attending ANC for a new pregnancy c. Number of pregnant women with unknown HIV status attending L&D who received an HIV test and result during their current pregnancy d. Women with unknown HIV status attending postpartum services within 72 hours of delivery who were tested for the first time in the current pregnancy and received results. A "status" is defined as a confirmed test result from a test during this pregnancy (either positive or negative) or already known HIV infection at antenatal clinic entry. An indeterminate test result should not be counted or reported as a part of this indicator. For the denominator: Count all women who were enrolled in ANC during the 12-month reporting period OR delivered at the facility (recorded in the L&D register), reconciling the latter with the former using the ANC No. to avoid double counting.	
	As per global guidance (see GARPR link above), it is expected that the national program can reconcile information collected from ANC with L&D records. However, in MER 2.0 the PEPFAR indicator for	

	PMTCT_ART has been simplified to collect information only at antenatal care (ANC) sites to better align with 2016 WHO Consolidated ARV guidelines, reduce burden on data collection, and improve data quality. Therefore, in reporting this indicator PEPFAR operating units should (1) utilize the national system whether it is able avoid double counting or not and are not expected to collect or report this information through a separate system (2) if it this is not possible to report individuals from both ANC and L&D, please include an explanation in the narrative whether the data is from ANC, L&D and/or both. Pregnant women's HIV status should be counted only once per pregnancy. This may be difficult if national guidelines recommend testing a pregnant woman more than once during a pregnancy or if a woman seroconverts during her pregnancy and has multiple tests.		
Disaggregations:	Numerator Disaggregations:		
	Disaggregate Groups	Disaggregates	
	Disaggregated by Status	Known positives	
	[Required]	New positives	
		New negatives	
	Denominator Disaggregations:		
	Disaggregate Groups	Disaggregates	
	None	None	
Data entered by:	This data should be entered in DATIM by the USG country team.		
Guiding narrative questions:	 Narratives should include information on how national and subnational totals have been derived for both results and targets. Provide context for poor performance in PMTCT_STAT coverage (Numerator/Denominator = STAT 		

coverage) by geographic area. Include any planned activities/remedial actions.

PMTCT_AR	T_NAT		
Description:	Percentage of pregnant women I pregnancy to reduce the risk of n	iving with HIV who received antiretroviral medicine (ARV) during nother-to-child transmission	
Numerator:	Number of pregnant women living with HIV who delivered and received ARV to reduce the risk of mother-to-child transmission during pregnancy and delivery.		
Denominator:	Estimated number of pregnant w	omen living with HIV	
Indicator changes (MER v2.6.1 to v2.7):	None		
Reporting level:		should be entered for all SNUs, regardless of PEPFAR-funded support that the total of the sub-national number should equal the total	
Reporting frequency:	Annually		
How to use:	The risk of mother-to-child transmission can be significantly reduced by providing ARVs for the mother during pregnancy and delivery, with antiretroviral prophylaxis for the infant, and antiretroviral medicines to the mother or child if breastfeeding, and the use of safe delivery practices and safer infant feeding. The data will be used to track progress towards global and national goals of eliminating mother-to-child transmission; to inform policy and strategic planning; for advocacy; and for leveraging resources for accelerated scale-up. It will help measure trends in coverage of antiretroviral prophylaxis and treatment, and when disaggregated by regimen type, will also assess progress in implementing more effective antiretroviral therapy regimens. As the indicator usually measures ARVs dispensed and not those consumed, it is not possible to determine adherence to the regimen in most cases. This indicator is harmonized with GAM indicator "Percentage of pregnant women living with HIV who received antiretroviral medicine to reduce the risk of MTCT of HIV." For the numerator: the source of this information is national program records aggregated from program monitoring tools, such as patient registers and summary reporting forms. The numerator can be generated by counting the number of pregnant women living with HIV who received antiretrovirals		
	to reduce MTCT in the reporting period, by regimen. For the denominator: Two methods can be used to estimate the denominator: an estimation model, such as Spectrum, using the output, number of pregnant women needing PMTCT; or, if Spectrum estimates are not available, by multiplying the number of women giving birth in the past 12 months (which can be obtained from estimates of the central statistics office, UN Population Division or pregnancy registration systems) by the most recent national estimate of HIV prevalence in pregnant women (which can be derived from HIV sentinel surveillance in ANC and appropriate adjustments related to coverage of ANC surveys).		
Disaggregations:		Numerator Disaggregations:	
	Disaggregate Groups	Disaggregates	
	Maternal Regimen Type [Required]	New on ART Already on ART	
	Disaggregate Greene	Denominator Disaggregations:	
	Disaggregate Groups	Disaggregates	
	None	None	
Data entered by:	This data should be entered in Da		
Guiding narrative questions:	Narratives should include infor both results and targets.	formation on how national and subnational totals have been derived	

2. Provide context for low PMTCT_ART coverage (PMTCT_ART_NAT / PMTCT_STAT_POS_NAT = ART coverage) by geographic area or partner/implementing mechanism, including any planned activities/remedial actions.

VMMC_CIR	RC_NAT		
Description:	Number of males circumcised du	ring the reporting period according to national standards	
Numerator:	Number of males circumcised during the reporting period according to national standards		
Denominator:	N/A		
Indicator changes (MER v2.6.1 to v2.7):	None		
Reporting level:		should be entered for all SNUs, regardless of PEPFAR-funded support that the total of the sub-national number should equal the total	
Reporting frequency:	Annually		
How to use:	There is compelling evidence that male circumcision provided by well-trained health professionals in properly equipped settings is safe and can reduce the risk of heterosexually acquired HIV infection in men by approximately 60%. WHO/UNAIDS recommendations emphasize that male circumcision should be considered an efficacious intervention for HIV prevention in countries and regions in which heterosexual activity plays a significant role in HIV transmission.		
	This indicator is harmonized with to national standards during the	n GAM indicator "Number of male circumcisions performed according past 12 months."	
	accordance with the WHO/UNAI other WHO normative guidance funded programs/sites in the reprovided with circumcision using	ircumcision as part of the VMMC for HIV prevention program and in DS/Jhpiego Manual for Male Circumcision Under Local Anesthesia, or (in the case of device-based VMMC), and per national standards by porting period meet the definition for the numerator. Males who are a medical device by funded programs/sites in the reporting period numerator as long as the device used is recognized or pre-qualified by	
How to collect:	This indicator measures the progress in scaling up male circumcision services and should be calculated by counting male clients documented as having received VMMC within the reporting period from VMMC Registries or clients' medical records maintained by programs at Priority SNU level. Data should be collected from health facility recording and reporting forms, program data, health information system, or data maintained at Priority SNU level.		
Disaggregations:	Numerator Disaggregations:		
	Disaggregate Groups	Disaggregates	
	Age (Fine) [Required, if possible]	• <1, 1-4, 5-9, 10-14, 15-19, 20-24, 25-29, 30-34, 35-39, 40-44, 45-49, 50+	
	Age (Coarse) [Conditional, if finer is not possible]	• <15, 15-29, 30+	
		Denominator Disaggregations:	
	Disaggregate Groups	Disaggregates	
	N/A	N/A	
Data entered by:	This data should be entered in D	ATIM by the USG country team.	
Guiding narrative questions:	 Narratives should include information on how national and subnational totals have been derived for both results and targets. What barriers are there to further scaling up VMMC services in the country? 		

VMMC_TO	TALCIRC_NAT		
Description:	Percentage of men ever circumcised		
Numerator:	Total number of men ever circumcised		
Denominator:	Total population of men in the c	orresponding age category	
Indicator changes (MER v2.6.1 to v2.7):	None		
Reporting level:	National and Sub-national: Data should be entered for all SNUs, regardless of PEPFAR-funded support for these geographical areas; so that the total of the sub-national number should equal the total number of national number.		
Reporting frequency:	Annually		
How to use:	There is compelling evidence that male circumcision provided by well-trained health professionals in properly equipped settings is safe and can reduce the risk of heterosexually acquired HIV infection in men by approximately 60%. WHO/UNAIDS recommendations emphasize that male circumcision should be considered an efficacious intervention for HIV prevention in countries and regions in which heterosexual activity plays a significant role in HIV transmission.		
How to collect:	This indicator is harmonized with GAM indicator "Percentage of men 15–49 that are circumcised." Estimates derived from population-based surveys (Demographic and Health Survey, AIDS Indicator Survey, Multiple Indicator Cluster Surveys or other representative surveys); this indicator will help to determine male circumcision prevalence. The total number of men circumcised should include all men circumcised, regardless if circumcised at birth, as part of the VMMC program or at any other time during their lifetime. The denominator for this indicator is the number of male populations estimates, disaggregated by age (<15, 15-29, 30+). This information is collected under the population estimates indicator in the		
	IMPATTS (Implementation and Planning Attributes). A guide to indicators for male circumcision programs in the formal health care system. Health Organization/UNAIDS, 2009.		
Disaggregations:	Numerator Disaggregations:		
	Disaggregate Groups	Disaggregates	
	Age	• <15, 15-29, 30+	
	Denominator Disaggregations:		
	Disaggregate Groups	Disaggregates	
	Male Population Estimates, Disaggregated by Age	See guidance for inputting population estimates into DATIM. Denominator is not collected as part of indicator, but rather is submitted in DATIM during COP planning [Population estimates submitted in the PEPFAR Implementation and Planning Attributes].	
Data entered by:	This data should be entered in D	ATIM by the USG country team.	
Guiding narrative questions:	Narratives should include information on how national and subnational totals have been derived for both results and targets.		

HRH_STAFF_NAT			
Description:	Number of health workers who are working on any HIV-related activities (i.e., prevention, treatment, and other HIV support) based out of PEPFAR-supported facility sites.		
Numerator:	Number of health workers who are working on any HIV-related activities (i.e., prevention, treatment, and other HIV support) based out of PEPFAR-supported facility sites.		
Denominator:	N/A		
Indicator changes (MER v2.6.1 to v2.7):	None		
Reporting level:	Report at all PEPFAR-supported site: This indicator is the number of occupied positions working on HIV based out of PEPFAR facility sites.		
Reporting frequency:	Annually		
How to use:	This indicator is the total number of staff working on HIV based out of PEPFAR facility sites. This includes staff engaged in community work, but who are supported and based out of a PEPFAR-supported facility. This includes but is not limited to Community Health Workers (CHWs) engaged in outreach, ARV delivery, or working as Linkage Officers, Peer Navigators, or Adherence Group coordinators.		
	This is NOT a cumulative total, but a one-time count undertaken during the final quarter. Only filled staff positions at respective facility should be counted.		
	For this indicator, a "PEPFAR-supported site" should include any facility site in the PEPFAR geographic organizational hierarchy list in DATIM, which also reported any site-level programmatic target or result during the same reporting period. Omit facilities which were previously supported by PEPFAR but were not assigned any targets nor reported any results for any program area during the same reporting period. Include all health care workers irrespective of whether any or all are receiving PEPFAR support. We do NOT need any workers reported at the community level for this indicator; workers supported by the government or other organizations, but not based out of a PEPFAR supported facility should not be reported.		
	HIV/AIDS has placed significant demands on the already constrained health workforce in many low-income countries. The rapid scale-up of ART is placing additional demands on the health workforce.		
	In the majority of PEPFAR countries, there are overall shortages of HRH, particularly in rural and remote areas, leading to insufficient numbers of health workers according to internationally recommended levels (2.3 doctors, nurses, midwives/1,000 population). Many countries experience HRH shortages and/or imbalances by population densities (e.g., HRH shortages in rural areas) that are not related to population health needs, including HIV epidemiology. Addressing density, distribution, and overall utilization of HRH is important in increasing access to HIV services.		
	This indicator allows PEPFAR to analyze the availability of staff to provide HIV services at PEPFAR-supported facilities. Data should be reviewed against site target achievement and investment. The first year of data collection will serve as an Integral benchmark for continued analysis.		
	Teams can also look at this indicator in conjunction with data from the HRH Inventory that captures number of PEPFAR supported workers at PEPFAR-supported sites. This will allow PEPFAR to conduct analysis to determine if the number of PEPFAR-supported staff is appropriate vis-à-vis the number of other staff at the facility providing HIV services.		
	There is no universal benchmark against which to measure these data and no ideal PEPFAR to non-PEPFAR ratio. However, over time we would hope to see a decrease in the number of PEPFAR-supported staff. As this happens, countries should carefully monitor any changes total number of staff working in HIV service delivery at sites and quality of services.		

How to collect:	A "PEPFAR-supported site" for the purpose of this indicator includes any facility site in the PEPFAR master facility list in DATIM which also reported any programmatic target or result during the same reporting period. Report all HRH at those sites who are working in HIV-related activities, regardless of whether they are		
	supported by PEPFAR or not. PEPFAR team should collect and report on this data during the last quarter of the year. Ideally this data would come from a MOH HRIS/HRID system, or a payroll system from a Ministry of Finance.		
	Total number of health workers should be reported. Report HRH who are actively working on services or programs related to HIV at the time of data collection, not including staff who have resigned, absconded, are dismissed, are pending hiring, or are on extended leave (e.g., for graduate studies). Unfilled positions or vacancies should not be included.		
	If possible, avoid collecting data across a period which spans across a major budgetary change or a health worker graduation and placement period.		
Disaggregations:	Numerator Disaggregations:		
	Disaggregate Groups	Disaggregates	
	Disaggregate Groups By Cadre Category Type: [Required]	 Clinical Pharmacy Laboratory Management Social service Lay Other HCWs 	
	By Cadre Category Type:	 Clinical Pharmacy Laboratory Management Social service Lay 	
	By Cadre Category Type:	 Clinical Pharmacy Laboratory Management Social service Lay Other HCWs 	
	By Cadre Category Type: [Required]	 Clinical Pharmacy Laboratory Management Social service Lay Other HCWs Denominator Disaggregations:	
Data entered by:	By Cadre Category Type: [Required] Disaggregate Groups	 Clinical Pharmacy Laboratory Management Social service Lay Other HCWs Denominator Disaggregations: Disaggregates N/A	

KP_MAT_N	IAT		
Description:	Percentage of people who inject	drugs (PWID) on medication assisted therapy	
Numerator:	Number of people who inject dru	igs (PWID) on medication assisted therapy	
Denominator:	Estimated number PWID		
Indicator changes (MER v2.6.1 to v2.7):	None		
Reporting level:	National and Sub-national: Data should be entered for all SNUs, regardless of PEPFAR-funded support for these geographical areas; so that the total of the sub-national number should equal the total number of national number.		
Reporting frequency:	Annually		
How to use:	Medication assisted therapy programs should be an access point for PWID and the program should refer and link to ARV treatment programs, PMTCT for female PWID, and a range of other prevention services.		
	It is important to know how many people are reached in order to monitor how well programs are reaching PWIDs with medication-assisted treatment. This information can be used to plan and make decisions on how well the PWID audience is being reached with medication-assisted treatment. If a small percentage of the intended audience is being reached, then it would be recommended that activities are adjusted to improve reach. If a large percentage of the intended audience is being reached, then headquarters staff would want to take these lessons learned and disseminate them to other countries. The country can use the information to improve upon the quality of the program as well as scale-up successful models.		
	This indicator is harmonized with opioid substitution therapy."	GAM indicator "Percentage of people who inject drugs receiving	
How to collect:	The numerator is generated by counting the total number of individuals who have been on treatment for at least 6 months since initiation of medication-assisted treatment (e.g., using methadone or buprenorphine to treat drug dependency) at any point in time within the reporting period. The numerator should equal the number of adults who initiated and remain on medication-assisted treatment for at least 6 months prior to the end of the reporting period.		
Disaggregations:		Numerator Disaggregations:	
	Disaggregate Groups	Disaggregates	
	Sex [Required]	Female Male December Discourse at income.	
	Disaggragata Crayes	Denominator Disaggregations:	
	Disaggregate Groups Estimated number PWID	Disaggregates See guidance for inputting population estimates into DATIM	
	Estillated Hulliber PWID	See guidance for inputting population estimates into DATIM. Denominator is not collected as part of indicator, but rather is submitted in DATIM during COP planning [Population estimates submitted in the PEPFAR Implementation and Planning Attributes].	
Data entered by:	This data should be entered in DA	ATIM by the USG country team.	
Guiding narrative questions:	 Narratives should include information on how national and subnational totals have been derived for results. Narratives should discuss the national policy environment and future plans for MAT at the national level. 		



DREAMS NEXTGEN

As the epidemic changes, DREAMS is taking a more nuanced approach that is adaptive and responsive to current contextual issues within each country. Country feedback, updated data on the state of the epidemic among AGYW, and the scientific literature has shaped the next phase of DREAMS programming, which is called **DREAMS NextGen**.

The vision for DREAMS NextGen includes 2 complimentary implementation pathways:

- Core DREAMS: This is the traditional implementation of the full DREAMS core package for current DREAMS SNUs, or new SNUs that have been expanded to, based on high incidence and high burden. In Core DREAMS SNUs, OUs will keep the emphasis on the core package.
- 2. Enabling DREAMS: OUs can now use some DREAMS funds for activities beyond Core DREAMS SNUs (e.g., regionally and nationally). DREAMS NextGen allows OUs to allocate up to 30% of DREAMS funds to implement regional and national activities to support AGYW who are vulnerable to HIV but where AGYW incidence may be moderate to low. Enabling DREAMS allows for implementation in a broader geographic area in order to create a supportive environment for AGYW through policy changes, system changes, norms changes, demand creation, etc.

Relevant DREAMS guidance and resources include:

- Current DREAMS Guidance: details the rationale behind DREAMS and the interventions implemented as part of the DREAMS core package.
 - o Access via: PEPFAR Solutions Platform

Narrative Requirements

Each DREAMS OU should submit one narrative response per country to the questions below based on input from all agencies and implementing partners. These narratives will be submitted in DATIM semi-annually (at Q2 and Q4). Please only consider the past 6 months of implementation when answering the following questions:

- 1. The type of impact envisioned through Enabling DREAMS (e.g., policy change, systems change, norms change, demand creation, etc.) may not be realized in a given reporting period. However, please describe any <u>progress</u> made and/or any challenges encountered during implementation of your Enabling DREAMS strategy. *Please see illustrative examples of what this progress might entail below.* For your response, please include details on:
 - a. Any new partnerships formed (MOUs or non-formal agreements)
 - b. Strategy and progress made
 - c. Any changes to the strategy to overcome challenges.
- 2. Please describe any action you have taken to involve adolescent boys and men in DREAMS NextGen. **Please see illustrative examples of what these actions might look like below.**

For your response, please include details on:

- a. Any successes or challenges in these actions and how you have changed your strategy to overcome challenges.
- 3. How many males (15-24 years of age) completed a GBV prevention intervention? OPTIONAL: Please disaggregate by CORE DREAMS versus Enabling DREAMS, if possible.
- 4. How many community members (25+ years of age, disaggregated by sex) completed a gender norms change intervention? OPTIONAL: Please disaggregate by Core DREAMS versus Enabling DREAMS, if possible.

Illustrative examples of Enabling DREAMS progress:


- <u>Policy Changes:</u> Progress could include formative information you have gathered, communication materials you have developed, stakeholder/advocacy groups you have formed to advocate for change, policy briefings you have held with decision-makers, or actual policy change, etc.
- <u>Systems Changes</u>: Progress could include partnerships with various ministries, training various cadres (include # trained per cadre), selection/institutionalization of evidence-based/informed interventions, technical accompaniment of ministries or other actors in implementation, establishment and monitoring of accountability mechanisms, etc.

- <u>Norms Change:</u> Progress could include formative work to identify target norms and reference groups, selection of intervention(s), development/adaptation of messaging and materials, partnership development, capacity building of adopting organizations and implementers, etc.
- <u>Demand Creation</u>: Please specify technical area progress could include selection of demand creation strategies, development and pilot testing of demand creation materials, implementation of strategies, etc.

^{**} Illustrative examples of actions to engage adolescent boys and men: Examples of actions could include recruiting male community leaders to participate in gender norms change activities, violence prevention activities for ABYM, engagement of male sex partners and referrals to HIV services, etc.

CERVICAL CANCER SCREENING AND TREATMENT

Starting in FY18, PEPFAR refocused its support for the implementation of cervical cancer screening and treatment of precancerous cervical lesions in ART clinics among women with HIV on ART. All countries utilizing PEPFAR resources for cervical cancer services are expected to report on the following indicators: CXCA_SCRN and CXCA_TX and their associated indicator narratives.



APPENDIX A: KEY POPULATIONS CLASSIFICATION DOCUMENT

Please remember, the first priority of data collection and reporting of program data for key populations must be to DO NO HARM! Key population data particularly must be managed confidentially to ensure the identities of individuals are protected and to prevent further stigma and discrimination of key populations. Thus, as you review this guidance, please consider and adapt as necessary to ensure that no harm could come from the collection of this information and/or data in your context.

Key Population Classification (core)		
providers identify the types of services needed by the proto the language and terminology suited to national cont form should be offered to <u>all clients</u> , regardless of provide population group or not. Clients should be able to de-	nunity and facility health care settings for the purpose of he ogram client. The questions recommended below should be text for maximal understanding by program clients. The conders' assumptions about whether the client is a member of a cline answering any question. Taking part in this assess Note: all script in normal text should be read out loud to the	adapted nplete a key ssment
be sensitive topics, but your responses are important to	ou some questions about sex and drug use. I understand the help me/us provide you with better care. Your answers to Answering these questions is voluntary and you can decline come here for today."	these
1. Do you identify as a man, woman, or prefer something else?	□ MAN □ WOMAN □ OTHER/PREFER TO SELF-IDENTIFY: □ PREFER NOT TO ANSWER	
2. What was your assigned sex at birth: male, female, or other?	□ MALE □ FEMALE □ OTHER: □ PREFER NOT TO ANSWER	
3. Do you have sex with men, women, or both?	□ MEN ONLY□ WOMEN ONLY□ BOTH MEN AND WOMEN□ PREFER NOT TO ANSWER	
4. Is selling sex your <u>main source</u> of income?	□ YES □ NO □ PREFER NOT TO ANSWER	
5. In the last <u>6 months</u> , have you injected a drug that was not prescribed to you by a medical provider?	□ YES □ NO □ PREFER NOT TO ANSWER	
Key Population Classification		
If beneficiary answers <i>Male</i> to Q2 and answers <i>Men On</i>	nly or Both Men and Women to Q3, then classify as MSM	
If beneficiary answers Q1 and/or Q2 in a way that how birth, then classify as TG	they self-identify does not match the sex assigned at	
If client answers Yes to Q5 , then classify as PWID		
If beneficiary answers Yes to Q4 , then categorize as FSW		
If beneficiary is currently incarcerated, then classify as P	Person in Prison	

□SW □PWID

□Person in Prison □NONE

If beneficiary identifies as none of the above categories, then classify as NONE

Final Classification: (mark *ALL* that apply) □MSM □TG

*Some beneficiaries may belong to more than one category.

APPENDIX B: DQA OF NATIONAL AND PARTNER HIV TREATMENT AND PATIENT MONITORING SYSTEMS

The following appendix is an excerpt from the "<u>Data Quality Assessment of National and Partner HIV Treatment and Patient Monitoring Systems</u>" implementation tool. This tool was developed in collaboration with WHO, UNAIDS, the Global Fund, and PEPFAR to ensure that there is one agreed upon methodology for conducting data quality assessments of treatment numbers.

The objectives of DQA are:

- 1) to assess the quality of reported data by using standard indicator definitions to recreate the reported numbers for selected indicators and compare with the numbers reported by the national data collection system, such as DHIS2 (District Health Information Software), and by partners;
- 2) to verify the quality of and to improve the reported HIV patient monitoring data and systems at the facility level;
- to cross-validate a sample of patient records and manually count patient records and describe any systematic data quality challenges with applied indicator definitions and data recording and to recommend actions to improve data quality;
- 4) to determine the percentage of people receiving ART nationally over- or undercounted (and sub-nationally when feasible or the country needs this) and use this to reset the numbers at both the site level and within the national data collection system in addition to ensuring accurate reporting in any reporting systems moving forward; and
- 5) to update national reporting data and national epidemiological estimates for improved planning.

The DQA requires 6 steps:

- 1) Setting up a country-based implementation team of stakeholders to agree on the scope and methods and to support the implementation and dissemination of the results of the DQA;
- 2) To agree on the sampling required and the indicators to include in the assessment and to finalize the site-level instruments;
- 3) Assessing at the site level to collect data, including assessing the HIV patient monitoring system and recreating the numbers of people receiving and initiating ART;
- 4) Conducting a desk review to identify challenges in national reporting (can take place simultaneously with step 3;
- 5) Analyzing the results and resetting the site-level and national numbers of people receiving and initiating ART; and
- 6) Developing a communication strategy and disseminating the updated values.

A 2-stage phased approach for implementing a DQA is recommended to assist countries in giving priority to scaling up DQA activities over time and to prepare countries to implement larger-scale DQA when significant data quality issues are identified or when the country needs or wants to review and adjust treatment data at the subnational level.

The scope of the two phases is as follows.

- Phase 1: in the initial phase, the DQA will be implemented within a nationally representative number of ART sites
 in which the 6 steps indicated above will be implemented with a view to validate the number of people on ART
 and if necessary reset the national ART number as needed, as well as strengthen the overall HIV patient
 monitoring system.
- Phase 2: implementation of the second phase DQA is in response to identified DQA challenges in the phase 1 DQA which warrant further investigation and review of HIV treatment data in a larger number of ART sites or within the context of implementing a DQA strategy in which DQA activities are scaled up over time. Countries completing the first phase of DQA and finding a verification factor (recreated/reported times 100) of less than 90% or greater than 110% within the sample should transition to the second phase in which the exercise is expanded to additional ART sites for an overall representation of 80% of the people currently receiving ART for the reporting period being reviewed. This should be done for a more in-depth review of data quality and to reset ART numbers at these sites and the site-level systems as needed following the same steps identified above. This second phase can be conducted by the Ministry of Health and implementing partners with site staff.

In addition, with larger site sample sizes, countries can also consider analyzing and adjusting subnational ART data based on country need and interest in this phase.

DQA Step 1: Set up a multi-stakeholder implementation team.

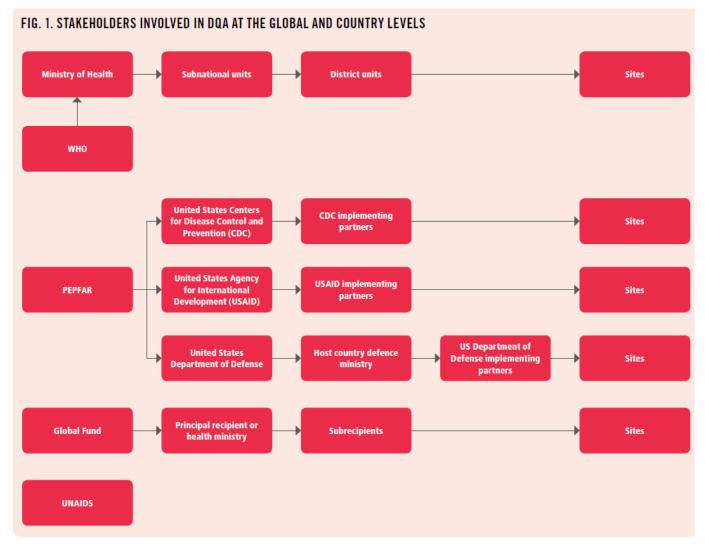
Institutionalizing routine assessment and monitoring of the quality of reported data is an integral part of an effective HIV program. Data quality is especially important given the use of this data to plan for program implementation, the use of global resources and to affirm progress towards epidemic control. As such it is critical there is full ownership and support for DQA from Ministries of Health and partners. Within this context, the specific roles and responsibilities of country stakeholders are detailed below.

Before starting any data collection or review processes, the Ministry of Health and the host country team will inform other national and local authorities, such as the district health office, of this assessment and engage them, seeking their involvement in the data validation activities and other subsequent activities to improve data quality.

Roles and responsibilities

- <u>Ministries of Health:</u> Ministries of Health are responsible for leading the implementation and overall coordination of the DQA in collaboration with partners, including PEPFAR, the Global Fund, WHO and UNAIDS.
- WHO: WHO will coordinate changes to the guidance on DQA to ensure consistency in implementation across all
 partners. In addition, WHO will provide technical support to Ministries of Health for implementation and convene
 stakeholders to support the Ministry of Health on using the results and data and improving the system as
 necessary.
- <u>PEPFAR</u>: PEPFAR headquarters staff will provide technical assistance to interagency country teams for the development of their specific DQA protocols. In addition, some in-person technical support will be provided from PEPFAR headquarters staff.
 - PEPFAR field staff from each of the PEPFAR-supported agencies (such as the United States Centers for Disease Control and Prevention, United States Agency for International Development, and Department of Defense) are required to participate in planning and implementation of the DQA. PEPFAR field teams should work within the interagency country team to select sites from all ART sites in the country and draft the DQA schedule, draft notification letters to relevant stakeholders and notify implementing partners and site staff before DQA visits. PEPFAR field staff should also participate in developing the final DQA report and remediation plan and should ensure that implementing partners and sites receive additional technical assistance and remediation, as necessary. Lastly, PEPFAR field staff should coordinate with Ministries of Health to ensure that divergent numbers identified in PEPFAR-supported sites are corrected in the health ministry reporting system and are reported correctly at the next PEPFAR quarterly reporting cycle.
- Global Fund: The Technical Advice and Partnerships Department of the Global Fund Secretariat will work closely with the country teams for respective countries to support the implementation of DQA and the use of the findings for programs. The Global Fund will also provide funding and technical assistance for implementing DQA by mobilizing technical resources in the monitoring and evaluation technical assistance pool, local Global Fund agents and quality assurance providers for health facility assessments and data quality reviews. The Global Fund country teams will coordinate with national AIDS programs and in-country partners to ensure that the correct national numbers are used for quantifying ARV drugs, laboratory reagents and key performance indicators.
- <u>UNAIDS:</u> UNAIDS will support its national counterparts responsible for ART reporting to ensure partner buy-in and alignment with the adjustments. In addition, UNAIDS will support country estimates teams to adjust their current and historical numbers of people receiving ART used in their Spectrum models to reflect the DQA results and produce accurate epidemiological estimates.
- <u>Interorganizational country team:</u> The interagency country team includes the Ministry of Health, UNAIDS, WHO, PEPFAR, the Global Fund and other representatives or stakeholders based in the country that will work collaboratively to carry out the DQA. Within this group, one or more individuals should be chosen as the team leads to oversee the assessment teams and take a leadership role in the site selection, assessment, and remediation.

• <u>Providers of ART (referred to as implementing partners by the United States Government):</u> Implementing partners will work alongside the country team to support implementation of the DQA at sites they are supporting, including facilitating communication regarding the assessment and DQA activities at the site level.



DQA Step 2: Decide on the sampling frame and indicators and finalize the instruments.

A key aim is to implement a sampling frame that is practical and that implements objectives 1 and 2 and provides results for objectives 4 and 5 of DQA, to provide coordinated national and partner-specific assessment.

The primary sampling framework will therefore implement initial stratification by three domains:

- National representation: to validate and correct as required the national numbers of people receiving and initiating ART;
- PEPFAR-supported sites: to validate PEPFAR-supported sites, including specific implementers as required; and
- Potentially Global Fund–supported districts if relevant: to assess districts supported by the Global Fund (if these are not distinct, the national strata can be used).

Within these domains, and given the needs of the government and the availability of funds and timing, additional strata can be sampled if required, including:

- By facility type or facilities with paper versus electronic patient monitoring records;
- Of particular programmatic importance: for example, 2 or 3 districts might be oversampled to meet the particular needs of a partner or meets the concerns of the Ministry of Health; and
- To measure the reporting adjustments at the subnational level (recommended for the second phase of DQA).

This should be balanced against the sample size implications of increasing the number of strata. In implementing the sampling approach, the following steps are followed.

- I. Create a sampling frame: a list of all ART sites nationally. In the second phase of DQA, countries may consider disaggregating this list by subnational unit (such as region or district). The sample frame should include the following information:
 - a. Site name and location, such as province, district, etc.;
 - b. The number of people currently receiving ART in the past calendar year to validate the primary indicator of currently receiving ART;
 - c. The number of new ART initiators in the most recent reporting time frame (such as quarter or year) to validate the indicator of new ART initiators;
 - d. Domains (such as PEPFAR support, Global Fund support, etc.); and
 - e. Any additional strata of interest (such as facility type, paper versus electronic, etc.).
- II. Decide on the number of ART sites to be sampled nationally and by strata in phase 1. This is a country decision usually based on the objectives of the DQA, feasibility, cost and whether the objective is to develop a correction factor, achieving an acceptable relative margin of error at the national and subnational levels and within specific strata of interest. The interorganizational country team should determine the appropriate sample size based on country priorities for the specific objectives of the DQA and precision of the desired estimates, available resources, feasibility, and time considerations. Countries may assess data quality in a limited sample of sites to obtain understanding of data quality issues to determine whether a correction factor is needed or sites with 80% of the people receiving ART should have their numbers of people receiving ART reset. However, a relative margin of error of 10% for a 90% confidence interval is recommended as a minimum level of acceptable precision for the national correction factor for the number of people receiving ART (see subsection 3.5).
- III. ART sites should be selected for the assessment by probability sampling, such as simple random sampling, stratified random sampling, systematic random sampling, or probability proportional to size sampling, in which size would be based on the number of people facilities reported to be receiving treatment. To obtain a national correction factor, a qualified statistician should perform the sampling of sites and the country team should archive all the programs and/or tools used to select the sites, specifically the sampling frame, site selection probabilities and relevant design information, since certain designs require the use of sampling weights during the analysis phase.
- IV. Some countries may have sites that are very small (such as fewer than 100 people receiving ART) or may be difficult to access because of geographical remoteness or political instability. In these cases, the interorganizational country team may consider excluding some or all of these sites from the evaluation because of logistical considerations. In general, if these sites represent less than 10% of the population receiving ART in the country, countries may choose to exclude these clinics from the sampling frame. In this case, the exclusion from the sampling frame needs to occur before site selection. The final report should include a list of all excluded facilities and reasons for their exclusion. The reported number of people receiving ART from these sites should not be adjusted using the ratio method, since these sites would not be part of the sampling frame and target population. These sites can be included in the second phase of DQA.

DQA Step 3. Site-level assessment.

I. **Site-assessment:** For this activity in both phases 1 and 2, the interorganizational country team uses standardized processes to review existing information on people receiving ART that is routinely collected through facility- or community-based patient monitoring systems and site assessment tools. DQA activities use a set of standardized tools and data collection instruments (see the annexes) developed specifically for the treatment indicators, although these may be adapted to fit local contexts or to accommodate additional indicators. Data quality should be assessed at the sites for both treatment indicators (number of people currently receiving ART and number of people initiating ART) disaggregated by age and sex.

Selected facilities will be contacted to identify a date and time for the DQA visit. Countries may use their own template for notifying the sites of the visit and should include the following information: the purpose of the visit, proposed visit dates and a request for key staff to be present for the visit.

The site-level assessment visit will consist, at minimum, of the following activities:

- Introductory discussions with key staff of the site and implementing partners;
- Review and completion of informed consent;
- Review and completion of the patient monitoring system checklist;
- Site walk-through and assessment of record systems to determine patient and data flow from the point
 of initial data capture (patient files) to data aggregation and reporting (registers and monthly aggregate
 tools) and to identify gaps and opportunities to improve data quality;
- Recount of reported numbers for selected indicators disaggregated by age and sex and comparison
 against the numbers reported to the Ministry of Health routinely as well as PEPFAR, for example in
 DHIS2 and DATIM (Data for Accountability, Transparency and Impact Monitoring), which may include
 reviewing paper charts, registers, EMR systems, pharmacy records, or other record systems;
- Cross-validation of a sample of paper charts, registers, EMR systems, pharmacy records or other record systems; depending on the result, a physical count using patient charts should be conducted if needed; and
- Outbrief with key site and implementing partner staff to summarize key findings from the visit.

Past experience with implementing DQA in countries indicates that 1 site per day on average is feasible for completing these activities. In terms of human resource, cost and time requirements, this varies significantly according to the number of facilities sampled and patient files reviewed as well as the geographical distribution of facilities and country context. As broad guidance, however, a recent exercise implemented in 84 facilities required a team of 31 data collectors and supervisors over 25 days and 24 data entry clerks over 20 days.

II. Data collection and analysis: To assure the quality of collected data for review, interorganizational country teams are expected to apply standard data quality assurance practices during data collection. This includes double data entry when possible or having 2 teams enter a sample of the data to check the quality. At the least, data capture will be conducted in pairs with one partner monitoring the data entry of the other. This will ensure that the data collection team is not introducing any error during the review process. The process for each activity is outlined below.

Primary activity (required):

Recreating selected indicators and validating the report:

- a. Site staff members first describe the site's data systems, reporting process and methods for calculating each indicator during the discussions.
- b. The assessment team calculates the selected indicators according to the current definitions, attempting to replicate the procedures used by each site to aggregate and report quarterly totals. If sites report the indicator using a definition that differs from the standard definition, this alternative definition will be known as the site definition and will be documented using the site questionnaire. The reporting and site method for the indicator should be used when recreating the reported number. However, if time and other constraints are present, recreating the standard definition is the priority activity.
- c. The recreation of the selected indicators should use the same data source the sites use to report the indicator. For instance, if the sites use the ART register to report the number of people currently receiving ART, the recreation should also use the ART register. Some sites may use the patient charts or other data sources, such as ARV drug pick-up records to report on the number of people currently receiving ART. If this is the case, the recreation should be based on the tools used by the site for reporting.
- d. This recreation may include computing patient tallies and confirming results from facility registers, patient databases, pharmacy logs, and laboratory records and should review the most recently reported data.
 - i. When recreating indicators in facilities with an electronic database, and where indicators were calculated by the site using that electronic system, ask the site staff or database manager for the software report or query used to run the calculations, and validate the consistency of that query with partner and/or Ministry of Health definitions for the respective indicator, when possible. Reports are often routine and so definitions and queries used at sites will often be the same across sites using the same electronic systems.

- ii. A random sample of inactive patient charts (such as 10 charts) should be selected and reviewed to assess misclassification and determine how many may actually still be active. If this review identifies issues with the classification of inactive patient charts, physically counting patient charts should be considered (as described in the section on other data validation activities).
- e. The assessment team then compares the calculated results from the reported and site (if this exists) method recreation with the reported value and discuss differences (if any). The measure for comparison will be the verification factor (recreated/reported times 100) and confidence interval, which explains how much of the reported data can be verified. A verification factor within 90% to 110% is within acceptable levels but should still be recorded, reported and reviewed by the Ministry of Health and country team to adjust national ART data.
- f. Discrepancies between the reported and recreated values (percentage difference) are computed, described, and discussed with each site. To the extent possible, the reasons for possible differences between the values computed during the site visit and the values reported by that site are further investigated and described (see other data validation activities for the details of methods that can be used). If immediate remediation is needed, action plans should be developed with the sites and options for correcting the data should be discussed.

To support the primary data validation activity and implement the final step of assessing the discrepancies between reported and recalculated ART numbers, at least one of the data validation activities below should be conducted alongside the DQA. These activities will inform the DQA by providing additional information on the completeness and accuracy of the data sources and reporting tools.

Other data validation activities:

- 1. <u>Site-level cross-validation</u>: The process of checking the completeness and accuracy of site level source documents by cross-referencing identified data elements in routine reporting source documents (typically patient charts) with other reporting documents, such as the ART register, pharmacy records or EMR system.
 - a. The assessment team randomly samples a number of patient charts from the ART register beginning with the start of the time period being reviewed. Assessment teams should define the number of charts to be selected and the specific sampling method (such as every fifth person) during the planning stages of the assessment.
 - b. The following are options for selecting the number of charts.
 - i. Select 10% of the charts from active patients receiving treatment. If at least 10% of the charts reviewed are inconsistent with the register, an additional 10% of patient charts are reviewed to better understand the consistency. For example, if 1000 people are active, then 10% (100/1000) of the charts should be reviewed. If 10 or more charts are inconsistent with the register, then the number of charts reviewed is increased by 100.
 - ii. A random sample of charts may be selected to estimate the completeness and accuracy with a high degree of statistical precision (narrow confidence interval). This often requires a larger sample size and can be calculated using a sample size calculator. For instance, the HIVQUAL sampling method could be used.
 - c. Selected data elements such as the last ARV drug pick-up date and last clinic visit will be compared between data sources (such as ART register, EMRs, pharmacy records etc.) using a data verification tool, which will be adapted to the country data systems. The number and types of data elements to be reviewed will be determined by the country team.
 - d. The data collected will be used to calculate the percentage of discordance between the source document (patient charts) and other data from reporting tools such as the pharmacy system, EMRs and/or ART register.
 - e. For this activity, teams have access to patient records and charts or personally identifying health information, and the teams therefore apply a standardized practice to data extraction, making sure to cover the name, age, address, and phone number of each patient. The patient identifiers such as name, date of birth, and sex are used to identify the records for this activity, confirming the same patient across different data sources. These identifiers are not removed from the facility

- and are not part of the data collected. The identifiers are destroyed before leaving the health facility. Only aggregated data are captured. All data abstraction occurs in a private area, away from patients, and covered (such as closing the folder) if patients are present.
- f. This activity seeks to determine agreement (and the percentage difference) among reporting tools at the same site, to describe reasons for the discrepancies observed and to make recommendations, if possible, for improvement.
- 2. Physical count using patient charts: In instances where the validity of the indicators produced from site-level reporting tools or from cross-validation are of significant concern, the patient files can be checked and physically counted to confirm the "actual" total of people actively receiving ART. Examples of when a physical count might be beneficial include: when source documents used for reporting appear to be significantly incomplete or when there are larger data quality concerns, such as issues with appropriately accounting for people experiencing interruption in treatment (IIT) and/or deaths.
 - g. The assessment team should identify patient charts that fall into the following categories and review the charts to confirm the patient status and count the patients whose charts or medical records fall into each category (the definition of these categories may vary from country to country).
 - i. Active: people actively receiving ART: currently have enough medication that will last until their next scheduled visit.
 - ii. Missed appointment: missed their last appointment but are within 7 days of their missed appointment.
 - iii. Defaulters: missed their appointments but do not qualify as IIT within the 3-month window following their missed appointment.
 - iv. Interruption in treatment: missed appointments and are outside the 3-month window following their missed appointment.
 - v. Transfer out: initiated care and treatment at the current facility.
 - vi. Deceased: died.
 - ii. Transfer in: initiated care and treatment services at another health facility.
 - h. People who are deceased, transferred out, or experienced interruption in treatment are not considered actively receiving ART. All other people are considered active.
 - i. People may also be actively visiting the facility during the physical recount, so their charts may not be in the file room or charts may be kept in other locations within the health facility such as tuberculosis, maternal and child health clinics etc. The assessment team should ensure that a comprehensive chart count and review is performed.
 - j. The count of people actively receiving ART should be compared with the number reported by the clinic
 - k. The number of people actively receiving ART reported may differ from the physical recount. However, this number should be within acceptable error bounds because of flow in and out of the facility.
- 3. <u>Interruption in treatment (IIT) assessment</u>: In facilities that utilize electronic systems for patient monitoring and tracking, queries on recent interruptions in treatment can generate a list of patients meeting the IIT criteria. Verification of IIT status in the patient chart can provide an additional opportunity for validating the accuracy of the electronic system.
 - I. The assessment team works with site staff to query the electronic system to generate a list of people that have been marked as IIT based on standard definitions.
 - m. The assessment team pulls each person's chart from the list generated and confirms whether the person is still actively receiving treatment based on chart documentation. In some cases, the pharmacy system might need to be queried as well, since people might bypass clinical visits but still pick up medication from the pharmacy.
 - n. People misidentified as IIT will be totaled and used to calculate a percentage of variance.

Assessing and correcting errors in the reported data that result in incorrect counts of people receiving treatment at sites because of interruptions in treatment, transfer out, and death using one of the latter two data validation activities above is a critical step for adjusting the national ART data.

The assessment teams use standardized data collection sheets to collect qualitative and quantitative data from each site. All quantitative information is consolidated using tables (spreadsheets) and shared among participating staff. Implementing partners are asked to maintain the results of all DQAs in a centralized database to demonstrate routine monitoring of data quality and quality improvement over time.

The assessment team works with site-level staff to summarize the results and identify the potential root causes of poor data quality at that site. The results will be used to develop site-specific action plans for improving the quality of data and correcting the problems discovered in the activity. The lessons learned will be summarized across all sites and shared during quarterly meetings with the Ministry of Health and partners.

DQA Step 4. Desk review of ART data submitted to the national level.

A desk review of the quality of existing ART data reported to the national level should be undertaken to evaluate the dimension of data quality. At a minimum, aggregated ART data at the national level should be checked for the completeness and timeliness of ART reports, and this should be quantified. Monthly or quarterly reports on the number of people receiving ART reported by ART sites to the national level should be reviewed in addition to the number of submitted reports and the number of ART sites expected to report for the reporting period covered. Reports from previous years can also be reviewed for a longer-term view of reporting trends.

The desk review is intended to assess errors in reporting and aggregation caused by missing or delayed reports and, when feasible, duplicate reports. For the latter, if possible, EMRs should be used to estimate the number of duplicate reports because of silent patient transfer across ART sites and assess interruption in treatment at the national level.

DQA Step 5. Analyze the results and reset the numbers or people receiving ART for the site and nationally.

Data management: The data collected and analyzed as part of this assessment will be shared by all partners and the Ministry of Health. These data may be collected using a combination of paper and electronic forms. Data that are collected on paper forms will be kept in the possession of the field team leads throughout the field exercise. Upon completion of fieldwork, team leads will be responsible for destroying all personal identifying data forms and transporting all aggregated data back to the main office. All aggregated data will be entered into an electronic format such as Microsoft Access, Excel, or similar software. The database used will be password protected and will be available on computers that are only accessible to the project team.

The data taken from the site will not include any patient identifiers. Patient identifiers may be used at the sites to identify charts. However, this information will be destroyed before leaving the site.

The data collected will be backed up on password protected and, where available, encrypted computers at the country office or the Ministry of Health. The results of the DQA will be shared with partners for activity monitoring purposes. However, the raw data files will not be distributed beyond the country team. The data collected on paper forms may be kept for up to 5 years and then destroyed.

II. **Correction factor to apply to the national numbers of people receiving ART:** A key output from the DQA is a quantitative understanding of the likely level of under- or overreporting of the number of people receiving treatment nationally during the assessment period. Misreporting of this number can arise from the following.

Incorrect reporting from the facility and aggregation at the national level. Aggregation of facility level reports to count the number of people receiving treatment at any given time can be subject to error if facility reports are delayed or missing and not adjusted for or if reports for the facility are entered in duplicate. This type of error can result in either over- or undercounting the actual number of people receiving treatment. The numbers of people

receiving treatment should be corrected to account for missing facility reports or reports that have been mistakenly entered in duplicate. The desk review in step 4 assesses this.

Incorrect counting of people receiving treatment at the facility level. In addition to simple errors in aggregation of data between patient records and reporting forms, incorrect counts of the number of people receiving treatment may arise from a failure to properly define "currently receiving ART," from failure to remove people who have died or disengaged from care or who have transferred facilities or from incomplete or backlogged patient records, registers, charts, or files. Errors of this type can result in either over- or undercounting the actual number of people receiving treatment at a facility. The correct number can be determined by recreating the reported number using patient records and registries (see subsection 3.3, Step 3: site-level assessment for details).

People who simultaneously seek care at more than one facility. The number of people receiving treatment can be incorrectly counted if people are simultaneously registered at and considered to be receiving treatment by two facilities.

This error will always result in over-counting the number of people receiving treatment. The correct number can be determined by comparing electronic records, where available, across facilities, reviewing possible matches to determine whether they are the same person, and then assigning a single location for counting purposes. When this comparison can be done with only a subset of the people receiving treatment, a correction factor could be calculated and applied in addition to the correction factor from step i below, if there is agreement that the same level of duplication is occurring in facilities not included in the comparison. If insufficient information is available to determine the unique identity of individuals, this correction factor should not be used.

To the extent possible, all sources of errors should be considered when reporting on the number of people receiving treatment for the current and historical reporting periods.

The following steps are used to calculate that national reset value in the year in which the DQA was done.

Step i. Estimate the ratio of the number of people verified to be receiving treatment from the DQA to the number of people facilities reported to be receiving treatment and confidence interval using the method.

Step ii. Multiply the total number of people reported to be receiving treatment from the sites included in the sampling frame by the above ratio and by the upper and lower bound ratio estimates. This will yield adjusted national estimates along with an upper and lower bound estimate.

Step iii. Correct for duplication across facilities, if possible (where comparison across facilities has been done using EMRs), by applying the cross-facility duplication adjustment to all sites. If duplicates are resolved at the time of the validation, the cross-facility duplication correction should only be applied to the numbers of people receiving treatment in sites without EMRs.

Step iv. If applicable, apply additional correction factors to the adjusted estimate.

The following steps are used to calculate the historical value in years before the DQA.

One approach to adjusting the previous year's data (assuming that errors in reporting are directly linked to patient load) is to identify the year since 2010 with the largest percentage increase in the numbers of people reported to be receiving treatment and then calculate an interpolated adjustment factor (either linear or exponential) for each year until the year before the DQA was done.

Other approaches could be considered based on whether the country believes that miscounting is likely to be associated with different partner-level support in clinics, the type of reporting system (paper versus electronic) or patient load at the clinic. These approaches would require historical understanding of how these facilities attribute changes over time.

DQA Step 6. Disseminating, notifying, and reporting results.

A primary aim of the work will be to adjust the number of people receiving ART at the facility level and further correct any strategic information used for planning and reporting. Clear documentation of the assessment, the results and the decision

about the correction factor will be critical for explaining changes to ministry officials and development partners. The country report will therefore inform the process of updating estimates rapidly after the report is provided.

Once a nationally representative adjustment factor has been calculated, it needs to be reviewed and agreed by stakeholders. Clear and transparent messaging about the change in the values should be agreed by the interorganizational team and disseminated widely. The corrected treatment values for the year in which the review was done should be submitted through the UNAIDS Global AIDS Monitoring online tool for the year of the assessment. The adjusted ART data also need to be corrected in the national (or subnational) Spectrum estimates file. This will require correcting the historical years as well as the current year. See the section above on national correction factors to determine how this is done.

Based on the findings from the above methods, the interorganizational country team will produce a brief report summarizing any systematic problems with defining indicators and data recording, reporting and aggregation from the facility to the national level (where relevant), data quality challenges, and recommendations to improve the quality of aggregate data reporting and the system that generates the data in the future. This report should be shared with all stakeholders in the interorganizational country team, including implementing partners and Ministries of Health. For more examples and templates to support your DQA, please visit:

https://apps.who.int/iris/bitstream/handle/10665/274287/WHO-CDS-HIV-18.43-eng.pdf?sequence=5&isAllowed=y

APPENDIX C: SITE AND SNU ATTRIBUTES AND EPIDEMIOLOGIC ESTIMATES

Overview: PEPFAR collects administrative, epidemiologic, and service-related data about facilities and subnational units (SNUs) that help to better illuminate where services should be provided, where services are actually provided, who is delivering these services, and what is the service capacity. Some of these attributes are routinely collected in the form of MER indicators (e.g., HRH_STAFF_NAT), others are collected at the time a facility is added to a master facility list and subsequently DATIM (e.g., facility name, geographic coordinates), and others are collected during the annual PEPFAR planning cycle.

Through the collection of these data, PEPFAR strives to have more complete information available on service provision and facility infrastructure. Use of these data facilitates improved decision-making when country programs are determining what services should be targeted by geographic locations to the populations in greatest need of these services.

Signature Domain Attributes: Signature domain data attributes are those elements that can be used to identify and locate a site or SNU and are those data elements that should not change significantly over time. Much like a person's signature can ensure his or her identity; the signature domain attributes would ensure a health facility's identity.

Attribute	Definition	Points of Collection	Response Options
Unique Facility ID	Auto-generated, unique code that distinguishes one facility from anothe	Facility	Variable
Facility Name	Official, registered name of the facility	Facility	Variable
Geographic Coordinates	Physical location of the facility; represented as latitude and longitude	Facility	Variable
Administrative Areas	District, province, or other administrative levels	Country-Specific	Variable
Type of Facility	Classification of each facility by type	Facility	-Hospital -Primary Health Center -Health Post -Dispensary/Pharmacy -Standalone Laboratory -Mobile Health Clinic -Temporary Facility -Other Facility
Ownership or Managing Authority Multiple response options can be selected and analyzed for this attribute	Entity that owns (has exclusive legal rights to the facility) or manages (coordinates its service delivery) the heath facility	Facility	-Government: MOH -Government: Other -University -NGO or Non-Profit -Private -Faith-Based

Service Domain Attributes: Service domain data elements describe the basic services, infrastructure, and human resources at a facility; therefore, service domain data are critical for planning and resource allocation. Compared with signature domain data, these data tend to change more frequently, so greater effort is required to keep information current.

Attribute	Definition	Points of Collection	Response Options
SNU-Level Planning Prioritization	COP planning prioritization definitions as described in the COP guidance	PEPFAR Priority SNU-level (e.g., district)	-Attained -Scale-Up Saturation -Scale-Up Aggressive -Sustained -Centrally Supported -Sustained: Commodities -Not PEPFAR-Supported
Do the staff at this facility provide services such as HIV testing, HIV treatment, and PrEP in the community?	Understanding community service provision conducted by facility-based staff	Facility	-Yes -No
Clinic Hours	Hours that the clinic is open to provide HIV-testing and/or treatment services	Facility	-Standard shift (Standard workday as described by government) -Extended hours to accommodate evolving population health needs (e.g., men, adolescents) -24-hour

Site Digital System(s)	Tag to identify which digital health system(s) exist at a specific site	Facility by System Category	- Electronic Medical Records/Patient Medical System (EMR/PMS) - Logistics Management Information System (LMIS) - Laboratory Information Systems (LIS) - Pharmacy Information Systems (PIS)
HRH_STAFF_NAT	See HRH_STAFF_NAT	Facility	- Other Number by Cadre: Clinical, Pharmacy, Laboratory, Management, Social service, Lay, Other HCWs

Epidemiologic Estimates:

Attribute	Definition	Points of Collection	Response Options
Population Estimates	Number of people living in a country or geographic area as determined via Census or other method of civil registration	National PEPFAR Priority SNU-level (e.g., district)	Total population estimate disaggregated by: Fine Age/Sex Coarse Age/Sex
PLHIV Estimates	Estimated number of people living with HIV infection as determined by using a survey or some other globally consistent estimation method	National PEPFAR Priority SNU-level (e.g., district)	Total number of adults and children living with HIV disaggregated by: • Fine Age/Sex Coarse Age/Sex
HIV Prevalence Estimates	Estimated proportion of the adult population living with HIV infection	National PEPFAR Priority SNU-level (e.g., district)	The prevalence of HIV in the adult population disaggregated by: Coarse Age/Sex Sex
KP Estimates	Estimated number of key populations living with HIV infection as determined by using a survey or some other globally consistent estimation method	National PEPFAR Priority SNU-level (e.g., district)	Number of people engaging in defined behaviors or belonging to defined groups, associated with increased risk of HIV infection disaggregate by: • MSM • FSW • PWID • Transgender people • People in prisons or other closed settings

APPENDIX D: ILLUSTRATIVE ELIGIBLE SERVICES FOR ACTIVE OVC BENEFICIARIES (CHILDREN AND CAREGIVERS)

Overview: The table describes illustrative services for active OVC beneficiaries, both children and caregivers, organized by domain (HEALTHY, SAFE, SCHOOLED, and STABLE) and beneficiary segment eligible for the service. The "all children" column indicates that any child or adolescent may be counted if they receive the service and meet the other requirements for active status (i.e., a current case plan and at least quarterly monitoring). The "caregiver and child" column indicates the activity completed by the caregiver may be counted toward both the child and caregiver as it provides direct benefit to the child. Services with a mark in both one of the child columns and the caregiver columns indicate the activity may be provided to and directly benefit a child and/or a caregiver; if a caregiver receives such a service, it may only be counted towards the caregiver and not both the caregiver and the child (in contrast to activities checked in the "caregiver and child column"). This list while comprehensive is not exhaustive. For services that are not captured in the list, local USG funding agency approval must be received in order to count these services towards active OVC status and must be noted in the OVC SERV narrative.

(e.g refe	eficiary received directly from project, was facilitated to obtain , transport subsidy, accompaniment), or has a completed rral, for at least one of the following services in each of the ceding two quarters:	All children	Infants and young children	Adolescents	Caregivers	Caregiver and child ¹
	HEALTHY					
1.	Individual health insurance coverage or health access card	✓			Т	
2.	Family health insurance coverage or health access card					√
3.	Insecticide Treated Mosquito net (ITN)	√				
4.	Age-appropriate HIV treatment literacy (for CLHIV)	√				
5.	Age-appropriate counseling and HIV disclosure support ²	√			✓	
6.	HIV adherence support	√			√	
7.	Completed a referral for or was facilitated to obtain HIV-related testing (HTS, EID, CD4 VL)	✓			√	
8.	Completed a referral or was facilitated to obtain TB services, including screening, testing, appropriate prevention (e.g., TPT), treatment, and support for treatment continuity	√			√	
9.	Completed a referral for or was facilitated to obtain HIV (or related opportunistic infection) treatment and care	✓			✓	
10.	Completed a referral for or was facilitated to obtain STI treatment	√			✓	
11.	Completed a referral for or was facilitated to obtain routine healthcare	√				
12.	Completed a referral for or was facilitated to obtain emergency health care	√			✓	
13.	Structured PLHA support group	√			✓	
14.	Completed a referral for or was facilitated to obtain Early Infant Diagnosis (EID)		√			
15.	Supplementary or therapeutic foods based on moderate or severe acute malnutrition status (per assessment, e.g., MUAC)		√			
16.	Completed a referral for or was facilitated to obtain immunization appropriate to age-based national protocol		√			
17.	Regularly ³ tracked developmental milestones in HIV affected, HEU and infected infants and young children		√			

¹ Activity completed by the caregiver may be counted toward both the child and caregiver as it provides direct benefit to the child.

² Activity may be provided to and directly benefit a child and/or a caregiver. If a caregiver receives such a service, it may only be counted towards the caregiver and not both the caregiver and the child (in contrast to activities checked in the "caregiver and child column")

³ Regular participation should be defined based on the specific intervention and the level of participation required to derive the full intended benefit. Because some interventions can take more than a year to complete, the intervention does not have to be fully completed in the quarter to be counted.

(e.g. refe	eficiary received directly from project, was facilitated to obtain , transport subsidy, accompaniment), or has a completed rral, for at least one of the following services in each of the eding two quarters:	All children	Infants and young children	Adolescents	Caregivers	Caregiver and child ¹
18.	Completed referrals for developmental support for HEU and children living with HIV		~			
19.	Completed a referral for or was facilitated to obtain age-appropriate HIV prevention support, including PrEP, condoms and/or VMMC			√	√	
20.	Completed a referral for or was facilitated to obtain age-appropriate women's health counseling and/or products, including condoms			✓	✓	
21.	Completed a referral for or was facilitated to obtain substance abuse support by a trained provider			√	√	
22.	Completed a referral for or was facilitated to obtain perinatal care including PMTCT				√	
23.	Household hygiene counseling and WASH messaging					√
	SAFE					
24.	Safety plan	√				
25.	Structured family group conferencing to prevent occurrence/ reoccurrence of child abuse, exploitation or neglect	√				
26.	Structured psycho-social support related to family conflict mitigation and family relationships					√
27.	Post-violence trauma-informed counseling from a trained provider	√			√	
28.	Completed a referral for or was facilitated to obtain post-violence medical care	√			√	
29.	Project-filed report of suspected abuse to child protection office, police, or other local authority	✓				
30.	Emergency shelter/care facility or kinship care placement and monitoring for children	√				
31.	Emergency shelter/care facility					√
32.	Legal assistance (e.g., attorney fees, transport, etc.) related to cases of maltreatment, GBV, trafficking, exploitation	√			√	
33.	Participated in structured safe spaces intervention			√		
34.	Participated in evidenced-based intervention on preventing HIV and sexual violence			√		
35.	Caregiver participated in a structured, HIV-sensitive, evidence-based early childhood intervention with a trained provider					√
36.	Caregiver participated in an evidence-based parenting intervention to prevent and reduce violence and/or sexual risk of their children					√
	SCHOOLED					
37.	Received regular assistance/ support with homework (e.g., homework club participation)	√				
38.	Received school uniform, books, or other materials	√				
39.	Received bursary, tuition, school fees or fee exemption	✓				
40.	Received assistance for re-enrollment (i.e., for dropouts or teen mothers)	✓				
	STABLE					
41.	Legal and other administrative fees related to guardianship, civil registration, or inheritance					√
42.	Succession plan					✓
43.	Cash transfer or another social grant					√

(e.g.	., transport	eived directly from project, was facilitated to obtain subsidy, accompaniment), or has a completed least one of the following services in each of the quarters:	All children	Infants and young children	Adolescents	Caregivers	Caregiver and child ¹
44.	Short-term e	mergency cash support					✓
45.	Evidenced-ba	ased food security intervention					√
46.	-	adolescent regularly participated in a market-linked economic g activity such as: financial literacy training business skills training entrepreneurship training and support agribusiness training women's economic empowerment savings groups linkages to formal financial institutions (banks, credit unions, MFIS, etc.) numeracy training soft skills training (job readiness, borrower training, career planning, etc.) small business support (business planning, market linkages, etc.)			~		·
47.	Safe shelter-	related repair or construction					✓

APPENDIX E: GLOBAL OVC GRADUATION BENCHMARKS MATRIX

GLOBAL ORPHANS AND VULNERABLE CHILDREN GRADUATION BENCHMARKS MATRIX Updated July 6, 2018. Reviewed August 2023.

This document provides information on the minimum global benchmarks for OVC graduation. Benchmarks are organized by domain (healthy, stable, safe, and schooled) and key objective.

"Graduation" occurs when a child and caregiver enrolled in a PEPFAR OVC program are deemed to have become more stable and no longer in need of OVC project-provided services. For caregivers and children 17 or under⁴ to be counted as graduated, all child and all caregiver beneficiaries in a household must meet ALL applicable (age and HIV status specific) graduation benchmarks established by PEPFAR for improving stability. Additional guidance and tools to facilitate implementation of these global minimum benchmarks is forthcoming.

1. DOMAIN - HEALTHY

1.1 KEY OBJECTIVE - INCREASE DIAGNOSIS OF HIV INFECTION

1.1.1. BENCHMARK: All children, adolescents, and caregivers in the household have known HIV status or a test is not required based on risk assessment

DATA SOURCES AND DEFINITIONS:

- Caregivers self-reported HIV-positive or negative test results for children (0-9 years)/adolescents (10-17 years)
- For children without HIV status reported by caregivers, case manager has completed a PEPFAR approved HIV risk assessment for children/adolescent showing HIV test not indicated
- Caregivers self-reported HIV test results for HIV-Exposed Infants (HEI) at 18 months of age or at least 1 week after cessation of breastfeeding, whichever comes later
- Caregivers self-reported HIV-positive or negative test results
- For caregivers without HIV status reported, the case manager has completed the PEPFAR HIV risk assessment showing HIV test not indicated

1.2. KEY OBJECTIVE - INCREASE HIV TREATMENT ADHERENCE, CONTINUITY OF TREATMENT, AND VIRAL SUPPRESSION

1.2.1. (a) **BENCHMARK:** All children, adolescents, and caregivers in the household living with HIV with a viral load result documented in the medical record and/or laboratory information systems (LIS) have been virally suppressed for the last 12 months. ⁵OR If viral load testing or viral load testing results are unavailable at clinic treating HIV+ beneficiaries, then:

1.2.1. (b) BENCHMARK: All children, adolescents, and caregivers in the household living with HIV have adhered to treatment for 12 months after initiation of antiretroviral therapy⁶

DATA SOURCES AND DEFINITIONS:

- ART clinicians confirmed that caregivers/children/adolescents living with HIV are virally suppressed or if viral load testing is unavailable, regularly attending appointments and picking up medications over the past 12 months; or
- Caregivers living with HIV and caregivers of children/adolescents living with HIV self-report that they are regularly attending appointments and picking up medications over the past 12 months
- Caregivers living with HIV and adolescents 12 years and older living with HIV self-reported that they have regularly taken medication without missing doses for the past 12 months
- Caregivers for children and adolescents younger than 12 years living with HIV self-reported that children have regularly taken medication without missing doses for the past 12 months

⁴ OVC may be aged 20 or under if they are completing secondary education or an approved economic intervention intended to secure the livelihood of an OVC aging out of the program

⁵ Beneficiaries whose earliest viral load test result was <12 months ago are ineligible to meet this benchmark.

⁶ Beneficiaries who initiated ART <12 months ago, and those with a break in adherence during the 12-month period, are ineligible to meet this benchmark.

1.3. KEY OBJECTIVE - REDUCE RISK OF HIV INFECTION

1.3.1. BENCHMARK: All adolescents 10-17 years of age in the household have key knowledge about preventing HIV infection

DATA SOURCES AND DEFINITIONS:

- Adolescents aged 10-17 years can describe at least 2 HIV infection risks in their local community, can provide at least 1
 example of how they can protect themselves against HIV risk, and can correctly describe the location of at least 1 place
 where HIV prevention support is available.
- 1.4 KEY OBJECTIVE IMPROVE DEVELOPMENT FOR CHILDREN <5 YEARS PARTICULARLY HIV-EXPOSED AND INFECTED INFANTS/YOUNG CHILDREN
- 1.4.1. BENCHMARK: No children <5 years in the household are undernourished

DATA SOURCES AND DEFINITIONS:

- Case manager or health worker confirmed that children <5 years had a mid-upper arm circumference measuring over 12.5cm and showed no sign of bipedal edema (e.g., pressure applied on top of both feet for 3 seconds and did not leave a pit or indentation in the foot)
- Clinician previously treating a child for malnutrition confirmed that child has a z score of > -2
- 2. DOMAIN STABLE
- 2.1. KEY OBJECTIVE INCREASE CAREGIVER'S ABILITY TO MEET IMPORTANT FAMILY NEEDS
- **2.1.1. BENCHMARK:** Caregivers can access money (without selling productive assets) to pay for school fees and medical costs for children 0-17 years of age

DATA SOURCES AND DEFINITIONS:

- Caregivers self-report that school fees for children and adolescents incurred over the past 2 terms were covered by caregivers using non-PEPFAR resources (e.g., Caregivers did not use PEPFAR-provided cash transfers or block grants or scholarships to pay school fees). Caregivers described where payment for the last 2 school terms for school-age children came from (e.g., household financial resources, government provided cash transfer, etc.), and the money to pay the expenses does not come from the selling of a productive household asset.
- Caregivers self-report that costs associated with medicines or transport to medical appointments for children, adolescents, and caregivers incurred over the past 6 months were covered by caregivers using non-PEPFAR resources (e.g., Caregivers did not use cash transfers provided by PEPFAR to pay medical costs). Caregivers described where payment for medical costs over the past 6 months came from (e.g., household financial resources), but the money to pay the expenses comes from a productive source and not from distress selling of household assets.
- 3. DOMAIN SAFE
- 3.1. KEY OBJECTIVE REDUCE RISK OF PHYSICAL, EMOTIONAL, AND PSYCHOLOGICAL INJURY DUE TO EXPOSURE TO VIOLENCE
- **3.1.1. BENCHMARK:** No children, adolescents, and caregivers in the household report experiences of violence (including physical violence, emotional violence, sexual violence, gender-based violence, and neglect) in the last 6 months

DATA SOURCES AND DEFINITIONS:

- Children over 12 years, adolescents, and caregivers self-reported no experiences of abuse, neglect, or exploitation in the last 6 months
- Caregivers reported no experience of abuse, neglect, or exploitation in the last 6 months for children under age 12 years in their care
- 3.1.2. BENCHMARK: All children and adolescents in the household are under the care of a stable adult caregiver

DATA SOURCES AND DEFINITIONS:

- Caregivers identified by child/adolescents as their primary caregivers confirmed that they are adults (at least 18 years old), and have cared for and lived in the same home as the child/adolescent for at least the last 12 months
- 4. DOMAIN SCHOOLED
- 4.1. KEY OBJECTIVE INCREASE SCHOOL ATTENDANCE AND PROMOTION
- **4.1.1. BENCHMARK:** All school-age children and adolescents in the household regularly attended school and progressed during the last year

DATA SOURCES AND DEFINITIONS:

- School administrators confirmed that school-age children/adolescents are enrolled in school and have not missed more than 20% of school days per month during the last 6 months when school was in session
- School administrators confirmed that school-age children/adolescents progressed from one grade to the next grade or graduated in the last school year

APPENDIX F: COP23 GUIDANCE FOR PEACE CORPS TARGET SETTING/REPORTING FOR OVC SERV ACTIVITIES

Purpose: The purpose of this document is to provide target setting and reporting guidance to Peace Corps (PC) PEPFAR posts implementing activities that support Orphans and Vulnerable Children (OVC) programs. This guidance is also for other USG agencies that collaborate with PC and have PC Volunteers (PCVs) placed in their implementing partners that provide comprehensive services to OVC.

Background: PEPFAR's OVC Program framework has 3 distinct but complementary models that are required to address children's vulnerabilities and provide appropriate support services: (1) OVC Comprehensive, (2) OVC Preventive, and (3) DREAMS.

Figure 1: Three Distinct but Complementary OVC_SERV Program Models

OVC Comprehensive

- Family-based
- Children aged 0-17 with known risk factor (i.e., HIV+, SVAC)
- Case management & multiple supportive interventions
- Graduation benchmarks

OVC Preventive

- Group-based
- Boys & girls aged 10

 14 in highest
 burden SNUs
- Single evidencebased intervention

DREAMS

- Individual
- AGYW aged 10-17 at elevated risk of HIV in DREAMS SNUs
- Layered interventions (DREAMS core package)

Individuals may programmatically be in multiple models based on their unique needs. For OVC_SERV categories are mutually exclusive.

Source: MER 2.6.1 Indicator Reference Guide

<u>OVC SERV</u> is a direct (output) measure of the number of individuals receiving PEPFAR OVC program services for children and families across these 3 models.

With the exception of PC Ukraine, in COP 23, all PC posts supporting PEPFAR OVC programs will implement activities that fall under the OVC_SERV Preventive Model. Updated guidance will be provided in the future, should there be modifications in PC Posts' implementation of activities under the OVC_SERV service models. The Peace Corps activities under the OVC_SERV Preventive Model include primary prevention of sexual violence and HIV prevention interventions such as the implementation of approved PC Grassroot Soccer (e.g., PC Skillz, Ragball), Coaching Boys into Men, GLOW/BRO camps, and other clubs co-facilitated by Volunteers. These are prevention intervention activities co-led by PCVs/Staff/Counterparts and serve children aged 10-14 years. Case management and meeting graduation benchmarks are not required and not the responsibility of a PCV. Target setting and reporting for the above activities are clear and straightforward as the results can be directly attributed to PC's work.

In instances when a PCV is placed to work with a CDC- or USAID- implementing partner that provides services to its beneficiaries under the OVC_SERV Comprehensive Model, the nature of the support the PCV provides still falls under the

OVC_SERV Preventive Model – they implement primary prevention of sexual violence and HIV prevention interventions as noted in the previous paragraph. The PCV's prevention activity complements the comprehensive set of services provided by the CDC- or USAID-implementing partner reaching the same beneficiaries. Target setting and reporting for these activities can be double counted, where the CDC- or USAID-implementing partner attributes their targets/results under OVC_SERV Comprehensive and PC attributes their targets/results under OVC_SERV Preventive.

The decision to allow double counting in the above scenario was made following an agreement between PC¹, GHSD/PEPFAR², and ICPI³ in February 2023 to account for the following considerations:

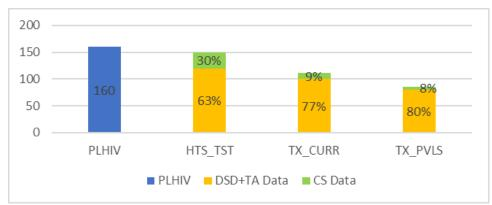
- The importance of attributing OVC_SERV Comprehensive results to the proper implementing partner, who
 ensures that all OVC_SERV beneficiaries have a case plan that monitors their progress toward graduation
 benchmarks (i.e., NOT PC).
- Peace Corps receiving attribution for their results against targets (OVC SERV Preventive).
- It is expected that the double counting of PC towards OVC_SERV Preventive will not significantly impact the total number of OVC_SERV Preventive results and therefore Posts will continue to target and report under OVC_SERV Preventive.

¹PC: Jordana De Leon, Peggy Defay, Katy Weeks, Adam Huebner, Shazad Ahmed ²GHSD/PEPFAR: Gretchen Bachman, Parviez Hosseini, Grace Ferguson, Pooja Vinayak ³ICPI: Jamie Houston, Ivana Ferrer, Madeleine Schneider

APPENDIX G: CENTRAL SUPPORT

Central Support Overview: PEPFAR and global partners are looking to fill gaps in data to enhance epidemiologic and programmatic data in support of OUs' pursuits of the UNAIDS 95-95-95 targets. Central Support (CS) data has been identified as a data classification, that does not overlap with TA or DSD, which could fill these gaps and would add to our understanding of an OU's epidemic – highlighting successes and areas needing support. CS data collection is done in conjunction with DSD/TA data collection, to help provide additional context to services being provided, and the status of the epidemic. In addition to a broader understanding of an epidemic, collection of CS data provides insight into services and funding provided outside of the DSD/TA service definitions through support of Host Country governments.

Definition of Central Support: Centrally supported sites are sites located in areas where PEPFAR is solely providing financial support at the national, regional or district level, with site-level support through annual visits. The purpose of this collection activity is to understand further, how close countries are to achieving the 95-95-95 targets, or how they are maintaining goal targets with the inclusion of Central Support (CS) data. This chart provides an example of how the inclusion of CS data can provide a different view of the epidemic at the OU level.



As evidenced in the chart above, inclusion of CS results allows us to see that this OU is closer to the 95-95-95 goals than previously evidenced with only DSD/TA data.

Data Type vs. Prioritization

- <u>Central Support Data Type:</u> The CS data type, in comparison to the DSD and TA data types, should be reported from
 sites where PEPFAR is **solely providing financial support** at the national, regional or district level, and site support is
 through annual visits. Collection of this data allows for insight into programs not directly supported (but financially
 supported) by PEFPAR.
- <u>Central Support Prioritization:</u> Prioritization levels are determined for SNUs during COP planning, based on where an SNU sits in reaching 95/95/95 goals. CS prioritization is given when site specific activities have transitioned to government or other support.
 - CS Prioritization does not mean all data should be collected under the CS data classification. SNUs with a CS prioritization currently collect data under DSD, TA, and CS data types.
 - o Please review the most recent COP Guidance for further information on the Central Support prioritization.

Central Support Reporting Requirements

- <u>Indicators</u>: Centrally Supported site-level data should be reported for each of the 6 required indicators for centrally supported data: HTS_TST, TX_NEW, TX_CURR, TX_PVLS, PMTCT_STAT, PMTCT_ART.
- <u>Disaggregates</u>: CS results should be disaggregated at the most complete, and specific level possible. Complete reporting on the age/sex disaggregates that sum to the total numerator is necessary for accurate monitoring and review of programmatic framework. If reporting on additional disaggregates is not feasible, please contact please contact GHSD_SI at GHSD_SI@state.gov and copy your PEPFAR Program Manager.
- <u>Frequency:</u> CS Indicators should be reported on at least an annual basis. CS Indicators are available for quarterly reporting for OUs with available data. If available, CS indicators should be reported on a quarterly basis. If reporting annually, CS indicators should be summed (except for TX CURR) so that Q4 data is equal to the annual cumulative.

Implementing Mechanisms (IM):

- Data <u>will not</u> be de-duplicated across CS, DSD/TA. Ensure that you are only submitting applicable data under CS or DSD/TA.
- The same IM can be used for DSD/TA data reporting, with the appropriate CS/DSD/TA tab being utilized in the DATIM entry screens.
- o IMs used for central support are determined on country-by-country basis, and these decisions should have been made during COP discussions.

Data Entry in DATIM:

Required indicators for CS reporting will reflect an option for "CS" reporting where OUs can report site-level
results for centrally supported sites. A snapshot of the tab from the DATIM data entry screen is provided
below.



Details on central support reporting – including the designation of centrally supported SNUs, reporting frequency, and reporting mechanisms - should be decided during COP discussions. Further questions on CS reporting should be directed to your PPM, who can reach out to your DUIT Liaison for additional support as needed.

Central Support Reporting Examples

Central Support PSNU with DSD, TA, and CS Data Types

*Mock data for example purposes only, does not represent a PEPFAR OU.

DCMIII	Dantoon	Implementing	Н	TS_T	ST	T.	X_NE	W	Т	X_NE	N
PSNU	Partner	Mechanism	DSD	TA	CS	DSD	TA	CS	DSD	TA	CS
	Department of Health	1111			2,011			2,011			2,611
Centrally Supported	NGO Partner B	2222	14								-
District	NCO Parter and	3333	188			188			289		
	NGO Partner A 3334		56	12		56	12		312	170	

Data reported for an SNU prioritized as Central Support:

Majority of data reported through the DOH – Mechanism 1111 falls within the CS Data classification

NGO Partner B reports DSD and TA data in a CS prioritized PSNU that does not fall within CS data classification

The example above illustrates summarized results by IM and data type for the PSNU. The data reported by Department of Health reflects results from centrally supported sites within the PSNU. NGO Partner A reports results from sites within the same PSNU that receives DSD or TA support. Therefore, the results summary reflects a mix of DSD, TA, and CS support at the PSNU-level.

The following example provides a snapshot of results by different data types at the site-level:

C'A-	Implementing		HTS_TST			PMTCT_STAT		
Site	Mechanism	DSD	TA	CS	DSD	TA	CS	
Site A	1111	178					246	

The site-level example reflects both DSD and CS results from the same site. However, there are differences in the type of support by program area. PEPFAR is directly assisting with the implementation of testing, but is only providing financial support for PMTCT_STAT. Since PMTCT_STAT activities are still being conducted, but without direct PEPFAR assistance, this data is collected under the CS data type.

Technical Assistance results vs. Central Support results

- Technical assistance data type should be used when PEPFAR is providing ONLY support to improve quality of services through site visits.
- Central support data type should be used when PEPFAR is ONLY providing financial support at an above-site level.

Questions on Central Support Reporting

Please reach out to GHSD_SI@state.gov for any questions or further clarification on your reporting Central Support Data for your OU.

APPENDIX H: MONITORING MORTALITY AMONG PLHIV

A robust civil registration system that provides high quality, directly measured HIV-related mortality data is the best way to monitor mortality. As recommended in the United Nations Statistics Division (UNSD), Principles and Recommendations for a Vital Statistics System, for every death, civil registration systems should collect information such as date and cause of death (COD), age, sex, and place of residence.

Any time activities to reach and reengage patients on treatment are conducted and it is concluded that an ART patient has died, the death should be reported into the formal civil registration system if it is established that this has not already been done. Where it has been done, in settings where death registration systems are active, it may be possible to link existing civil registration records of death and COD with ART patient records to ascertain those who have experienced an interruption in treatment (IIT).

PEPFAR teams should work collaboratively with their Ministries of Health in conjunction with civil registration authorities (often located within Ministries of Interior or Home Affairs) to enhance civil registration and vital statistics systems and to establish consistent procedures for collecting and linking mortality data (i.e., to ensure the same data elements are collected for matching purposes). WHO guidance is available to help countries establish or strengthen civil registration systems. CDC has a team dedicated to strengthening CRVS systems internationally, within the National Center for Health Statistics (NCHS), which is available to provide technical assistance.

Deaths among ART patients that occur in the health facility: Deaths occurring within the health facility should be immediately recorded in the ART register and/other relevant tracking register, which may or may not already include cause of death. The Medical Certificate of Death and Cause of Death (MCCD) should be filled to ascertain COD and is also a data source for obtaining mortality-related data for patients who died in the facility. If filled according to WHO/ICD guidelines, and coded correctly, the underlying cause of death (UCOD) will be identified. When filled correctly, the MCCD will also include a sequence of events leading to the immediate cause of death. It will also list conditions that are not in the causal chain but are related to the cause of death. If these are entered electronically (through the WHO DHIS mortality module or alternative electronic system), these fields (Part I, a-d, and Part II) can all be coded and/or searched.

MCCD forms are typically embedded in national death reporting forms, which include demographic information and other country-specific requirements for registration. Completed death reporting forms should be sent to the national registration authorities for legal registration. Even without COD, recording and reporting all deaths among patients living with HIV, and the general population, as well as knowing mortality rates, etc., is valuable.

Deaths among ART patients that occur outside the health facility: Deaths that occur outside the facility should be confirmed by unambiguous report of family or close acquaintance (i.e., it should not be presumed). COD in community settings is commonly ascertained through verbal autopsy. Verbal autopsy is a method of gathering health-information about a patient that has died in order to determine their probable COD; it typically includes an interview with a caregiver to elicit known diagnoses, signs, and symptoms experienced by the deceased as well as an open narrative describing the circumstances of the death. Where a system for verbal autopsy is in place, PEPFAR teams should coordinate with local authorities to identify the best COD information available (e.g., reported conditions, open narrative, probable COD assigned). Where such a system is not in place, verbal autopsy could be introduced or, for purposes of this indicator, unvalidated family reporting can be accepted to determine cause of death. For more information on verbal autopsy, see the WHO verbal autopsy standards.

Caveats: It is widely acknowledged that even where reporting is required, mortality data, especially cause of death, are often underreported or inaccurate. Where high quality MCCD is available, PEPFAR teams can expect to find UCOD according to the standard definitions provided. However, where systems are weak, teams may need to use whatever COD information is available for reference to best describe conditions co-existing at the time of death. For verbal autopsy, it should also be noted that since verbal autopsy results are generally considered valid only at the population level, teams are likely to be able to elicit information about conditions coexisting at the time of death rather than a specific UCOD. For reference, the National Center for Health Statistics at CDC compiled a status table below, that describes the completeness of mortality and COD reporting in several PEPFAR countries.

Country	National death registration coverage rate, based on country	Source of National death registration coverage rate	National death registration with COD coverage rate (From either from MCCD or VA)	Source of National death registration with COD coverage rate	National death registration coverage rates, based on official UNSD Data	Year(s) for Official UNSD Data	Latest year that death registration data was submitted to UNSD from 2019 Population and Vital Statistics Report
Angola	-	-	-	-	-	-	-
Botswana	76.3%	http://www.statsbots.org. bw/sites/default/files/publ ications/Vital%20Statistics %20%202015.pdf	-	-	75%	2014	2014
Burundi	-	-	-	-	-	-	-
Cameroon	-	-	-	-	-	-	-
Cote d'Ivoire	-	-	-	-	-	-	-
DRC	-	-	-	-	-	-	-
Eswatini	55%	Unofficial	40%		less than 75%	2010-2015	-
Ethiopia	-	-	-	-	-	-	-
Ghana	19% (2013)	http://www.statsghana.go v.gh/docfiles/publications/ CRVS%20Assessment%20R eport%20Final %2018.04.1 7.pdf	Limited	http://www.statsghana.go v.gh/docfiles/publications/ CRVS%20Assessment%20R eport%20Final %2018.04.1 7.pdf	25%	2014	2013
Kenya	41%	Report: Mortality Trends in Kenya 2012-2016: Cause of death, trends, and data quality (March 2018)	33.1% (with MCCD)	Report: Mortality Trends in Kenya 2012-2016: Cause of death, trends, and data quality (March 2018)	45.6%	2014	2016
Lesotho	-	-	-	-	less than 75%	2010-2015	2012
Malawi	<10%	Unofficial	<10%	Unofficial	less than 50%	2008	-
Mozambique	-	-	-	-	-	-	-
Namibia	88.5%	http://pubdocs.worldbank. org/en/184451466711154 296/1617304-Namibia- ID4D-Web.pdf	-	-	70%	2008	
Nigeria	12.5%	Unofficial	-	-	-	-	-
Rwanda	30% (2014/2015)	NISR (2015), referenced in 2016 report: https://www.unicef.org/rw anda/RWA resources crvs cafinal.pdf	"practically no reliable CoD recorded"	https://www.unicef.org/rw anda/RWA_resources_crvs cafinal.pdf	less than 75%	2010-2015	2012
South Africa	96% (2011-2016)	http://www.statssa.gov.za/ publications/P03093/P030 932016.pdf	92% (2015)	http://www.who.int/gho/ mortality_burden_disease/ registered_deaths/en/	75-89%	2008	2014
Tanzania	~16% (2017)	Unofficial	8% (VS)	2018 article: http://www.vitalstrategies. org/vital-stories/tanzania- cause-92-deaths-unknown- solution-better-data/	less than 75%	2010-2015	-
Uganda	<1% (2014)	https://www.globalfinanci ngfacility.org/sites/gff_ne w/files/documents/Uganda -Investment-Case.pdf	-	-	-	-	-
Zambia	20% (2016)	Country Presentation made in 2018, by DNRPC (Department of National Registration, Passport and Citizenship)	20%	All registered deaths require a COD, rate assumed	-	-	-
Zimbabwe	-	-			-	-	-

For additional information on the quality of mortality and cause of death data, please see the resources below.

- WHO Analyzing mortality levels and causes-of-death https://www.who.int/standards/classifications/classification-of-diseases/services/analysing-mortality-levels-and-causes-of-death
- CRVS Knowledge Gateway Learning Centre: Modules 4 & 5 https://crvssystems.ca/crvs-elearning-course

APPENDIX I: PROPOSED HIV-SPECIFIC SHORT CAUSE OF DEATH LIST

Proposed HIV-specific short Cause of Death list, with ICD-10 codes mapped accordingly for reference

1. HIV disease resulting in TB

a. B20.0 HIV disease resulting in mycobacterial infection – HIV disease resulting in tuberculosis

2. HIV disease resulting in cancer

- a. B21.0 HIV disease resulting in Kaposi's sarcoma
- b. B21.1 HIV disease resulting in Burkitt's lymphoma
- c. B21.2 HIV disease resulting in other types of non-Hodgkin lymphoma
- d. B21.3 HIV disease resulting in other malignant neoplasms of lymphoid, haematopoietic and related tissue
- e. B21.7 HIV disease resulting in multiple malignant neoplasms
- f. B21.8 HIV disease resulting in other malignant neoplasms
- g. B21.9 HIV disease resulting in unspecified malignant neoplasms

3. HIV disease resulting in other infectious and parasitic diseases

- a. B20.1 HIV disease resulting in other bacterial infections
- b. B20.2 HIV disease resulting in cytomegaloviral disease
- c. B20.3 HIV disease resulting in other viral infections
- d. B20.4 HIV disease resulting in candidiasis
- e. B20.5 HIV disease resulting in other mycoses
- f. B20.6 HIV disease resulting in Pneumocystis jirovecii pneumonia HIV disease resulting in Pneumocystis carinii pneumonia
- g. B20.7 HIV disease resulting in multiple infections
- h. B20.8 HIV disease resulting in other infectious and parasitic diseases
- B20.9 HIV disease resulting in unspecified infectious or parasitic disease HIV disease resulting in infection

4. Other HIV disease, resulting in other diseases or conditions leading to death

- a. B22 HIV disease resulting in other specified diseases (including: encephalopathy, lymphoid interstitial pneumonitis, wasting syndrome, and others)
- b. B23 HIV disease resulting in other conditions (including: acute HIV infection syndrome, (persistent) generalized lymphadenopathy, haematological and immunological abnormalities, and others)
- c. B24 Unspecified HIV disease

5. Other natural causes

a. Any patient who died from natural causes (including certain cancers and infections, etc.) that were not directly related to HIV disease

6. Non-natural causes

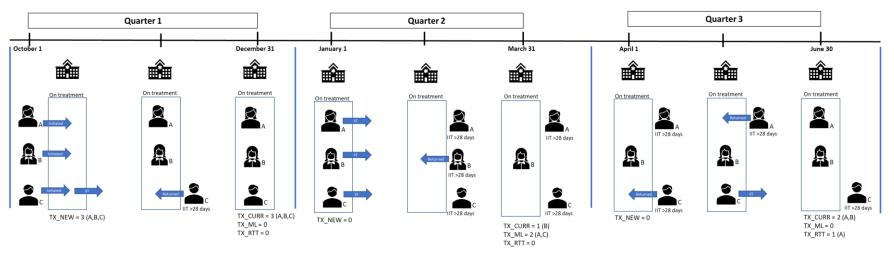
a. Any patient who died from non-natural causes (e.g., trauma, accident, suicide, war, etc.)

7. Unknown cause

a. Patients in whom cause of death was truly not known

APPENDIX J: VISUAL REPRESENTATION OF TX_CURR, TX_ML, TX_NEW, AND TX_RTT

The following visual represents hypothetical scenarios of patients A, B, and C moving in and out of treatment over the course of 3 quarters. Refer to the indicator reference sheets for TX CURR, TX ML, TX NEW, and TX RTT for the full definition of each indicator and additional guidance. When considering scenarios like the ones below, programs should continuously review data to note patterns of patient initiation and interruption in treatment and adjust programs to meet the needs of newly initiating clients.



Quarter 1: Patient C was newly initiated on treatment. During the reporting period, Patient C did not attend an appointment and had no clinical contact for 28 days after that appointment. Patient C was then contacted and came in for an appointment. At the end of the reporting period, Patient C is on treatment.

- Patient C is counted in TX_CURR because they were on treatment at the end of the reporting period.
- Patient C is not counted in TX_ML because they restarted treatment after >28 days of being off treatment and are on treatment at the end of the reporting period.
- Patient C is not counted in TX_RTT because patients are excluded from TX_RTT in the quarter on which they initiated treatment. A patient cannot be included in TX_NEW and TX_RTT in the same reporting period.

Quarter 2: Patients A, B, and C started the reporting period on treatment, but all did not attend an appointment and had no clinical contact for 28 days afterwards. Patient B was successfully contacted and came in for an appointment. At the end of the quarter. Patient B is on treatment.

- Patient B is counted in TX_CURR because they are on treatment at the end of the reporting period.
- Patient B is not counted in TX_ML because they are on treatment by the end of the reporting period.
- Patient B is not counted in TX_RTT because they were on treatment at the end of the previous reporting period.
- Patients A and C are counted in TX_ML because they started
 the reporting period on treatment but experienced an
 interruption in treatment and were not on treatment at the
 end of the reporting period. Patients A and C are eligible to be
 counted in TX_RTT in the next reporting period if they 1) are
 successfully re-engaged during the next reporting period and
 2) are on treatment at the end of the next reporting period.

Quarter 3: Patients A and C started the reporting period not on treatment. Patient A was successfully contacted and came in for an appointment. Patient C was contacted and came in for an appointment but experienced an interruption in treatment again during the reporting period. By the end of the reporting period, Patients A and B are on treatment.

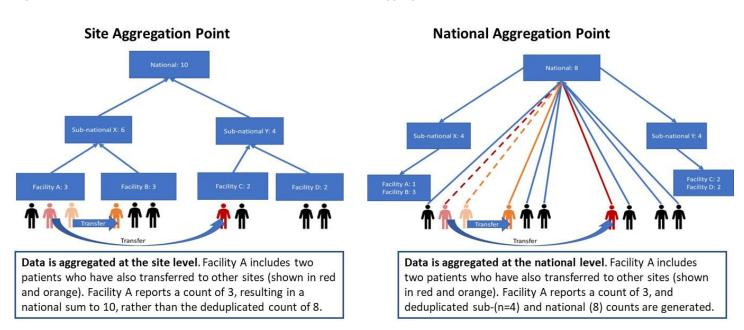
- Patients A and B are counted in TX_CURR because they are on treatment at the end of the reporting period.
- Patient A is counted in TX_RTT because they were not on treatment at the end of the previous reporting period, were returned to treatment during the reporting period, and were on treatment at the end of the reporting period.
- Patient C is not counted in TX_ML in this reporting period because Patient C did not start the reporting period on treatment. Patient C is not counted in TX_RTT because Patient C did not remain on treatment until the end of the reporting period.

APPENDIX K: POINTS OF DATA AGGREGATION FOR GREATER REPORTING ACCURACY

Focusing on individual level data at large scale can enable programs to understand the particular challenges and gaps faced by individuals that may not be easily addressed at the single facility level. Examples include mobile populations, people who experience repeated interruptions in treatment, and groups that may face stigma and discrimination but not be well-categorized by standard key population groups. Closing these gaps and challenges will be critical to closing the last mile to end HIV/AIDS as a public health threat. This appendix illustrates the value and goal of moving towards national level aggregation point health information systems. As PEPFAR moves towards a sustainable ongoing response to ending HIV/AIDS as a public health threat and maintaining public health control of HIV/AIDS it is important to move towards national aggregation point health information systems that can fully serve the needs of clients.

National HIV health information systems can be broadly categorized by the point at which individual level data are aggregated. Whether paper or electronic, individual level data are always collected at the site in the patient record or register. Figure 1 depicts increasing accuracy in the indicator calculations moving from aggregation at the site to aggregation from national individual level data de-duplicated across sites.

Figure 1: Point at Which Individual Level Data Are Turned Into Aggregate Data



The table below highlights key factors related to where indicator data are generated (i.e., point data are aggregated to calculate indicators).

Table 1: Key Implications of Point at Which Data Aggregation is Generated

able 1. Key implications of Former Batta Abbit Educion is Generated								
	Site	National						
		Person level deduplication occurs across all sites and data sources consolidated within the country.						
	implementing mechanism at one site, allowing for accurate site level attribution as well as attribution	Accounts for patient movement across sites and sub national units throughout the country, allowing for accurate national level attribution as well as attribution to site, IP, and sub national unit.						

Calculating	Indicators are calculated at the site level –	All indicators at all levels are calculated from the national
Indicators	where sub national and national values are	data repository (NDR).
	estimated by summing site level indicators.	
Data Quality	Conducted at site to recreate reported values and	Ongoing batch review across all sites for data element
Review	to review sample records for completeness – both	completeness and internal content consistency, with follow
	content and inclusion.	up to sites for resolution; monitoring for data integrity and
		volume changes; periodic check at sites for persons not
		captured electronically.
Reporting to	Manual entry or electronic import and combined	Electronic import of site level, sub national level, and
HQ	other indicator data, as well as other data	national level values and combined with other indicator
	streams.	data.

