



DATIM ERB Processor App Direct Data Entry Instructions for Prime Partners

COP23/FY24 Expenditure Reporting

Table of Contents

•	ERB Processor App Overview	3-7
•	Primes	8-34
	Entering Expenditures	8-15
	Error Checks – Errors	16-24
	Error Checks – Reviews	25-33
•	Primes Entering Subrecipients	34-31
	Entering Expenditures	35-42
	Error Checks – Errors	43-55
	Error Checks – Reviews	56-64
•	Additional Support	65-68
•	Appendix	69-87
	Full List of Unlikely Combinations of Program Area and Beneficiary	70-73
	Full List of Unlikely Combinations of Program Area and Cost Category- Reviews	74-82
	Full List of Unlikely Combinations of Program Area and Cost Category- Errors	83-87



ERB Processor App Overview



Updates in FY24

- 1. Shift to Beneficiary/Sub-Beneficiary to Targeted Beneficiary Reporting
 - Targeted Beneficiaries include: AGYW, Pregnant & Breastfeeding Women, Children, OVC, Military, Key Populations, Non-Targeted Populations
 - Beneficiary reporting guidance (including differences between beneficiary reporting) is available in the <u>PEPFAR Financial</u> <u>Classifications Reference Guide</u>
- 2. Program Area Updates
 - List of updates available in the <u>PEPFAR Financial Classifications Reference Guide</u>
- 3. Access to Exports for Partners and Agencies through DATIM Genie & ERB Processor App
 - DATIM Genie provides IM-level data, and includes budget amounts and <u>Allocated Beneficiaries</u>, refreshed nightly
 - ERB Processor App provides Partner-level data, and includes partner-level specifics, refreshed real time as users "Save" entries

For more details on these updates, please review the <u>What's New For COP23/FY24 Expenditure Reporting Page</u> on PEPFAR Zendesk.



Reminders from FY23: Online Data Entry

- Data entry can now be completed within the Expenditure • Reporting & Budget (ERB) Processor App.
 - The App now provides **<u>Prime Partner</u>** users with the ability to enter interventions information and expenditure amounts into the App **directly**
 - The new data entry functionality **integrates with the** — **Expenditure Template** tab of the existing expenditure template, to ensure that offline work can still be done, and then copied and pasted or imported into the App
 - The online data entry functionality will also have real time validations, providing error/Review messages as unlikely combinations are entered

essor			
Unit	Prime Partner		
frica 👻			
	Palladium International, LLC	Valid	Total: \$0.00
22 (FY23) 👻			
m	IMPORT		
	A	В	С
- 7200AA1 👻		Program Management	Categorization of Intervention 2
-	Notes	Program Management	Notes
:	Program Area	PM: IM Program Management-NSD	Program Area
	Beneficiary	Non-Targeted Pop: Not disaggregated	Beneficiary
	Cost Category	Program management expenditures	Expenditures against Intervention 2
	Personnel: Salaries- Health Care Workers- Clinical	N/A	
	Personnel: Salaries- Health Care Workers- Ancillary	N/A	
	Personnel: Salaries- Other Staff		
	Fringe Benefits		
	0 Travel: International Travel		
	1 Travel: Domestic Travel		
	2 Equipment: Health Equipment		
	3 Equipment: Non-Health Equipment		
	4 Supplies: Pharmaceutical	N/A	
	5 Supplies: Health- Non Pharmaceutical	N/A	
	6 Supplies: Other Supplies		
	7 Contractual: Contracted Health Care Workers- Clinical	N/A	
	8 Contractual: Contracted Health Care Workers- Ancillar	y N/A	
	9 Contractual: Contracted Interventions	N/A	
1	0 Contractual: Other Contracts		
1	1 Construction		
	2 Training		
	3 Other: Financial Support for Beneficiaries		
1	4 Other: Other		
	5 Indirect Charges		
	6 Total Expenditure per Intervention (Sum of Cost Categories)	\$0.00	\$0.0

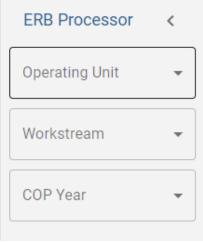
Above: New ERB Processor App Data Entry Fields



Accessing the ERB Processor App

- Sign into https://www.datim.org
- On the top right-hand corner of the screen, select the apps menu.
- Within the App menu, select the ERB Processor App
- For Workstream, select "Expenditure Reporting"
- For COP Year, select "COP23 (FY24)"
- If your mechanism is not available, please work with your agency POCs to update FACTS Info Next Gen (FI-NG) to indicate that this mechanism was active in COP23FY24

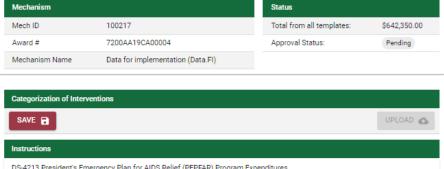
	ATIM lity - Transparency - Impact				
		Sign in			
		Username			
		Password			
		Sign in			
		Forgot password?			
			<mark>ہ</mark> د	2 🏢	
	ERB Processor			錼	
hly recon	ERB Processor			_	
elect the					





ERB Processor App Layout

 Like FY23 reporting last year, the ERB Processor App is broken down into two sections for reporting: Prime and Subrecipients, with the Prime expenditure entry at the top of the page and Subrecipient entry below



DS-4213 President's Emergency Plan for AIDS Relief (PEPFAR) Program Expenditures OMB Control No. 1405-0208 OMB approval expires 07/31/2024 Burden-24 hours

This template should be used for reporting Fiscal Year 2023 (October 1, 2022 - September 30, 2023) PEPFAR program expenditures by Implementing Partners and their subrecipients; a separate template should be completed for each separate Operating Unit (OU) and Award, and any subrecipients whose expenditures are greater than \$25,000. Please read through expenditure reporting guidance, instructions on this template prior to completing this form. All guidance and instructions can be found at <u>https://datim.zendesk.com</u>.

Public reporting burden for this collection of information is estimated to average 24 hours per response, including time required for searching existing data sources, gathering the necessary documentation, providing the information and/or documents required, and reviewing the final collection. You do not have to supply this information unless this collection displays a currently valid OMB control number. If you have comments on the accuracy of this burden estimate and/or recommendations for reducing it, please send them to: Office of the US Global AIDS Coordinator (S/GAC) U.S. Department of State, 1800 G Street, NW, 10th Floor, Washington, DC 20006.

Prime Partner			
Palladium International, LLC		2 Errors	Total: \$616,350.00
Subrecipients below \$25,000			
NAME		Valid	Total: \$26,000.00 🗸
	ADD SUBRECIPIENT		
Narrative			~



Prime Partner Expenditures



Entering Expenditures Prime Partners



Complete Prime Expenditures

- Once you have accessed the ERB Processor App page for your mechanism, you can enter intervention information (Program Area and Beneficiary) and expenditures
- Color-coded error and Review validations are available for unlikely combinations of Program Area and Beneficiary, as well as Program Area and Cost Category in the errant cell that needs to be reviewed/corrected
 - Errors are highlighted in red and will cause the validation to fail,
 i.e., the upload will not be successful
 - Reviews are highlighted in yellow and should be reviewed to ensure that they are correct, since these entries are unlikely
 - If you require clarification for why the validation is necessary, an explanation for each validation is available under the reporting table
- To review the full list of unlikely combinations, please see Appendix A, B, and C of this document, as well as the Error Checks section for Prime Partners

	A	В	C
1		Program Management	Categorization of Intervention 2
2	Notes	Program Management	Notes
3	Program Area	PM: IM Program Management-NSD	C&T: HIV Clinical Services-NSD
4	Beneficiary	Non-Targeted Pop: Not disaggregated	Females: Not disaggregated
5	Cost Category	Program management expenditures	Expenditures against Intervention 2
6	Personnel: Salaries- Health Care Workers- Clinical	N/A	
7	Personnel: Salaries- Health Care Workers- Ancillary	N//	\$ 1,5
8	Personnel: Salaries- Other Staff		3 20,0
9	Fringe Benefits	\$ 10,000	\$ 12,5
10	Travel: International Travel	\$ 125,000	
11	Travel: Domestic Travel	\$ 85,000	
12	Equipment: Health Equipment		
13	Equipment: Non-Health Equipment		\$ 123,8
14	Supplies: Pharmaceutical	N/A	
15	Supplies: Health- Non Pharmaceutical	N/A	
16	Supplies: Other Supplies		
17	Contractual: Contracted Health Care Workers- Clinical	N/A	
18	Contractual: Contracted Health Care Workers- Ancillary	N/A	
19	Contractual: Contracted Interventions	N/A	
20	Contractual: Other Contracts		\$ 250,0
21	Construction		
22	Training	\$ 24,050	
23	Other: Financial Support for Beneficiaries		
24	Other: Other		\$ 265,8
25	Indirect Charges		\$ 25,0
26	Total Expenditure per Intervention (Sum of Cost Categories)	\$244,050.00	\$703,697.00
Valio	lation	•	

vorker expenditures entered in site level non-service delivery interventions prior to submission Varning 2: Intervention 2: Please use the narrative box to explain your Other:Other expenses



Step 1: Select Program Area

- Select the Program: Subprogram-Service Delivery (or non) combination from the drop down list.
- <u>**Do not paste**</u> values into these cells; use the program area drop down list. If a chosen value in this cell does not exactly match one of the options on the drop down list, this error will not constitute a valid submission in DATIM, **i.e.**, **validation will fail.**

	A	В	С
1		Program Management	Categorization of Intervention 2
2	Notes	Program Management	Notos
3	Program Area	PM: IM Program Management-NSD	¥
4	Beneficiary	Non-Targeted Pop: Not disaggregated	Beneficiary 🗸
5	Cost Category	Program management expenditures	Expenditures against Intervention 2



Step 1: Select Program Area

- The complete list of the unique combination options on the program drop down list is shown here
- These reflect the new program areas introduced in COP23, available in the <u>Financial Classifications Reference Guide</u>
- Please note the following abbreviations that are used on this list:
 - C&T= Care and Treatment
 - HTS= Testing
 - PREV= Prevention
 - SE= Socioeconomic
 - ASP= Above Site Programs
 - SD= service delivery
 - NSD= non-service delivery

•C&T: HIV Clinical Services-SD •C&T: HIV Clinical Services-NSD •C&T: HIV Laboratory Services-SD C&T: HIV Laboratory Services-NSD •C&T: HIV Drugs-SD •C&T: HIV Drugs-NSD •C&T: HIV/TB-SD •C&T: HIV/TB-NSD •HTS: Facility-based testing-SD •HTS: Facility-based testing-NSD •HTS: Community-based testing-SD •HTS: Community-based testing-NSD •PREV: Non-Biomedical HIV Prevention-SD •PREV: Non-Biomedical HIV Prevention-NSD •PREV: VMMC-SD •PREV: VMMC-NSD •PREV: PrEP-SD •PREV: PrEP-NSD PREV: Medication assisted treatment-SD PREV: Medication assisted treatment-NSD •PREV: Condom & Lubricant Programming-SD •PREV: Condom & Lubricant Programming-NSD PREV: Not Disaggregated-SD •PREV: Not Disaggregated-NSD •PREV: Violence Prevention and Response-SD •PREV: Violence Prevention and Response-NSD •SE: Case Management-SD •SE: Case Management-NSD •SE: Economic strengthening-SD •SE: Economic strengthening-NSD

•SE: Education assistance-SD SE: Education assistance-NSD •SE: Psychosocial support-SD •SE: Psychosocial support-NSD •SE: Food and nutrition-SD •SE: Food and nutrition-NSD •ASP: Procurement & supply chain management-NSD ASP: Human resources for health-NSD ASP: Laboratory systems strengthening-NSD •ASP: Public financial management strengthening-NSD •ASP: Management of Disease Control Programs-NSD •ASP: Laws, regulations & policy environment-NSD •ASP: Surveys, Surveillance, Research, & **Evaluation (SRE)-NSD** •ASP: Health Management Information Systems (HMIS)-NSD •PM: IM Program Management-NSD •PM: IM Closeout costs-NSD PM: USG Program Management-NSD



Step 2: Select Targeted Beneficiary

- Select the Targeted Beneficiary from the drop down list.
- <u>Do not paste</u> values into these cells; use the targeted beneficiary drop down list. If a chosen value in this cell does not exactly match one of the options on the drop down list, this error will not constitute a valid submission in DATIM, **i.e.**, **validation will fail.**

	A	В	С
1		Program Management	Categorization of Intervention 2
2	Notes	Program Management	Notes
3	Program Area	PM: IM Program Management-NSD	C&T: HIV Drugs-NSD
4	Beneficiary	Non-Targeted Pop: Not disaggregated	Ť
5	Cost Category	Program management expenditures	Expenditures against Intervention 2



Step 2: Select Targeted Beneficiary

- The complete list of the targeted beneficiary drop down list is shown here
- These reflect the new Targeted Beneficiary/Allocated Beneficiary structure introduced in COP23, available in the <u>Financial Classifications Reference Guide</u>
- Please note the following abbreviations that are used on this list:
 - AGYW: Adolescent Girls and Young Women
 - OVC: Orphans and Vulnerable Children

- •AGYW
- •Key Populations
- •Pregnant and Breastfeeding Women
- •OVC
- •Children
- •Military
- •Non-Targeted Populations



Step 2: Program Management always Intervention 1

- The first intervention Program Area drop down now only includes the relevant Program Management (PM) Program Areas for your mechanism (i.e., Peace Corps mechanisms will see "PM:USG Program Management-NSD" in their drop down).
- If your mechanism does not have a PM Budget, please leave this intervention empty.

	A	В	С
1		Program Management	Categorization of Intervention 2
2	Notes	Program Management	Notes
3	Program Area	PM: IM Program Management-NSD	C&T: HIV Drugs-NSD 🖕
4	Beneficiary	Non-Targeted Pop: Not disaggregated	·
5	Cost Category	Program management expenditures	Expenditures against Intervention 2



Step 3: Enter Expenditure by Sub Cost Category

• For each intervention, enter expenditures into the appropriate sub cost categories

	A	В	С
1		Program Management	Categorization of Intervention 2
2	Notes	Program Management	Notes
3	Program Area	PM: IM Program Management-NSD	C&T: HIV Drugs-NSD 🖕
4	Beneficiary	Non-Targeted Pop: Not disaggregated	Females: Not disaggregated 👻
5	Cost Category	Program management expenditures	Expenditures against Intervention 2
6	Personnel: Salaries- Health Care Workers- Clinical	N/A	
7	Personnel: Salaries- Health Care Workers- Ancillary	N/A	
8	Personnel: Salaries- Other Staff		\$ 2,385,700
9	Fringe Benefits		
10	Travel: International Travel		
11	Travel: Domestic Travel		
12	Equipment: Health Equipment		\$ 125,000
13	Equipment: Non-Health Equipment		\$ 250,000
14	Supplies: Pharmaceutical	N/A	
15	Supplies: Health- Non Pharmaceutical	N/A	
16	Supplies: Other Supplies		
17	Contractual: Contracted Health Care Workers- Clinical	N/A	
18	Contractual: Contracted Health Care Workers- Ancillary	N/A	
19	Contractual: Contracted Interventions	N/A	
20	Contractual: Other Contracts		
21	Construction		
22	Training		
23	Other: Financial Support for Beneficiaries		
24	Other: Other		
25	Indirect Charges	\$ 1,235,960	
26	Total Expenditure per Intervention (Sum of Cost Categories)	\$1,235,960.00	\$2,760,700.00



Validation Checks: Errors and Reviews Prime Partners



ERB Processor App: Errors

- Below is a list of the possible validation errors you can receive in the ERB Processor App with page numbers to navigate to the page with further explanation:
- Errors are for entries that cannot be reported, as they contradict PEPFAR Financial Classification definitions. These will be showstoppers; i.e., the validation will fail and the mechanism cannot be uploaded.

Validation Message	Page #s
Missing Program Area	19
Missing Targeted Beneficiary	20
Duplicate Intervention	21
Indirect Charges	22
Program Management: Healthcare Worker	23
Program Management: Health Supplies	24
Above Site Programs: Salaried Healthcare Workers	25



Missing Program Area

- The feedback indicates the intervention where the Program Area is missing.
- Message (in Validation box): "Intervention [#]: Program Area is required"
- **Resolution**: Add a Program Area for the errant Intervention

	A	B	C	D
1		Program Management	Categorization of Intervention 2	Categorization X
2	Intervention Name	Intervention name	Intervention name	Intervention name
3	Program Area	PM: IM Program Management-NSD	Program Area 🗸 👻	C&T: HIV Drugs-SD 🖕
4	Targeted Beneficiary	Non-Targeted Populations	AGYW 🖕	Targeted Beneficiary 🖕
5	Cost Category	Program management expenditures	Expenditures against Intervention 2	Expenditures against Intervention 3
6	Personnel: Salaries- Health Care Workers- Clinical	N/A		
7	Personnel: Salaries- Health Care Workers- Ancillary	N/A		
в	Personnel: Salaries- Other Staff	\$ 1.00		
	Fringe Benefits			
10	Travel: International Travel			
11	Travel: Domestic Travel			
12	Equipment: Health Equipment			
13	Equipment: Health Equipment Equipment: Non-Health Equipment			
14	Equipment: Non-Health Equipment Supplies: Pharmaceutical	817A		
14		N/A		
15	Supplies: Health- Non Pharmaceutical	N/A		
	Supplies: Other Supplies			
17 18	Contractual: Contracted Health Care Workers- Clinical	N/A		
18	Contractual: Contracted Health Care Workers- Ancillary	N/A		
	Contractual: Contracted Interventions	N/A		
20	Contractual: Other Contracts			
21	Construction			
22	Training			
23	Other: Financial Support for Beneficiaries			
24	Other: Other			
25	Indirect Charges			
	Total Expenditure per Intervention (Sum of Cost			
26	Categories)	\$1,000	\$10,00	\$10,000
	Categories) Jation	\$1,000	\$10,000	\$10,000
/alic	Categories)	\$1,000	\$10.00	9 \$10,000
/alic	Categories) fation	\$1,000	\$10,00	0 510.000
/alic	Categories) fation r 1: Intervention 2: Program Area is required r 1: Intervention 5: Original Frequences		\$10,00	9 510,000
/alic	Categories) fation	\$1,000	c	D
/alic	Categories) fation r 1: Intervention 2: Program Area is required r 1: Intervention 5: Original Frequences		c	D
/alic	Categories) Intervention 2: Program Area is required	в	c	D
/alic	Categories) fation r 1: Intervention 2: Program Area is required r 1: Intervention 5: Original Frequences	в	c	D
/alic	Categories) Intervention 2: Program Area is required	B Program Management	C Categorization of Intervention 2	D Categorization of Intervention 3
/alio	Categories) Intervention 2: Program Area is required	B Program Management	C Categorization of Intervention 2	D Categorization of Intervention 3
	Categories) sation r 1: Intervention 2: Program Area is required A Intervention Name Program Area	B Program Management Intervention name PM: IM Program Management-NSD	C Categorization of Intervention 2 Intervention name Program Area	D Categorization of Intervention 3 X Intervention name
	Categories) fation r 1: Intervention 2: Program Area is required intervention 2: Descent and receptored A	B Program Management Intervention name PM: IM Program Mangement-NSD Non-Targeted Populations *	C Categorization of Intervention 2 × Intervention name Program Area	D Categorization of Intervention 3 × Intervention name C&T: HIV Drugs-NSD Targeted Beneficiary
/alic Erro	Categories) sation r 1: Intervention 2: Program Area is required A Intervention Name Program Area	B Program Management Intervention name PM: IM Program Management-NSD	C Categorization of Intervention 2 Intervention name Program Area	D Categorization of Intervention 3 × Intervention name C&T: HIV Drugs-NSD •
	Categories) fation r 1: Intervention 2: Program Area is required A Intervention Name Program Area Targeted Beneficiary	B Program Management Intervention name PM: IM Program Management-NSD Non-Targeted Program management	C Categorization of Intervention 2 Intervention name Program Area AGYW	D Categorization of Intervention 3 × Intervention name C&T: HIV Drugs-NSD Targeted Beneficiary Expenditures egainst Intervention 3
Valic Erro 2 1 3 1 5 (3	Categories)	B Program Management Intervention name PM: IM Program Management ASD Program management expenditures Program management	C Categorization of Intervention 2 × Intervention name Program Area AGVW Expenditures egainst Intervention 2	D Categorization of Intervention 3 × Intervention name C&T: HIV Drugs-NSD Targeted Beneficiary Expenditures egainst Intervention 3
Erro 22 1 3 1 5 0	Categories) fation r 1: Intervention 2: Program Area is required A Intervention Name Program Area Targeted Beneficiary Cost Category	B Program Management Intervention name PM: IM Program Management ASD Program management expenditures Program management	C Categorization of Intervention 2 × Intervention name Program Area AGVW Expenditures egainst Intervention 2	D Categorization of Intervention 3 × Intervention name C&T: HIV Drugs-NSD Targeted Beneficiary Expenditures egainst Intervention 3
Valic Erro	Categories)	B Program Management Intervention name PM: IM Program Management ASD Program management expenditures Program management	C Categorization of Intervention 2 × Intervention name Program Area AGVW Expenditures egainst Intervention 2	D Categorization of Intervention 3 × Intervention name C&T: HIV Drugs-NSD Targeted Beneficiary Expenditures egainst Intervention 3



Missing Targeted Beneficiary

- The feedback indicates the intervention where the Targeted Beneficiary is missing.
- Message (in Validation box): "Intervention Categorization of Intervention [#] Beneficiary is missing"
- **Resolution**: Add a Targeted Beneficiary for the errant Intervention

	A	В	C		D	
1		Program Management	Categorization of Intervention 2	×	Categorization of Intervention 3	×
2	Intervention Name	Intervention name	Intervention name		Intervention name	
3	Program Area	PM: IM Program Management-NSD	Program Area	¥	C&T: HIV Drugs-SD	•
4	Targeted Beneficiary	Non-Targeted Populations	AGYW	-	Targeted Beneficiary	ļ
5	Cost Category	Program management expenditures	Expenditures agains Intervention 2	t	Expenditures against Intervention 3	
6	Personnel: Salaries- Health Care Workers- Clinical	experior ures		\$ 10,000		0.00
	Personnel: Salaries- Health Care Workers- Ancillary	N				
	Personnel: Salaries- Other Staff	\$ 1,0				
	Fringe Benefits	•				
0	Travel: International Travel					
1	Travel: Domestic Travel					
2	Equipment: Health Equipment					
3	Equipment: Non-Health Equipment					
4	Supplies: Pharmaceutical	N	A			
5	Supplies: Health- Non Pharmaceutical	N				
6	Supplies: Other Supplies	14				
7	Contractual: Contracted Health Care Workers- Clinical	N	4			
8	Contractual: Contracted Health Care Workers- Ancillary	N				
19	Contractual: Contracted Interventions	N				
0	Contractual: Other Contracts					
1	Construction					
2	Training					
3	Other: Financial Support for Beneficiaries					
24	Other: Other					
25	Indirect Charges					
	Cost Expenditure per Intervention (Sum of Cost Categories)	\$1,00	0	\$10,000	\$10,0	000
26 /alid	Total Expenditure per Intervention (Sum of Cost Categories) lation	\$1,00	ַי	\$10,000	\$10,0	000
26 /alid	Total Expenditure per Intervention (Sum of Cost Categories)	\$1,00		\$10,000	\$10,0	000
26 /alid	Total Expenditure per Intervention (Sum of Cost Categories) lation 2. Intervention 3: Beneficiary is required	<u>.</u>		\$10,000		000
26 /alid	Total Expenditure per Intervention (Sum of Cost Categories) lation	B	c		D	
6 alid	Total Expenditure per Intervention (Sum of Cost Categories) lation 2. Intervention 3: Beneficiary is required	<u>.</u>		\$10,000 ×	D	0000 ×
26 /alid	Total Expenditure per Intervention (Sum of Cost Categories) lation 2. Intervention 3: Beneficiary is required	B	C Categorization		D	
26 /alid	Total Expenditure per Intervention (Sum of Cost Categories) Iation 2: Intervention 3: Beneficiary is required A	8 Program Management	C Categorization of Intervention 2		D Categorization of Intervention 3	
26 /alid Erro	Total Expenditure per Intervention (Sum of Cost Categories) Iation 2: Intervention 3: Beneficiary is required A	B Program Management Intervention name PM: IM Program	C Categorization of Intervention 2 Intervention name		D Categorization of Intervention 3	
26 /alid Error	Total Expenditure per Intervention (Sum of Cost Categories) ation 2. Intervention 3: Beneficiary is required A ntervention Name Program Area	B Program Management Intervention name PM: IM Program Management-NSD	C Categorization of Intervention name Program Area	×	D Categorization of Intervention a Intervention name C&T: HIV Drugs-NSD	
26 /alid Error	Total Expenditure per Intervention (Sum of Cost Categories) Iation 2: Intervention 3: Beneficiary is required A ntervention Name Program Area	B Program Management Intervention name PM: IM Program Management-NSD Non-Targeted Populations Program management	C Categorization of Intervention 2 Intervention name Program Area AGYW Expenditures against Intervention 2	×	D Categorization of Intervention 3 Intervention name C&T: HIV Drugs-NSD Targeted Beneficiary Expenditures against	×
26 Valid Errol	Total Expenditure per Intervention (Sum of Cost Categories) attion 2: Intervention 3: Beneficiary is required A res Program Area Fargeted Beneficiary Cost Category	B Program Management Intervention name PM: IM Program Management NSD Program Program management expenditures	C Categorization of Intervention 2 Intervention name Program Area AGYW Expenditures against Intervention 2	×	D Categorization of Intervention 3 Intervention name C&T: HIV Drugs-NSD Targeted Beneficiary Expenditures against Intervention 3	×
26 /alid Errol	Total Expenditure per Intervention (Sum of Cost Categories) ation 2: Intervention 3: Beneficiary is required A Intervention Name Program Area Fargeted Beneficiary Cost Category Subrecipient Total	B Program Management Intervention name PM: IM Program Management NSD Program Program management expenditures	C Categorization of Intervention 2 Intervention name Program Area AGYW Expenditures against Intervention 2	×	D Categorization of Intervention 3 Intervention name C&T: HIV Drugs-NSD Targeted Beneficiary Expenditures against Intervention 3	×



Duplicate Intervention

- The feedback indicates the intervention(s) where the intervention (Program Area and Targeted Beneficiary) is duplicated.
- Message (in Validation box): The intervention "[Program Area] / [Targeted Beneficiary]" is repeated [X] times and needs to be consolidated: Intervention [#] and Intervention [#].
- **Resolution**: Update the program area and/or targeted beneficiary for one of the duplicates and confirm all expenditures are correct.

	Intervention Name	Program Management		Categorization of Intervention 2	×	Categorization of Intervention 3	×
	Intervention Name	Intervention name					
3		intervention name		Intervention name		Intervention name	
	Program Area	PM: IM Program Management-NSD	÷	C&T: HIV Drugs-SD	÷	C&T: HIV Drugs-SD	Ť
4	Targeted Beneficiary	Non-Targeted Populations	÷	AGYW	•	AGYW	¥
5 (Cost Category	Program management expenditures		Expenditures against Intervention 2		Expenditures against Intervention 3	
6	Personnel: Salaries- Health Care Workers- Clinical	N	N/A	\$ 1	0,000	\$	6 10,0
7	Personnel: Salaries- Health Care Workers- Ancillary	N	N/A				
8	Personnel: Salaries- Other Staff	\$ 1,	,000				
9	Fringe Benefits						
10	Travel: International Travel						
11	Travel: Domestic Travel						
12	Equipment: Health Equipment						
13	Equipment: Non-Health Equipment						
14	Supplies: Pharmaceutical	N	N/A				
15	Supplies: Health- Non Pharmaceutical	N	N/A				
16	Supplies: Other Supplies						
17	Contractual: Contracted Health Care Workers- Clinical	N	N/A				
18	Contractual: Contracted Health Care Workers- Ancillary	N	N/A				
19	Contractual: Contracted Interventions	N	N/A				
20	Contractual: Other Contracts						
21	Construction						
22	Training						
23	Other: Financial Support for Beneficiaries						
24	Other: Other						
25	Indirect Charges						
	Total Expenditure per Intervention (Sum of Cost Categories)	\$1,0	00	\$10	,000	\$ [.]	10,00



Indirect Charges

- The feedback indicates the unlikely combination of Program Area and Cost Category.
 - PEPFAR requires all indirect charges, regardless of the activity/direct cost associated, to be reported in a Program Management intervention
- Message (in Validation box): Intervention [#]: Non Program Management interventions cannot have Indirect Charges
- **Resolution**: Reallocate Indirect Charges from Interventions where the Program Area is not Program Management to a Program Management intervention.
- Please review Appendix C for a full list of combinations
- <u>Please note:</u> This validation does not apply for Subrecipients whose expenditures are less than or equal to \$25,000

		Program Management		Categorization of Intervention 2	
2					
3	Program Area	PM: IM Program Management-NSD	*	C&T: HIV Drugs-SD	Ŧ
1	Targeted Beneficiary	Non-Targeted Populations	*	AGYW	Ŧ
5	Cost Category	Program management expenditures		Expenditures against Intervention 2	
6	Personnel: Salaries- Health Care Workers- Clinical		N/A	\$ 1.5	500,00
7	Personnel: Salaries- Health Care Workers- Ancillary		N/A	\$ 1.0	00,00
В	Personnel: Salaries- Other Staff				
9	Fringe Benefits				
10	Travel: International Travel				
11	Travel: Domestic Travel				
12	Equipment: Health Equipment				
13	Equipment: Non-Health Equipment				
14	Supplies: Pharmaceutical		N/A		
15	Supplies: Health- Non Pharmaceutical		N/A		
16	Supplies: Other Supplies				
17	Contractual: Contracted Health Care Workers- Clinical		N/A		
18	Contractual: Contracted Health Care Workers- Ancillary		N/A		
19	Contractual: Contracted Interventions		N/A		
20	Contractual: Other Contracts				
21	Construction				
22	Training				
23	Other: Financial Support for Beneficiaries				
24	Other: Other				
25	Indirect Charges	\$ 2,50	00,00	s	10,00
26	Total Expenditure per Intervention (Sum of Cost Categories)	s	0.00	\$2,510,0	00.00
/alic	lation				



Program Management: Healthcare Workers

- The feedback indicates the unlikely combination of Program Area and Cost Category.
 - Healthcare Worker costs (both Personnel and Contractual), cannot be allocated to Program Management program areas, as Healthcare Workers do not perform program management activities.
- Message (in Validation box): Intervention [#]: Program
 Management interventions cannot have healthcare worker costs
- **Resolution**: Reallocate Healthcare Worker costs from Program Management Interventions to a Non Program Management intervention.
- Please review Appendix C for a full list of combinations
- <u>Please note</u>: This validation does not apply for Subrecipients whose expenditures are less than or equal to \$25,000

	A	В	_	C	
		Program Management		Categorization of Intervention 2	×
2	Intervention Name	Intervention name		Intervention name	
3	Program Area	PM: IM Program Management-NSD	Ŧ	PM: IM Closeout costs-NSD	Ŧ
L	Targeted Beneficiary	Non-Targeted Populations	•	AGYW	*
5	Cost Category	Program management expenditures		Expenditures agains Intervention 2	t
ō	Personnel: Salaries- Health Care Workers- Clinical		N/A		\$ 10,00
7	Personnel: Salaries- Health Care Workers- Ancillary		N/A		\$ 10,00
8	Personnel: Salaries- Other Staff	S	1,000		
)	Fringe Benefits				
0	Travel: International Travel				
1	Travel: Domestic Travel				
2	Equipment: Health Equipment				
3	Equipment: Non-Health Equipment				
4	Supplies: Pharmaceutical		N/A		
5	Supplies: Health- Non Pharmaceutical		N/A		
6	Supplies: Other Supplies				
7	Contractual: Contracted Health Care Workers- Clinical		N/A		\$ 10,00
8	Contractual: Contracted Health Care Workers- Ancillary		N/A		\$ 10,00
9	Contractual: Contracted Interventions		N/A		\$ 10,00
20	Contractual: Other Contracts				
21	Construction				
22	Training				
23	Other: Financial Support for Beneficiaries				
24	Other: Other				
5	Indirect Charges				
26	Total Expenditure per Intervention (Sum of Cost Categories)	\$1	,000		\$50,000
alir	lation				
irre	r 1: Intervention 2: Program Management interventions can	not have healthcare wor	ker co	sts	
	r 2: Intervention 2: Program Management interventions can				
	r 3: Intervention 2: Program Management interventions can				
rro	r 4: Intervention 2: Program Management interventions can r 5: Intervention 2: Program Management interventions can		ker co	sts	



Program Management: Health Supplies

- The feedback indicates the unlikely combination of Program Area and Cost Category.
 - Supplies (Pharmaceutical and Health: Non-Pharmaceutical) costs cannot be allocated to Program Management program areas, as Supplies costs are allocated to the intervention for which they were procured, including administrative costs for procurement.
- Message (in Validation box): Program Management interventions cannot have supplies-pharmaceutical or supplies-health non pharmaceutical costs.
- **Resolution**: Reallocate Health Supplies costs from Program Management Interventions to the intervention for which the supplies are procured.
- Please review Appendix C for a full list of combinations
- <u>Please note:</u> This validation does not apply for Subrecipients whose expenditures are less than or equal to \$25,000

1					-
		Program Management		Categorization of Intervention 2	×
2 1	ntervention Name	Intervention name		Intervention name	
3 F	Program Area	PM: IM Program Management-NSD	Ŧ	PM: IM Closeout costs-NSD	Ŧ
4	Targeted Beneficiary	Non-Targeted Populations	Ŧ	AGYW	¥
5 0	Cost Category	Program management expenditures		Expenditures against Intervention 2	
6	Personnel: Salaries- Health Care Workers- Clinical		N/A		
7	Personnel: Salaries- Health Care Workers- Ancillary		N/A		
8	Personnel: Salaries- Other Staff	S	1,000		
9	Fringe Benefits				
10	Travel: International Travel				
11	Travel: Domestic Travel				
12	Equipment: Health Equipment				
13	Equipment: Non-Health Equipment				
14	Supplies: Pharmaceutical		N/A	\$ 1	0,00
15	Supplies: Health- Non Pharmaceutical		N/A	\$ 1	0,00
16	Supplies: Other Supplies				
17	Contractual: Contracted Health Care Workers- Clinical		N/A		
18	Contractual: Contracted Health Care Workers- Ancillary		N/A		
19	Contractual: Contracted Interventions		N/A		
20	Contractual: Other Contracts				
21	Construction				
22	Training				
23	Other: Financial Support for Beneficiaries				
24	Other: Other				
25	Indirect Charges				
	Total Expenditure per Intervention (Sum of Cost Categories)	\$1	,000,	\$20,	,000
Valid	ation				



Above Site Program: Healthcare Workers

- The feedback indicates the unlikely combination of Program Area and Cost Category.
 - Healthcare Worker costs (both Personnel and Contractual), cannot be allocated to Above Site Program areas, as Healthcare Workers do not perform above site program activities.
- Message (in Validation box): By definition, a salaried or contracted clinical or ancillary healthcare worker can only work at the site level. Please ensure that all salaried and contracted clinical and ancillary healthcare worker expenditures are entered in site level interventions.
- **Resolution**: Reallocate Healthcare Worker costs from Above Site Program Interventions to a Non Above Site Program intervention.
- Please review Appendix C for a full list of combinations

	A	В	с
1		Program Management	Categorization of Intervention 2
2	Intervention Name	Intervention name	Intervention name
3	Program Area	PM: IM Program Management-NSD 👻	ASP: Human resources _ for health-NSD
4	Targeted Beneficiary	Non-Targeted Populations	AGYW 🚽
5	Cost Category	Program management expenditures	Expenditures against Intervention 2
6	Personnel: Salaries- Health Care Workers- Clinical	N/A	\$ 10,000
7	Personnel: Salaries- Health Care Workers- Ancillary	N/A	\$ 10,000
8	Personnel: Salaries- Other Staff	\$ 1,00	0
9	Fringe Benefits		
10	Travel: International Travel		
11	Travel: Domestic Travel		
12	Equipment: Health Equipment		
13	Equipment: Non-Health Equipment		
14	Supplies: Pharmaceutical	N/A	
15	Supplies: Health- Non Pharmaceutical	N/A	
16	Supplies: Other Supplies		
17	Contractual: Contracted Health Care Workers- Clinical	N/A	\$ 10,000
18	Contractual: Contracted Health Care Workers- Ancillary	N/A	\$ 10,000
19	Contractual: Contracted Interventions	N/A	
20	Contractual: Other Contracts		
21	Construction		
22	Training		
23	Other: Financial Support for Beneficiaries		
24	Other: Other		
25	Indirect Charges		
26	Total Expenditure per Intervention (Sum of Cost Categories)	\$1,000	\$40,000
Valid	ation		
level	1: Intervention 2: By definition, a salaried or contracted cli Please ensure that all salaried and contracted clinical and interventions.		
	2: Intervention 2: By definition, a salaried or contracted cli		
	. Please ensure that all salaried and contracted clinical and interventions.	d ancillary healthcare worker (expenditures are entered in site
	 3: Interventions. 3: Intervention 2: By definition, a salaried or contracted cli 	nical or ancillary healthcare w	orker can only work at the site
	Please ensure that all salaried and contracted clinical and		
	interventions.		
	4: Intervention 2: By definition, a salaried or contracted cli		
	. Please ensure that all salaried and contracted clinical and interventions.	ancillary healthcare worker (expenditures are entered in site
evel	interrentiono.		



ERB Processor App: Reviews

- Below is a list of the possible validation Reviews you can receive in the ERB Processor App with page numbers to navigate to the page with further explanation:
- Reviews are for entries that should be reviewed to confirm they are allocated corrected, but may still be reported as long as an explanation is provided

Validation Message	Page #s
Unlikely Targeted Beneficiary	27
Other: Other	28
Non-Service Delivery / Other: Financial Support for Beneficiaries	29
Service Delivery / Construction	30
Service Delivery / Training	31
Service Delivery / Travel: International Travel	32
Above Site Program / Health Supplies	33
HIV Testing Services / Pharmaceutical Supplies	34
Empty Intervention	35



Unlikely Targeted Beneficiary

- The feedback indicates the unlikely combination of Program Area and Targeted Beneficiary.
 - The full list of unlikely combinations is available in Appendix A of this document
 - These combinations are unlikely since the program activities are aimed towards a specific beneficiary, so they should be allocated to those beneficiaries.
- Message (in Validation box): This Program Area is unlikely to support the Beneficiary selected. Please review before submission.
- **Resolution**: Review the targeted beneficiary selected to confirm if it is correct. If it is, please provide a justification in the narrative box under the expenditure entries.
- Please review Appendix A for a full list of unlikely combinations

	A	В	С
1		Program Management	Categorization of Intervention 2
2	Intervention Name	Intervention name	Intervention name
3	Program Area	PM: IM Program Management-NSD 👻	PREV: VMMC-SD 🚽
4	Targeted Beneficiary	Non-Targeted Populations	AGYW 🖕
5	Cost Category	Program management expenditures	Expenditures against Intervention 2
6	Personnel: Salaries- Health Care Workers- Clinical	N/A	\$ 10,00
7	Personnel: Salaries- Health Care Workers- Ancillary	N/A	\$ 10,00
8	Personnel: Salaries- Other Staff	\$ 1,000	
9	Fringe Benefits		
10	Travel: International Travel		
11	Travel: Domestic Travel		
12	Equipment: Health Equipment		
13	Equipment: Non-Health Equipment		
14	Supplies: Pharmaceutical	N/A	
15	Supplies: Health- Non Pharmaceutical	N/A	
16	Supplies: Other Supplies		
17	Contractual: Contracted Health Care Workers- Clinical	N/A	\$ 10,00
18	Contractual: Contracted Health Care Workers- Ancillary	N/A	\$ 10,00
19	Contractual: Contracted Interventions	N/A	
20	Contractual: Other Contracts		
21	Construction		
22	Training		
23	Other: Financial Support for Beneficiaries		
24	Other: Other		
25	Indirect Charges		
26	Total Expenditure per Intervention (Sum of Cost Categories)	\$1,000	\$40,000
		0	
Valio	lation		
	ning 1: Intervention 2: Yes, very unlikely combinations have		



Other: Other

- The feedback indicates the unlikely combination of Program Area and Cost Category.
 - Other: Other costs require a narrative to explain what costs are included in this entry.
- **Message (in Validation box)**: Intervention [#]: Please use the narrative box to explain your Other: Other expenses.
- **Resolution**: Review the Other: Other expenditures entered to confirm if it is correct. If it is, please provide a justification in the narrative box under the expenditure entries.
- Please review Appendix B for a full list of unlikely combinations

Record Program 4 Target 5 Cost C 6 Pers 7 Pers 9 Frini 10 Trav 11 Trav 12 Equit 13 Equit 14 Supp 15 Supp 16 Supp 17 Conn 18 Conn 19 Conn 20 Conn	Intion Name Im Area Im		of Interv Interv C&T: I AGYW Expen	porization 2 > ervention 2 > HIV Drugs-SD • holitures against errition 2
Record Program 4 Target 5 Cost C 6 Pers 7 Pers 8 Pers 9 Frini 10 Trav 11 Trav 12 Equit 13 Equit 14 Supp 15 Supp 16 Supp 17 Conn 18 Conn 19 Conn 20 Conn	m Area ed Beneficiary ategory connel: Salaries- Health Care Workers- Clinical connel: Salaries- Health Care Workers- Ancillary connel: Salaries- Other Staff ge Benefits el: International Travel el: Domestic Travel el: Domestic Travel pipment: Health Equipment prent: Non-Health Equipment	PM: IM Program Management-NSD Non-Targeted Populations Program management expenditures	C&T: I AGYW Expen Interv	HIV Drugs-SD 🖕 V 🗣
4 Target 5 Cost C 6 Pers 7 Pers 8 Pers 9 Frin 10 Trav 11 Trav 12 Equit 13 Equit 14 Supp 15 Sup 16 Sup 17 Con 18 Con 19 Con 20 Com	ed Beneficiary ategory connel: Salaries- Health Care Workers- Clinical connel: Salaries- Health Care Workers- Ancillary connel: Salaries- Other Staff ge Benefits el: International Travel el: Domestic Travel el: Domestic Travel pment: Health Equipment pment: Non-Health Equipment	Management-NSD Non-Targeted Populations Program management expenditures	AGYW Expen Interv	V nditures against
Inspect cost C 6 Pers 8 9 10 Trav 11 Trav 12 Equit 13 Equit 14 Supp 15 Supp 16 Sup 17 Com 18 Com 19 20	ategory connel: Salaries- Health Care Workers- Clinical connel: Salaries- Health Care Workers- Ancillary connel: Salaries- Other Staff ge Benefits el: International Travel el: Domestic Travel el: Domestic Travel pment: Health Equipment pment: Non-Health Equipment	Populations Program management expenditures	Expen Interv	nditures against
6 Pers 7 Pers 8 Pers 9 Frin 10 Trav 11 Trav 12 Equi 13 Equi 14 Sup 15 Sup 16 Sup 17 Con 18 Con 19 Con 20 Con	ionnel: Salaries- Health Care Workers- Clinical ionnel: Salaries- Health Care Workers- Ancillary ionnel: Salaries- Other Staff ge Benefits el: International Travel el: Dornestic Travel ipment: Health Equipment ipment: Non-Health Equipment	expenditures	N/A	nditures against rention 2
7 Pers 8 Pers 9 Frin 10 Trav 11 Trav 12 Equi 13 Equi 14 Sup 15 Sup 16 Sup 17 Con 18 Con 19 Con 20 Con	ionnel: Salaries- Health Care Workers- Ancillary ionnel: Salaries- Other Staff ge Benefits el: International Travel el: Domestic Travel ipment: Health Equipment ipment: Non-Health Equipment			
No. No. 8 Pers 9 Frin 10 Trav 11 Trav 12 Equil 13 Equil 14 Sup 15 Sup 16 Sup 17 Con 18 Con 19 Con 20 Con	onnel: Salaries- Other Staff ge Benefits el: International Travel el: Domestic Travel ipment: Health Equipment ipment: Non-Health Equipment	,	N/A	
9 Frin 10 Trav 11 Trav 12 Equi 13 Equi 14 Supi 15 Supi 16 Supi 17 Com 18 Com 19 Com 20 Com	ge Benefits el: International Travel el: Domestic Travel ipment: Health Equipment ipment: Non-Health Equipment			
10 Trav 11 Trav 12 Equi 13 Equi 14 Supp 15 Supp 16 Supp 17 Con 18 Con 19 Con 20 Con	el: International Travel el: Domestic Travel joment: Health Equipment joment: Non-Health Equipment			
Initial Trav 11 Trav 12 Equi 13 Equi 14 Sup 15 Sup 16 Sup 17 Con 18 Con 19 Con 20 Con	el: Domestic Travel joment: Health Equipment joment: Non-Health Equipment			
12 Equi 12 Equi 13 Equi 14 Sup 15 Sup 16 Sup 17 Con 18 Con 20 Con	ipment: Health Equipment ipment: Non-Health Equipment			
13 Equi 13 Equi 14 Supp 15 Supp 16 Supp 17 Cont 18 Cont 19 Cont 20 Cont	ipment: Non-Health Equipment			
14 Sup 15 Sup 16 Sup 17 Con 18 Con 19 Con 20 Con				
It Supplement 15 Supplement 16 Supplement 17 Conn 18 Conn 19 Conn 20 Conn	plies: Pharmaceutical			
16 Sup 17 Con 18 Con 19 Con 20 Con		1	N/A	
17 Com 18 Com 19 Com 20 Com	plies: Health- Non Pharmaceutical	1	N/A	
18 Com 19 Com 20 Com	plies: Other Supplies			
19 Com 20 Com	tractual: Contracted Health Care Workers- Clinical	1	N/A	S
20 Con	tractual: Contracted Health Care Workers- Ancillary	1	N/A	\$ 1,000,00
	tractual: Contracted Interventions	1	N/A	
	tractual: Other Contracts			
21 Con	struction			
22 Trai	ning			
23 Othe	er: Financial Support for Beneficiaries			
24 Othe	er: Other			\$ 20,00
25 Indir	rect Charges	\$ 2,500	,000	
26 Total Categ	Expenditure per Intervention (Sum of Cost ories)	\$0.	.00	\$1,020,000.00
Validation		-		



Non-Service Delivery / Other: Financial Support for Beneficiaries

- The feedback indicates the unlikely combination of Program Area and Cost Category.
 - Non-Service Delivery programs should not engage directly with beneficiaries, thus financial support should be allocated to service delivery.
- Message (in Validation box): Intervention [#]: It is unlikely for a non-service delivery intervention to have Other: Financial Support for Beneficiaries expenditures. Please review before submission.
- **Resolution**: Review the Other: Financial Support for Beneficiaries expenditure to confirm it is correct. If it is, please provide a justification in the narrative box under the expenditure entries.
- Please review Appendix B for a full list of unlikely combinations

		Program Management	Categorization >
2	Intervention Name	Intervention name	Intervention name
3	Program Area	PM: IM Program Management-NSD 👻	C&T: HIV Drugs-NSD 👻
ı	Targeted Beneficiary	Non-Targeted Populations	AGYW
i	Cost Category	Program management expenditures	Expenditures against Intervention 2
5	Personnel: Salaries- Health Care Workers- Clinical	N/A	
7	Personnel: Salaries- Health Care Workers- Ancillary	N/A	
8	Personnel: Salaries- Other Staff		
9	Fringe Benefits		
10	Travel: International Travel		
11	Travel: Domestic Travel		
12	Equipment: Health Equipment		
13	Equipment: Non-Health Equipment		
14	Supplies: Pharmaceutical	N/A	
15	Supplies: Health- Non Pharmaceutical	N/A	
16	Supplies: Other Supplies		
17	Contractual: Contracted Health Care Workers- Clinical	N/A	
18	Contractual: Contracted Health Care Workers- Ancillary	N/A	
19	Contractual: Contracted Interventions	N/A	
20	Contractual: Other Contracts		
21	Construction		
22	Training		
23	Other: Financial Support for Beneficiaries		\$ 100,00
24	Other: Other		
25	Indirect Charges	\$ 2,500,000	0
26	Total Expenditure per Intervention (Sum of Cost Categories)	\$0.00	\$100,000.00
		0	
/ali	dation		
Vari	ning 1: Intervention 2: It is unlikely for a non-service delivery	vintervention to have Other: F	inancial Support for



Service Delivery / Construction

- The feedback indicates the unlikely combination of Program Area and Cost Category.
 - Service Delivery programs do not support administrative costs, to include Construction, even if the construction is for service delivery purposes (i.e., a clinic).
- Message (in Validation box): Intervention [#]: It is unlikely for a service delivery intervention to have Construction expenditures. Please review before submission.
- **Resolution**: Review the Construction expenditure to confirm it is correct. If it is, please provide a justification in the narrative box under the expenditure entries.
- Please review Appendix B for a full list of unlikely combinations

	A	В	C
		Program Management	Categorization X of Intervention 2
2	Intervention Name	Intervention name	Intervention name
3	Program Area	PM: IM Program Management-NSD 🛛 👻	C&T: HIV Drugs-SD 🚽
ı	Targeted Beneficiary	Non-Targeted Populations	AGYW -
5	Cost Category	Program management expenditures	Expenditures against Intervention 2
6	Personnel: Salaries- Health Care Workers- Clinical	N/A	
7	Personnel: Salaries- Health Care Workers- Ancillary	N/A	
8	Personnel: Salaries- Other Staff		
9	Fringe Benefits		
10	Travel: International Travel		
11	Travel: Domestic Travel		
12	Equipment: Health Equipment		
13	Equipment: Non-Health Equipment		
14	Supplies: Pharmaceutical	N/A	
15	Supplies: Health- Non Pharmaceutical	N/A	
16	Supplies: Other Supplies		
17	Contractual: Contracted Health Care Workers- Clinical	N/A	
18	Contractual: Contracted Health Care Workers- Ancillary	N/A	
19	Contractual: Contracted Interventions	N/A	
20	Contractual: Other Contracts		
21	Construction		\$ 160,00
22	Training		
23	Other: Financial Support for Beneficiaries		
24	Other: Other		
25	Indirect Charges	\$ 2,500,000	
26	Total Expenditure per Intervention (Sum of Cost Categories)	\$0.00	\$160,000.00
		•	
Vali	dation		
War	ning 1: Intervention 2: It is unlikely for a service delivery inte	ervention to have Construction	expenditures. Please review



Service Delivery / Training

- The feedback indicates the unlikely combination of Program Area and Cost Category.
 - Service Delivery programs do not support administrative costs, to include Training, even if the Training is for service delivery activities.
- Message (in Validation box): Intervention [#]: It is unlikely for a service delivery intervention to have Training expenditures. Please review before submission.
- Resolution: Review the Training expenditure to confirm it is correct. If it is, please provide a justification in the narrative box under the expenditure entries.
- Please review Appendix B for a full list of unlikely combinations

	A		C C
1		Program Management	Categorization of Intervention 2
2	Intervention Name	Intervention name	Intervention name
1	Program Area	PM: IM Program Management-NSD 👻	C&T: HIV Drugs-SD 🦏
ı	Targeted Beneficiary	Non-Targeted Populations	AGYW
i	Cost Category	Program management expenditures	Expenditures against Intervention 2
5	Personnel: Salaries- Health Care Workers- Clinical	N/A	
7	Personnel: Salaries- Health Care Workers- Ancillary	N/A	
8	Personnel: Salaries- Other Staff		
9	Fringe Benefits		
0	Travel: International Travel		
1	Travel: Domestic Travel		
12	Equipment: Health Equipment		
13	Equipment: Non-Health Equipment		
4	Supplies: Pharmaceutical	N/A	
15	Supplies: Health- Non Pharmaceutical	N/A	
16	Supplies: Other Supplies		
17	Contractual: Contracted Health Care Workers- Clinical	N/A	
8	Contractual: Contracted Health Care Workers- Ancillary	N/A	
9	Contractual: Contracted Interventions	N/A	
20	Contractual: Other Contracts		
21	Construction		
22	Training		\$ 150,00
23	Other: Financial Support for Beneficiaries		
24	Other: Other		
25	Indirect Charges	\$ 2,500,000	
26	Total Expenditure per Intervention (Sum of Cost Categories)	\$0.00	\$150,000.00
		0	
ali	dation		

before submission



Service Delivery / Travel: International Travel

- The feedback indicates the unlikely combination of Program Area and Cost Category.
 - Service Delivery programs should not allocate to International Travel given this travel is not usually conducted by Service Delivery personnel.
- Message (in Validation box): Intervention [#]: It is unlikely for a service delivery intervention to have Travel: International Travel expenditures. Please review before submission.
- **Resolution**: Review the Travel: International Travel expenditure to confirm it is correct. If it is, please provide a justification in the narrative box under the expenditure entries.
- Please review Appendix B for a full list of unlikely combinations

1		Program Management		Categorization of Intervention 2	×
2	Intervention Name	Intervention name		Intervention name	
3	Program Area	PM: IM Program Management-NSD	÷	C&T: HIV Drugs-SD	Ŧ
ı	Targeted Beneficiary	Non-Targeted Populations	•	AGYW	Ŧ
5	Cost Category	Program management expenditures		Expenditures agains Intervention 2	t
6	Personnel: Salaries- Health Care Workers- Clinical		N/A		
7	Personnel: Salaries- Health Care Workers- Ancillary		N/A		
3	Personnel: Salaries- Other Staff				
)	Fringe Benefits				
0	Travel: International Travel			5	5 150,00
1	Travel: Domestic Travel				
2	Equipment: Health Equipment				
3	Equipment: Non-Health Equipment				
4	Supplies: Pharmaceutical		N/A		
5	Supplies: Health- Non Pharmaceutical		N/A		
6	Supplies: Other Supplies				
7	Contractual: Contracted Health Care Workers- Clinical		N/A		
8	Contractual: Contracted Health Care Workers- Ancillary		N/A		
9	Contractual: Contracted Interventions		N/A		
20	Contractual: Other Contracts				
21	Construction				
22	Training				s
23	Other: Financial Support for Beneficiaries				
24	Other: Other				
25	Indirect Charges	\$ 2,50	0,000		
26	Total Expenditure per Intervention (Sum of Cost Categories)	\$	0.00	\$150	,000.00
/alii	dation	•			
alli					



Above Site Program / Health Supplies

- The feedback indicates the unlikely combination of Program Area and Cost Category.
 - Above site programs should not allocate to Health Supplies since these expenditures are allocated under the service delivery programs the supplies are used for, rather than procurement management needed for the supplies.
- Message (in Validation box): Intervention [#]: It is unlikely for Above Site Programs (ASP) to have Supplies: Pharmaceutical expenditures. Please review before submission.
- **Resolution**: Review the Supplies expenditure to confirm it is correct. If it is, please provide a justification in the narrative box under the expenditure entries.
- Please review Appendix B for a full list of unlikely combinations

		Program Management	Categorization of Intervention 2
1	Intervention Name	Intervention name	Intervention name
2			
3	Program Area	PM: IM Program Management-NSD	ASP: Human resources for health-NSD
4	Targeted Beneficiary	Non-Targeted Populations	AGYW 👻
5	Cost Category	Program management expenditures	Expenditures against Intervention 2
6	Personnel: Salaries- Health Care Workers- Clinical	N/	A
7	Personnel: Salaries- Health Care Workers- Ancillary	N/	A
8	Personnel: Salaries- Other Staff		
9	Fringe Benefits		
10	Travel: International Travel		
11	Travel: Domestic Travel		
12	Equipment: Health Equipment		
13	Equipment: Non-Health Equipment		
14	Supplies: Pharmaceutical	N/	A \$ 15,000
15	Supplies: Health- Non Pharmaceutical	N/	A \$ 16,000
16	Supplies: Other Supplies		
17	Contractual: Contracted Health Care Workers- Clinical	N/	A
18	Contractual: Contracted Health Care Workers- Ancillary	N/	A
19	Contractual: Contracted Interventions	N/	A
20	Contractual: Other Contracts		
21	Construction		
22	Training		
23	Other: Financial Support for Beneficiaries		
24	Other: Other		
25	Indirect Charges	\$ 2,500,0	00
26	Total Expenditure per Intervention (Sum of Cost Categories)	\$0.0	0 \$31,000.00
Vali	dation		
Plea Wari	ning 1: Intervention 2: It is unlikely for Above Site Programs se review before submission. ning 2: Intervention 2: It is unlikely for Above Site Programs nditures. Please review before submission.		



HIV Testing Services / Pharmaceutical Supplies

- The feedback indicates the unlikely combination of Program Area and Cost Category.
 - HIV Testing Services do not require Health: Non-Pharmaceutical supplies, and thus should not be used to procure these supplies.
- Message (in Validation box): Intervention [#]: It is unlikely for HIV Testing Services (HTS) to have Supplies: Pharmaceutical expenditures. Please review before submission.
- **Resolution**: Review the Supplies: Pharmaceutical expenditure to confirm it is correct. If it is, please provide a justification in the narrative box under the expenditure entries.
- Please review Appendix B for a full list of unlikely combinations

2	ntervention Name		
	ntervention Name	Intervention name	Intervention name
F	Program Area	PM: IM Program Management-NSD 👻	HTS: Community- based testing-SD
т	Targeted Beneficiary	Non-Targeted Populations	AGYW 👻
c	Cost Category	Program management expenditures	Expenditures against Intervention 2
	Personnel: Salaries- Health Care Workers- Clinical	N//	A
	Personnel: Salaries- Health Care Workers- Ancillary	N//	A
	Personnel: Salaries- Other Staff		
	Fringe Benefits		
0	Travel: International Travel		
1	Travel: Domestic Travel		
2	Equipment: Health Equipment		
3	Equipment: Non-Health Equipment		
4	Supplies: Pharmaceutical	N//	A \$ 15,00
5	Supplies: Health- Non Pharmaceutical	N//	A
6	Supplies: Other Supplies		
7	Contractual: Contracted Health Care Workers- Clinical	N//	A
8	Contractual: Contracted Health Care Workers- Ancillary	N//	A
9	Contractual: Contracted Interventions	N//	A
20	Contractual: Other Contracts		
1	Construction		
2	Training		
3	Other: Financial Support for Beneficiaries		
4	Other: Other		
.5	Indirect Charges	\$ 2,500,00	00
	Total Expenditure per Intervention (Sum of Cost Categories)	\$0.00	\$15,000.00
'alida	ation		



Subrecipient Partner Expenditures



Entering Expenditures Subrecipient Partners



Complete Subrecipient Expenditures

- Once you have accessed the ERB Processor App page for your mechanism, and entered Prime expenditures, you can enter Subrecipients
- For each Subrecipient, you will need to click "Add Subrecipient" and if reporting directly into the app (i.e., without importing a template), enter the Subrecipients' Name and UEI, and indicate if their expenditures are less than or greater than \$25,000
- Color-coded error and review validations are available for unlikely combinations of Program Area and Beneficiary, as well as Program Area and Cost Category in the errant cell that needs to be reviewed/corrected
 - If you require clarification for why the validation is necessary, an explanation for each validation is available under the reporting table
- To review the full list of unlikely combinations, please see Appendix A, B, and C of this document, as well as the Error Checks section for Subrecipients

Subrecipient over \$25,000 Entry User Interface

Na	me		
UEI	999999999999 🖍 CHANGE UEI 🖍 RENAME		
	A	В	C
1		Program Management	Categorization of Intervention 2
2	Intervention Name	Intervention name	Intervention name
3	Program Area	PM: IM Program Management-NSD 👻	Program Area
4	Targeted Beneficiary	Non-Targeted Populations	Targeted Beneficiary 🖕
5	Cost Category	Program management expenditures	Expenditures against Intervention 2
6	Personnel: Salaries- Health Care Workers- Clinical	N/A	
7	Personnel: Salaries- Health Care Workers- Ancillary	N/A	
8	Personnel: Salaries- Other Staff		
9	Fringe Benefits		
10	Travel: International Travel		
11	Travel: Domestic Travel		
12	Equipment: Health Equipment		
13	Equipment: Non-Health Equipment		
14	Supplies: Pharmaceutical	N/A	
15	Supplies: Health- Non Pharmaceutical	N/A	
16	Supplies: Other Supplies		
17	Contractual: Contracted Health Care Workers- Clinical	N/A	
18	Contractual: Contracted Health Care Workers- Ancillary	N/A	
19	Contractual: Contracted Interventions	N/A	
20	Contractual: Other Contracts		
21	Construction		
22	Training		
23	Other: Financial Support for Beneficiaries		
24	Other: Other		
25	Indirect Charges		

Subrecipient below \$25,000 Entry User Interface

N	ame 2		
UB	E: 11111111111 / CHANGE UEI / RENAME		
	A	В	C
		Program Management	Categorization of Intervention 2
2	Intervention Name	Intervention name	Intervention name
	Program Area	PM: IM Program Management-NSD	Program Area
	Targeted Beneficiary	Non-Targeted Populations	Targeted Beneficiary
	Cost Category	Program management expenditures	Expenditures against



Step 1a: Select Program Area

PEPFAR

- Select the Program: Subprogram-Service Delivery (or non) combination from the drop down list.
- **Do not paste** values into these cells; use the targeted program area drop down list. If a chosen value in this cell does not exactly match one of the options on the drop down list, this error will not constitute a valid submission in DATIM, **i.e.**, validation will fail.

N	ame 2		
U	EI: 11111111111 / CHANGE UEI / RENAM	IE	
	A	В	C
1		Program Management	Categorization of Intervention 2
2	Intervention Name	Intervention name	Intervention name
3	Program Area	PM: IM Program Management-NSD	Program Area 🗸 👻
4	Targeted Beneficiary	Non-Targeted Populations	Targeted Beneficiary 🔍
5	Cost Category	Program management expenditures	Expenditures against Intervention 2
6	Subrecipient Total		

Subrecipient below \$25,000 Entry User Interface

Subrecipients above \$25,000 Name UEI: 99999999999 / CHANGE UEI / RENAME Intervention Name Intervention name Program Area n-Targeter **Fargeted Beneficiar** Targeted Benefici Cost Category Personnel: Salaries, Health Care Workers, Clinical N/A Personnel: Salaries- Health Care Workers- Ancillary N/A Personnel: Salaries- Other Staff Fringe Benefits 10 Travel: International Travel Travel: Domestic Travel 12 Equipment: Health Equipment Equipment: Non-Health Equipment N/A Supplies: Pharmaceutical Supplies: Health- Non Pharmaceutical N/A Supplies: Other Supplies Contractual: Contracted Health Care Workers- Clinical N/A N/A Contractual: Contracted Health Care Workers- Ancillary N/A Contractual: Contracted Interventions 20 Contractual: Other Contracts 21 Construction 22 Training 23 Other: Financial Support for Beneficiaries 24 Other: Other 25 Indirect Charges tal Expenditure per Intervention (Sum of Cos \$0

Subrecipient over \$25,000 Entry User Interface



Step 1b: Select Program Area

- The complete list of the unique combination options on the program drop down list is shown here
- These reflect the new program areas introduced in COP23, available in the <u>Financial Classifications Reference Guide</u>
- Please note the following abbreviations that are used on this list:
 - C&T= Care and Treatment
 - HTS= Testing
 - PREV= Prevention
 - SE= Socioeconomic
 - ASP= Above Site Programs
 - SD= service delivery
 - NSD= non-service delivery

•C&T: HIV Clinical Services-SD •C&T: HIV Clinical Services-NSD •C&T: HIV Laboratory Services-SD C&T: HIV Laboratory Services-NSD •C&T: HIV Drugs-SD •C&T: HIV Drugs-NSD •C&T: HIV/TB-SD •C&T: HIV/TB-NSD •HTS: Facility-based testing-SD •HTS: Facility-based testing-NSD •HTS: Community-based testing-SD •HTS: Community-based testing-NSD •PREV: Non-Biomedical HIV Prevention-SD •PREV: Non-Biomedical HIV Prevention-NSD •PREV: VMMC-SD •PREV: VMMC-NSD •PREV: PrEP-SD •PREV: PrEP-NSD PREV: Medication assisted treatment-SD PREV: Medication assisted treatment-NSD •PREV: Condom & Lubricant Programming-SD •PREV: Condom & Lubricant Programming-NSD PREV: Not Disaggregated-SD •PREV: Not Disaggregated-NSD •PREV: Violence Prevention and Response-SD •PREV: Violence Prevention and Response-NSD •SE: Case Management-SD •SE: Case Management-NSD •SE: Economic strengthening-SD •SE: Economic strengthening-NSD

•SE: Education assistance-SD SE: Education assistance-NSD •SE: Psychosocial support-SD •SE: Psychosocial support-NSD •SE: Food and nutrition-SD •SE: Food and nutrition-NSD •ASP: Procurement & supply chain management-NSD ASP: Human resources for health-NSD ASP: Laboratory systems strengthening-NSD •ASP: Public financial management strengthening-NSD •ASP: Management of Disease Control Programs-NSD •ASP: Laws, regulations & policy environment-NSD •ASP: Surveys, Surveillance, Research, & **Evaluation (SRE)-NSD** •ASP: Health Management Information Systems (HMIS)-NSD •PM: IM Program Management-NSD •PM: IM Closeout costs-NSD PM: USG Program Management-NSD



Step 2a: Select Targeted Beneficiary

- Select the Targeted Beneficiary from the drop down list.
- <u>Do not paste</u> values into these cells; use the targeted beneficiary drop down list. If a chosen value in this cell does not exactly match one of the options on the drop down list, this error will not constitute a valid submission in DATIM, **i.e.**, validation will fail.

N	ame 2		
u	EI: 11111111111 / CHANGE UEI / RENAME		
	A	В	C
		Program Management	Categorization of Intervention 2
2	Intervention Name	Intervention name	Intervention name
8	Program Area	PM: IM Program Management-NSD 👻	Program Area 🗸 🗸
	Targeted Beneficiary	Non-Targeted Populations	Targeted Beneficiary 🔍
5	Cost Category	Program management expenditures	Expenditures against Intervention 2
5	Subrecipient Total		

Subrecipient below \$25,000 Entry User Interface

Subrecipients above \$25,000 Name UEI: 99999999999 / CHANGE UEI / RENAME Intervention Name Intervention name PM: IM Program Program Area Program Area **Fargeted Beneficia** Cost Category Personnel: Salaries, Health Care Workers, Clinical Personnel: Salaries- Health Care Workers- Ancillar Personnel: Salaries- Other Staff Fringe Benefits 10 Travel: International Travel 11 Travel: Domestic Travel 12 Equipment: Health Equipment Equipment: Non-Health Equipment Supplies: Pharmaceutical N/A Supplies: Health- Non Pharmaceutical N/A Supplies: Other Supplies Contractual: Contracted Health Care Workers- Clinical N/A N/A Contractual: Contracted Health Care Workers- Ancillary N/A 19 Contractual: Contracted Interventions 20 Contractual: Other Contracts 21 Construction 22 Training 23 Other: Financial Support for Beneficiaries 24 Other: Other 25 Indirect Charges otal Expenditure per Intervention (Sum of Cos \$0

Subrecipient over \$25,000 Entry User Interface



Step 2b: Select Targeted Beneficiary

- The complete list of the targeted beneficiary drop down list is shown here
- These reflect the new Targeted Beneficiary/Allocated Beneficiary structure introduced in COP23, available in the <u>Financial</u> <u>Classifications Reference Guide</u>
- Please note the following abbreviations that are used on this list:
 - AGYW: Adolescent Girls and Young Women
 - $\circ~$ OVC: Orphans and Vulnerable Children

- •AGYW
- •Key Populations
- •Pregnant and Breastfeeding Women
- •OVC
- •Children
- •Military
- •Non-Targeted Populations



Step 2c: Program Management always Intervention 1

- The first intervention Program Area drop down now only includes the relevant Program Management (PM) Program Areas for your mechanism (i.e., Peace Corps mechanisms will see "PM:USG Program Management-NSD" in their drop down).
- If your mechanism does not have a PM Budget, please leave this intervention empty.

N	ame 2		
U	EI: 11111111111 / CHANGE UEI / RENAM	IE	
	A	В	С
ı.		Program Management	Categorization of Intervention 2
2	Intervention Name	Intervention name	Intervention name
3	Program Area	PM: IM Program Management-NSD 🛛 👻	Program Area 🗸 🗸
4	Targeted Beneficiary	Non-Targeted Populations	Targeted Beneficiary 🔍
5	Cost Category	Program management expenditures	Expenditures against Intervention 2
5	Subrecipient Total		

Subrecipient below \$25,000 Entry User Interface

Subrecipients above \$25,000 Name UEI: 99999999999 / CHANGE UEI / RENAME ntervention name M: IM Program Program Area arneted Reneficia ted Reneficiar Cost Category Personnel: Salaries- Health Care Workers- Clinical Personnel: Salaries- Health Care Workers- Ancillar Personnel: Salaries- Other Staff Fringe Benefits Travel: International Travel Travel: Domestic Travel Equipment: Health Equipment Equipment: Non-Health Equipment N/A Supplies: Pharmaceutical Supplies: Health- Non Pharmaceutica N/A Supplies: Other Supplies Contractual: Contracted Health Care Workers- Clinical N/A N/A Contractual: Contracted Health Care Workers- Ancillary Contractual: Contracted Interventions N/A 20 Contractual: Other Contracts 21 Construction 22 Training 23 Other: Financial Support for Beneficiaries 24 Other: Other 25 Indirect Charges anditure per Intervention (Sum of Cos

Subrecipient over \$25,000 Entry User Interface



Step 3: Enter Expenditures

- For each intervention, enter expenditures into the appropriate sub cost categories
 - If expenditures are less than or equal to \$25,000, the subrecipient will only need to report the cost broken down by intervention and not at the full sub cost category detail

N	ame 2		
U	EI: 11111111111 / CHANGE UEI / RENAME		
	A	B	C
1		Program Management	Categorization of Intervention 2
2	Intervention Name	Intervention name	Intervention name
3	Program Area	PM: IM Program Management-NSD 👻	Program Area 🗸 🗸
4	Targeted Beneficiary	Non-Targeted Populations	Targeted Beneficiary 🔍
5	Cost Category	Program management	Expenditures against
6	Subrecipient Total		

Subrecipient below \$25,000 Entry User Interface

Subrecipient over \$25,000 Entry User Interface Subrecipients above \$25,000 Name UEI: 999999999999 / CHANGE UEI / RENAME Intervention Name tervention name Intervention name PM: IM Program Program Area Program Area Janagement. n-Targeter **Fargeted Beneficiar** Targeted Beneficiary Cost Category Personnel: Salaries- Health Care Workers- Clinical Personnel: Salaries- Health Care Workers- Ancillary N/A Personnel: Salaries- Other Staff Fringe Benefits 10 Travel: International Travel Travel: Domestic Travel 12 Equipment: Health Equipment Equipment: Non-Health Equipment Supplies: Pharmaceutical N/A Supplies: Health- Non Pharmaceutical N/A Supplies: Other Supplies Contractual: Contracted Health Care Workers- Clinical N/A Contractual: Contracted Health Care Workers- Ancillary N/A N/A Contractual: Contracted Interventions 20 Contractual: Other Contracts 21 Construction 22 Training 23 Other: Financial Support for Beneficiaries 24 Other: Other 25 Indirect Charges nditure per Intervention (Sum of Cost



Error Checks Subrecipient Partners



ERB Processor App for Subs: Errors

- Below is a list of the possible validation errors you can receive in the ERB Processor App with page numbers to navigate to the page with further explanation:
- Errors are for entries that cannot be reported, as they contradict PEPFAR Financial Classification definitions. These will be showstoppers; i.e., the validation will fail and the mechanism cannot be uploaded.

Validation Message	Page #s
Missing Program Area	46
Missing Targeted Beneficiary	47
Duplicate Interventions	48
Indirect Charges	49
Program Management: Healthcare Worker	50
Program Management: Health Supplies	51
Above Site Programs: Salaried Healthcare Workers	52
Expenditures Exceed \$25,000	53
Duplicate Subrecipient	54
Invalid Subrecipient Name	55
Invalid Subrecipient UEI	56



Missing Program Area

- The feedback indicates the intervention where the Program Area is missing.
- Message (in Validation box): "Intervention [#]: Program Area is required"
- **Resolution**: Add a Program Area for the errant Intervention

	A	B	C	D
1		Program Management	Categorization of Intervention 2	Categorization X
2	Intervention Name	Intervention name	Intervention name	Intervention name
3	Program Area	PM: IM Program Management-NSD	Program Area 🗸 👻	C&T: HIV Drugs-SD 🖕
4	Targeted Beneficiary	Non-Targeted Populations	AGYW 🖕	Targeted Beneficiary 🖕
5	Cost Category	Program management expenditures	Expenditures against Intervention 2	Expenditures against Intervention 3
6	Personnel: Salaries- Health Care Workers- Clinical	N/A		
7	Personnel: Salaries- Health Care Workers- Ancillary	N/A		
в	Personnel: Salaries- Other Staff	\$ 1.00		
	Fringe Benefits			
10	Travel: International Travel			
11	Travel: Domestic Travel			
12	Equipment: Health Equipment			
13	Equipment: Health Equipment Equipment: Non-Health Equipment			
14	Equipment: Non-Health Equipment Supplies: Pharmaceutical	817A		
14		N/A		
15	Supplies: Health- Non Pharmaceutical	N/A		
	Supplies: Other Supplies			
17 18	Contractual: Contracted Health Care Workers- Clinical	N/A		
18	Contractual: Contracted Health Care Workers- Ancillary	N/A		
	Contractual: Contracted Interventions	N/A		
20	Contractual: Other Contracts			
21	Construction			
22	Training			
23	Other: Financial Support for Beneficiaries			
24	Other: Other			
25	Indirect Charges			
	Total Expenditure per Intervention (Sum of Cost			
26	Categories)	\$1,000	\$10,00	\$10,000
	Categories) Jation	\$1,000	\$10,000	\$10,000
/alic	Categories)	\$1,000	\$10.00	9 \$10,000
/alic	Categories) fation	\$1,000	\$10,00	0 510.000
/alic	Categories) fation r 1: Intervention 2: Program Area is required r 1: Intervention 5: Original Frequences		\$10,00	9 510,000
/alic	Categories) fation	\$1,000	c	D
/alic	Categories) fation r 1: Intervention 2: Program Area is required r 1: Intervention 5: Original Frequences		c	D
/alic	Categories) Intervention 2: Program Area is required	в	c	D
/alic	Categories) fation r 1: Intervention 2: Program Area is required r 1: Intervention 5: Original Frequences	в	c	D
/alic	Categories) Intervention 2: Program Area is required	B Program Management	C Categorization of Intervention 2	D Categorization of Intervention 3
/alio	Categories) Intervention 2: Program Area is required	B Program Management	C Categorization of Intervention 2	D Categorization of Intervention 3
	Categories) sation r 1: Intervention 2: Program Area is required A Intervention Name Program Area	B Program Management Intervention name PM: IM Program Management-NSD	C Categorization of Intervention 2 Intervention name Program Area	D Categorization of Intervention 3 X Intervention name
	Categories) fation r 1: Intervention 2: Program Area is required intervention 3: Demonstrative required A	B Program Management Intervention name PM: IM Program Mangement-NSD Non-Targeted Populations *	C Categorization of Intervention 2 × Intervention name Program Area	D Categorization of Intervention 3 × Intervention name C&T: HIV Drugs-NSD Targeted Beneficiary
/alic Erro	Categories) sation r 1: Intervention 2: Program Area is required A Intervention Name Program Area	B Program Management Intervention name PM: IM Program Management-NSD	C Categorization of Intervention 2 Intervention name Program Area	D Categorization of Intervention 3 × Intervention name C&T: HIV Drugs-NSD •
	Categories) fation r 1: Intervention 2: Program Area is required A Intervention Name Program Area Targeted Beneficiary	B Program Management Intervention name PM: IM Program Management-NSD Non-Targeted Program management	C Categorization of Intervention 2 Intervention name Program Area AGYW	D Categorization of Intervention 3 × Intervention name C&T: HIV Drugs-NSD Targeted Beneficiary Expenditures egainst Intervention 3
Valic Erro 2 1 3 1 5 (3	Categories)	B Program Management Intervention name PM: IM Program Management ASD Program management expenditures Program management	C Categorization of Intervention 2 × Intervention name Program Area AGVW Expenditures egainst Intervention 2	D Categorization of Intervention 3 × Intervention name C&T: HIV Drugs-NSD Targeted Beneficiary Expenditures egainst Intervention 3
Erro 22 1 3 1 5 0	Categories) fation r 1: Intervention 2: Program Area is required A Intervention Name Program Area Targeted Beneficiary Cost Category	B Program Management Intervention name PM: IM Program Management ASD Program management expenditures Program management	C Categorization of Intervention 2 × Intervention name Program Area AGVW Expenditures egainst Intervention 2	D Categorization of Intervention 3 × Intervention name C&T: HIV Drugs-NSD Targeted Beneficiary Expenditures egainst Intervention 3
Valic Erro	Categories)	B Program Management Intervention name PM: IM Program Management ASD Program management expenditures Program management	C Categorization of Intervention 2 × Intervention name Program Area AGVW Expenditures egainst Intervention 2	D Categorization of Intervention 3 × Intervention name C&T: HIV Drugs-NSD Targeted Beneficiary Expenditures egainst Intervention 3



Missing Targeted Beneficiary

- The feedback indicates the intervention where the Targeted Beneficiary is missing.
- Message (in Validation box): "Intervention Categorization of Intervention [#] Beneficiary is missing"
- **Resolution**: Add a Targeted Beneficiary for the errant Intervention

	A	B		С		D	
1		Program Management		Categorization of Intervention 2	×	Categorization of Intervention 3	×
2	Intervention Name	Intervention name		Intervention name		Intervention name	
3	Program Area	PM: IM Program Management-NSD	¥	Program Area	¥	C&T: HIV Drugs-SD	*
4	Targeted Beneficiary	Non-Targeted Populations	¥	AGYW	-	Targeted Beneficiary	
5	Cost Category	Program management expenditures		Expenditures against Intervention 2		Expenditures against Intervention 3	
6	Personnel: Salaries- Health Care Workers- Clinical		N/A		10.000		0.00
7	Personnel: Salaries- Health Care Workers- Ancillary		N/A				
3	Personnel: Salaries- Other Staff	S 1	,000,				
	Fringe Benefits						
0	Travel: International Travel						
1	Travel: Domestic Travel						
2	Equipment: Health Equipment						
3	Equipment: Non-Health Equipment						
4	Supplies: Pharmaceutical		N/A				
5	Supplies: Health- Non Pharmaceutical		N/A				
6	Supplies: Other Supplies						
7	Contractual: Contracted Health Care Workers- Clinical		N/A				
8	Contractual: Contracted Health Care Workers- Ancillary		N/A				
19	Contractual: Contracted Interventions		N/A				
20	Contractual: Other Contracts						
1	Construction						
2	Training						
23	Other: Financial Support for Beneficiaries						
24	Other: Other						
25	Indirect Charges						
26	Total Expenditure per Intervention (Sum of Cost						
	Categories)	\$1,	000	St	0,000	\$10),000
/alid	Categoriee) Iation	\$1,I	000	\$	0,000	\$10),000
/alid	Categories)	\$1,	000	Ş:	0,000	\$10	000
/alid	Categories) lation 2: Intervention 3: Beneficiary is required		000		0,000		0,000
/alid	Categoriee) Iation	в		Categorization		D	
alid	Categories) lation 2: Intervention 3: Beneficiary is required				×	D	,000 ×
/alid	Categories) lation 2: Intervention 3: Beneficiary is required	в		Categorization		D	
/alid Errol	Categories) lation 2: Intervention 3: Beneficiary is required A	B Program Management		C Categorization of Intervention 2		D Cetegorization of Intervention 3	
/alid	Categories) Intervention 3: Beneficiary is required A Intervention Name	B Program Management Intervention name PM: IM Program Management-ND Non-Targeted Populations		C Categorization of Intervention 2 Intervention name Program Area AGYW		D Categorization of Intervention 3 Intervention name C&T: HIV Drugs-NSD 、 Targeted Beneficiary	
/alid Errot	Categories) Iation 2: Intervention 3: Beneficiary is required A Intervention Name Program Area	B Program Management Intervention name PM: IM Program Management-NSD		C Categorization of Intervention 2 Intervention name Program Area	×	D Categorization of Intervention 3 Intervention name C&T: HIV Drugs-NSD	
Valid Errot	Categories) Iation 2: Intervention 3: Beneficiary is required A Intervention Name Program Area Fargeted Beneficiary	B Program Management Intervention name PM: IM Program Management-NSD Non-Targeted Populations Pooram management		C Categorization of Intervention 2 Intervention name Program Area AGYW Expenditures against intervention 2	×	D Categorization of Intervention 3 Intervention name C&T: HIV Drugs-NSD C&T: HIV Drugs-NSD Targeted Beneficiary Expenditures against Intervention 3	
Valid Errol 2 1 3 8 4 7 5 (Categories) Iation 2: Intervention 3: Beneficiary is required A Program Area Fargeted Beneficiary Cost Category	B Program Management Intervention name PM: IM Program Management-NSD Non-Targeted Program management expenditures		C Categorization of Intervention 2 Intervention name Program Area AGYW Expenditures against intervention 2	×	D Categorization of Intervention 3 Intervention name C&T: HIV Drugs-NSD C&T: HIV Drugs-NSD Targeted Beneficiary Expenditures against Intervention 3	×
Valid Errol	Categories) Iation 2: Intervention 3: Beneficiary is required A Program Area Targeted Beneficiary Cost Category Subrecipient Total	B Program Management Intervention name PM: IM Program Management-NSD Non-Targeted Program management expenditures		C Categorization of Intervention 2 Intervention name Program Area AGYW Expenditures against intervention 2	×	D Categorization of Intervention 3 Intervention name C&T: HIV Drugs-NSD C&T: HIV Drugs-NSD Targeted Beneficiary Expenditures against Intervention 3	×



Duplicate Intervention

- The feedback indicates the intervention(s) where the intervention (Program Area and Targeted Beneficiary) is duplicated.
- Message (in Validation box): The intervention "[Program Area] / [Targeted Beneficiary]" is repeated [X] times and needs to be consolidated: Intervention [#] and Intervention [#].
- **Resolution**: Update the program area and/or targeted beneficiary for one of the duplicates and confirm all expenditures are correct.

	A	B		Categorization		D Categorization	
1		Program Management		of Intervention 2	×	of Intervention 3	×
2	Intervention Name	Intervention name		Intervention name		Intervention name	
3	Program Area	PM: IM Program Management-NSD		C&T: HIV Drugs-SD	Ŧ	C&T: HIV Drugs-SD	÷
4	Targeted Beneficiary	Non-Targeted Populations		AGYW	Ŧ	AGYW	¥
5	Cost Category	Program management expenditures		Expenditures against Intervention 2		Expenditures agains Intervention 3	t
6	Personnel: Salaries- Health Care Workers- Clinical	N/	A	\$ 1	0,000		\$ 10,0
7	Personnel: Salaries- Health Care Workers- Ancillary	N/	A				
8	Personnel: Salaries- Other Staff	\$ 1,0	00				
9	Fringe Benefits						
10	Travel: International Travel						
11	Travel: Domestic Travel						
12	Equipment: Health Equipment						
13	Equipment: Non-Health Equipment						
14	Supplies: Pharmaceutical	N/	Ά				
15	Supplies: Health- Non Pharmaceutical	N/	Ά				
16	Supplies: Other Supplies						
17	Contractual: Contracted Health Care Workers- Clinical	N/	A				
18	Contractual: Contracted Health Care Workers- Ancillary	N/	A				
19	Contractual: Contracted Interventions	N/	Ά				
20	Contractual: Other Contracts						
21	Construction						
22	Training						
23	Other: Financial Support for Beneficiaries						
24	Other: Other						
25	Indirect Charges						
26	Total Expenditure per Intervention (Sum of Cost Categories)	\$1,000	0	\$10	,000	s	10,00
Valio	lation						



Indirect Charges

- The feedback indicates the unlikely combination of Program Area and Cost Category.
 - PEPFAR requires all indirect charges, regardless of the activity/direct cost associated, to be reported in a Program Management intervention
- Message (in Validation box): Intervention [#]: Non Program Management interventions cannot have Indirect Charges
- **Resolution**: Reallocate Indirect Charges from Interventions where the Program Area is not Program Management to a Program Management intervention.
- Please review Appendix C for a full list of combinations
- <u>Please note:</u> This validation does not apply for Subrecipients whose expenditures are less than or equal to \$25,000

1		Program Management		Categorization of Intervention 2
2				
3	Program Area	PM: IM Program Management-NSD	Ŧ	C&T: HIV Drugs-SD 🖕
4	Targeted Beneficiary	Non-Targeted Populations	Ŧ	AGYW -
5	Cost Category	Program management expenditures		Expenditures against Intervention 2
6	Personnel: Salaries- Health Care Workers- Clinical	1	N/A	\$ 1,500,0
7	Personnel: Salaries- Health Care Workers- Ancillary	1	N/A	\$ 1,000,0
8	Personnel: Salaries- Other Staff			
9	Fringe Benefits			
10	Travel: International Travel			
11	Travel: Domestic Travel			
12	Equipment: Health Equipment			
13	Equipment: Non-Health Equipment			
14	Supplies: Pharmaceutical	1	N/A	
15	Supplies: Health- Non Pharmaceutical	1	N/A	
16	Supplies: Other Supplies			
17	Contractual: Contracted Health Care Workers- Clinical	1	N/A	
18	Contractual: Contracted Health Care Workers- Ancillary	1	N/A	
19	Contractual: Contracted Interventions	1	N/A	
20	Contractual: Other Contracts			
21	Construction			
22	Training			
23	Other: Financial Support for Beneficiaries			
24	Other: Other			
25	Indirect Charges	\$ 2,500	,00	\$ 10,0
26	Total Expenditure per Intervention (Sum of Cost Categories)	\$O.	.00	\$2,510,000.00
Valio	lation			



Program Management: Healthcare Workers

- The feedback indicates the unlikely combination of Program Area and Cost Category.
 - Healthcare Worker costs (both Personnel and Contractual), cannot be allocated to Program Management program areas, as Healthcare Workers do not perform program management activities.
- Message (in Validation box): Intervention [#]: Program
 Management interventions cannot have healthcare worker costs
- **Resolution**: Reallocate Healthcare Worker costs from Program Management Interventions to a Non Program Management intervention.
- Please review Appendix C for a full list of combinations
- <u>Please note</u>: This validation does not apply for Subrecipients whose expenditures are less than or equal to \$25,000

	A	В	_	C	
		Program Management		Categorization of Intervention 2	×
2	Intervention Name	Intervention name		Intervention name	
3	Program Area	PM: IM Program Management-NSD	Ŧ	PM: IM Closeout costs-NSD	Ŧ
L	Targeted Beneficiary	Non-Targeted Populations	•	AGYW	*
5	Cost Category	Program management expenditures		Expenditures agains Intervention 2	t
ō	Personnel: Salaries- Health Care Workers- Clinical		N/A		\$ 10,00
7	Personnel: Salaries- Health Care Workers- Ancillary		N/A		\$ 10,00
8	Personnel: Salaries- Other Staff	S	1,000		
)	Fringe Benefits				
0	Travel: International Travel				
1	Travel: Domestic Travel				
2	Equipment: Health Equipment				
3	Equipment: Non-Health Equipment				
4	Supplies: Pharmaceutical		N/A		
5	Supplies: Health- Non Pharmaceutical		N/A		
6	Supplies: Other Supplies				
7	Contractual: Contracted Health Care Workers- Clinical		N/A		\$ 10,00
8	Contractual: Contracted Health Care Workers- Ancillary		N/A		\$ 10,00
9	Contractual: Contracted Interventions		N/A		\$ 10,00
20	Contractual: Other Contracts				
21	Construction				
22	Training				
23	Other: Financial Support for Beneficiaries				
24	Other: Other				
5	Indirect Charges				
26	Total Expenditure per Intervention (Sum of Cost Categories)	\$1	,000		\$50,000
alir	lation				
irre	r 1: Intervention 2: Program Management interventions can	not have healthcare wor	ker co	sts	
	r 2: Intervention 2: Program Management interventions can				
	r 3: Intervention 2: Program Management interventions can				
rro	r 4: Intervention 2: Program Management interventions can r 5: Intervention 2: Program Management interventions can		ker co	sts	



Program Management: Health Supplies

- The feedback indicates the unlikely combination of Program Area and Cost Category.
 - Supplies (Pharmaceutical and Health: Non-Pharmaceutical) costs cannot be allocated to Program Management program areas, as Supplies costs are allocated to the intervention for which they were procured, including administrative costs for procurement.
- Message (in Validation box): Program Management interventions cannot have supplies-pharmaceutical or supplies-health non pharmaceutical costs.
- **Resolution**: Reallocate Health Supplies costs from Program Management Interventions to the intervention for which the supplies are procured.
- Please review Appendix C for a full list of combinations
- <u>Please note:</u> This validation does not apply for Subrecipients whose expenditures are less than or equal to \$25,000

3 Prog 4 Targ 5 Cost 6 Pe 7 Pe 8 Pe 9 Fri 10 Tra	rvention Name gram Area jeted Beneficiary t Category rsonnel: Salaries- Health Care Workers- Clinical rsonnel: Salaries- Health Care Workers- Ancillary rsonnel: Salaries- Other Staff	Program Management Intervention name PM: IM Program Management-NSD Non-Targeted Populations Program management expenditures	• •	Categorization of Intervention 2 Intervention name PM: IM Closeout costs-NSD AGYW Expenditures against Intervention 2	× •
3 Prog 4 Targ 5 Cost 6 Pe 7 Pe 8 Pe 9 Fri 10 Tra	gram Area geted Beneficiary t Category rsonnel: Salaries- Health Care Workers- Clinical rsonnel: Salaries- Health Care Workers- Ancillary rsonnel: Salaries- Other Staff	PM: IM Program Management-NSD Non-Targeted Populations Program management	• •	PM: IM Closeout costs-NSD AGYW Expenditures against	• •
4 Targ 5 Cost 6 Pe 7 Pe 8 Pe 9 Fri 10 Tra	seted Beneficiary t Category rsonnel: Salaries- Health Care Workers- Clinical rsonnel: Salaries- Health Care Workers- Ancillary rsonnel: Salaries- Other Staff	Management-NSD Non-Targeted Populations Program management	• •	costs-NSD AGYW Expenditures against	•
5 Cost 6 Pe 7 Pe 8 Pe 9 Fri 10 Tra	t Category rsonnel: Salaries- Health Care Workers- Clinical rsonnel: Salaries- Health Care Workers- Ancillary rsonnel: Salaries- Other Staff	Populations Program management	• N/A	Expenditures against	•
6 Pe 7 Pe 8 Pe 9 Fri 10 Tra	rsonnel: Salaries- Health Care Workers- Clinical rsonnel: Salaries- Health Care Workers- Ancillary rsonnel: Salaries- Other Staff	Program management expenditures	N/A	Expenditures against Intervention 2	
7 Pe 8 Pe 9 Fri 10 Tra	rsonnel: Salaries- Health Care Workers- Ancillary rsonnel: Salaries- Other Staff		N/A		
8 Pe 9 Fri 10 Tra	rsonnel: Salaries- Other Staff				
9 Fri 10 Tra			N/A		
10 Tra		\$	1,000		
	inge Benefits				
11 Tra	avel: International Travel				
	avel: Domestic Travel				
12 Eq	uipment: Health Equipment				
13 Eq	uipment: Non-Health Equipment				_
14 Su	pplies: Pharmaceutical		N/A	\$1	0,00
15 Su	pplies: Health- Non Pharmaceutical		N/A	\$1	0,00
16 Su	pplies: Other Supplies				_
17 Co	ntractual: Contracted Health Care Workers- Clinical		N/A		
18 Co	ntractual: Contracted Health Care Workers- Ancillary		N/A		
19 Co	ntractual: Contracted Interventions		N/A		
20 Co	ntractual: Other Contracts				
21 Co	Instruction				
22 Tra	aining				
23 Ot	her: Financial Support for Beneficiaries				
24 Ot	her: Other				
25 Inc	direct Charges				
	I Expenditure per Intervention (Sum of Cost egories)	\$1	,000,	\$20	,000
Validatio	on ntervention 2: Program Management interventions ca				



Above Site Program: Healthcare Workers

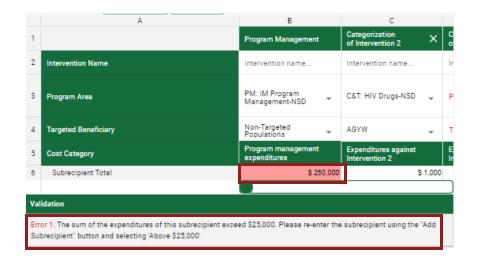
- The feedback indicates the unlikely combination of Program Area and Cost Category.
 - Healthcare Worker costs (both Personnel and Contractual), cannot be allocated to Above Site Program areas, as Healthcare Workers do not perform above site program activities.
- Message (in Validation box): By definition, a salaried or contracted clinical or ancillary healthcare worker can only work at the site level. Please ensure that all salaried and contracted clinical and ancillary healthcare worker expenditures are entered in site level intervetions.
- **Resolution**: Reallocate Healthcare Worker costs from Above Site Program Interventions to a Non Above Site Program intervention.
- Please review Appendix C for a full list of combinations

	A	В	C
1		Program Management	Categorization of Intervention 2
2	Intervention Name	Intervention name	Intervention name
3	Program Area	PM: IM Program Management-NSD 👻	ASP: Human resources for health-NSD
4	Targeted Beneficiary	Non-Targeted Populations	AGYW 🗸
5	Cost Category	Program management expenditures	Expenditures against Intervention 2
6	Personnel: Salaries- Health Care Workers- Clinical	N/A	\$ 10,000
7	Personnel: Salaries- Health Care Workers- Ancillary	N/A	\$ 10,000
8	Personnel: Salaries- Other Staff	\$ 1,00	
9	Fringe Benefits		
10	Travel: International Travel		
11	Travel: Domestic Travel		
12	Equipment: Health Equipment		
13	Equipment: Non-Health Equipment		
14	Supplies: Pharmaceutical	N/A	
15	Supplies: Health- Non Pharmaceutical	N/A	
16	Supplies: Other Supplies		
17	Contractual: Contracted Health Care Workers- Clinical	N/A	\$ 10,000
18	Contractual: Contracted Health Care Workers- Ancillary	N/A	\$ 10,000
19	Contractual: Contracted Interventions	N/A	
20	Contractual: Other Contracts		
21	Construction		
22	Training		
23	Other: Financial Support for Beneficiaries		
24	Other: Other		
25	Indirect Charges		
26	Total Expenditure per Intervention (Sum of Cost Categories)	\$1,000	\$40,000
			j
Valid	ation		
Error	1: Intervention 2: By definition, a salaried or contracted cli	inical or ancillary healthcare w	orker can only work at the site
	. Please ensure that all salaried and contracted clinical and		
level	interventions.		
	2: Intervention 2: By definition, a salaried or contracted cli		
	. Please ensure that all salaried and contracted clinical and interventions.	d ancillary healthcare worker e	expenditures are entered in site
	 Intervention 2: By definition, a salaried or contracted cli 	inical or ancillary healthcare w	orker can only work at the site
level	Please ensure that all salaried and contracted clinical and		
	interventions.	international data and	
	4: Intervention 2: By definition, a salaried or contracted cli Please ensure that all salaried and contracted clinical and		
	interventions.	a anomaly nearthcare worker e	Apenditores are entered in site



Expenditures Exceed \$25,000

- The feedback indicates the subrecipient whose expenditures are greater than \$25,000
 - If a subrecipient has expenditures that are greater than \$25,000, they must report in full cost category detail.
- Message (in Validation box): "The sum of the expenditures of this subrecipient exceed \$25,000. Please re-enter the subrecipient using the "Add Subrecipient" button and selecting 'Above \$25,000' "
- **Resolution**: Update the subrecipient selection to be "Above \$25,000' and disaggregate costs to the full cost category detail.

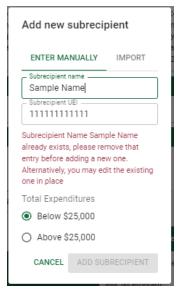




Duplicate Subrecipient

- The feedback indicates there are more than one Subrecipient with the same Name and UEI
 - Each Subrecipient should be reported only once
- Message (in Validation box): Subrecipient Name [Subrecipient Name] already exists, please remove that entry before adding a new one. Alternatively, you may edit the existing one in place
- **Resolution**: Remove the duplicate subrecipient by correcting the Subrecipient Organization information or aggregating expenditures across the two reports.

Manual Entry Error



Import Error

① Subrecipient Name Sample Name already exists, please remove that entry before adding a new one. Alternatively, you may edit the existing one in place



Invalid Subrecipient Name

- The feedback indicates the subrecipient whose name is invalid
 - Subrecipients should not be "TBD" by the time of expenditure reporting. All subrecipients must be named.
- Message (in Validation box): "Subrecipient name cannot be TBD"
- **Resolution**: Update the name of the Subrecipient Organization using the "Rename" button

Add new s	subrecip	pient
ENTER MA	NUALLY	IMPORT
 Subrecipient r TBD 	name ——	
Subrecipient U	JEI ———	
Subrecipient n	name canno	ot be TBD
Total Expend	ditures	
Below \$2	25,000	
O Above \$	25,000	
CANCEL	ADD SUI	BRECIPIENT



Invalid Subrecipient UEI

- The feedback indicates the subrecipient whose UEI is invalid
 - Subrecipients should not use "00000000000" if they do not know their UEI or do not require one.
 - > Please use "11111111111" if the Subrecipient does not require a UEI.
 - > Please use "99999999999" if the Subrecipient does not know its UEI.
- Message (in Validation box): "Subrecipient does not have a valid Unique Entity Identifier. If subrecipient UEI is unknown at the time of reporting, use '1111111111111'. If a subrecipient is not required to have a UEI, please enter '999999999999'."
- **Resolution**: Update the UEI of the Subrecipient Organization using the "Change UEI" button

	Add new subrecipient	
	ENTER MANUALLY IMPORT	
an for approv	Subrecipient name Subrecipient 1	
eportii ners a	Subrecipient UEI	er 30, 2023) PEP ould be complete
d any : portir <u>ttps://</u>	Subrecipient does not have a valid Unique Entity Identifier. If subrecipient UEI is unknown at the time of reporting,	1an \$25,000. to completing thi
lectio a sour the fi	use '111111111111'. If a subrecipient is not required to have a UEI, please enter '999999999999'."	rs per response, oviding the infor formation unless
trol nu olease or, Was	Total Expenditures Below \$25,000 	f this burden esti ordinator (S/GAC
	O Above \$25,000	_
	CANCEL ADD SUBRECIPIENT	Total: \$1.0
	ADD SUBRECIPIENT	



ERB Processor App: Reviews

- Below is a list of the possible validation reviews you can receive in the ERB Processor App with page numbers to navigate to the page with further explanation:
- Reviews are for entries that should be reviewed to confirm they are allocated corrected, but may still be reported as long as an explanation is provided

Validation Message	Page #s
Unlikely Targeted Beneficiary	58
Other: Other	59
Non-Service Delivery / Other: Financial Support for Beneficiaries	60
Service Delivery / Construction	61
Service Delivery / Training	62
Service Delivery / Travel: International Travel	63
Above Site Program / Health Supplies	64
HIV Testing Services / Pharmaceutical Supplies	65



Unlikely Targeted Beneficiary

- The feedback indicates the unlikely combination of Program Area and Targeted Beneficiary.
 - The full list of unlikely combinations is available in Appendix A of this document
 - These combinations are unlikely since the program activities are aimed towards a specific beneficiary, so they should be allocated to those beneficiaries.
- Message (in Validation box): This Program Area is unlikely to support the Targeted Beneficiary selected. Prior to submission, please use the narrative box to explain your expenses.
- **Resolution**: Review the targeted beneficiary selected to confirm if it is correct. If it is, please provide a justification in the narrative box under the expenditure entries.
- Please review Appendix A for a full list of unlikely combinations

	A	B	C Categorization
1		Program Management	of Intervention 2
2	Intervention Name	Intervention name	Intervention name
3	Program Area	PM: IM Program Management-NSD 🛛 👻	PREV: VMMC-SD 🗸
4	Targeted Beneficiary	Non-Targeted Populations	AGYW 🖕
5	Cost Category	Program management expenditures	Expenditures against Intervention 2
6	Personnel: Salaries- Health Care Workers- Clinical	N/A	\$ 10,00
7	Personnel: Salaries- Health Care Workers- Ancillary	N/A	\$ 10,00
8	Personnel: Salaries- Other Staff	\$ 1,000	
9	Fringe Benefits		
10	Travel: International Travel		
11	Travel: Domestic Travel		
12	Equipment: Health Equipment		
13	Equipment: Non-Health Equipment		
14	Supplies: Pharmaceutical	N/A	
15	Supplies: Health- Non Pharmaceutical	N/A	
16	Supplies: Other Supplies		
17	Contractual: Contracted Health Care Workers- Clinical	N/A	\$ 10,00
18	Contractual: Contracted Health Care Workers- Ancillary	N/A	\$ 10,00
19	Contractual: Contracted Interventions	N/A	
20	Contractual: Other Contracts		
21	Construction		
22	Training		
23	Other: Financial Support for Beneficiaries		
24	Other: Other		
25	Indirect Charges		
26	Total Expenditure per Intervention (Sum of Cost Categories)	\$1,000	\$40,000
Valiz	lation	0	
Valit	Jalion		



Other: Other

- The feedback indicates the unlikely combination of Program Area and Cost Category.
 - Other: Other costs require a narrative to explain what costs are included in this entry.
- **Message (in Validation box)**: Intervention [#]: Please use the narrative box to explain your Other: Other expenses.
- **Resolution**: Review the Other: Other expenditures entered to confirm if it is correct. If it is, please provide a justification in the narrative box under the expenditure entries.
- Please review Appendix B for a full list of unlikely combinations

	A	В		C
1		Program Management	Categoriza of Interver	
2	Intervention Name	Intervention name	Interventio	on name
3	Program Area	PM: IM Program Management-NSD	, C&T: HIV I	Drugs-SD 🚽
4	Targeted Beneficiary	Non-Targeted Populations	, AGYW	-
5	Cost Category	Program management expenditures	Expenditu	res against on 2
6	Personnel: Salaries- Health Care Workers- Clinical	N	/A	
7	Personnel: Salaries- Health Care Workers- Ancillary	N	/A	
8	Personnel: Salaries- Other Staff			
9	Fringe Benefits			
10	Travel: International Travel			
11	Travel: Domestic Travel			
12	Equipment: Health Equipment			
13	Equipment: Non-Health Equipment			
14	Supplies: Pharmaceutical	N	/A	
15	Supplies: Health- Non Pharmaceutical	N	/A	
16	Supplies: Other Supplies			
17	Contractual: Contracted Health Care Workers- Clinical	N	/A	S
18	Contractual: Contracted Health Care Workers- Ancillary	N	/A	\$ 1,000,00
19	Contractual: Contracted Interventions	N	/A	
20	Contractual: Other Contracts			
21	Construction			
22	Training			
23	Other: Financial Support for Beneficiaries			
24	Other: Other			\$ 20,00
25	Indirect Charges	\$ 2,500,0	000	
26	Total Expenditure per Intervention (Sum of Cost Categories)	\$0.0	0	\$1,020,000.00
Vali	idation	•		
	ning 1: Intervention 2: Please use the narrative box to expla	in your Other:Other expense	es	



Non-Service Delivery / Other: Financial Support for Beneficiaries

- The feedback indicates the unlikely combination of Program Area and Cost Category.
 - Non-Service Delivery programs should not engage directly with beneficiaries, thus financial support should be allocated to service delivery.
- Message (in Validation box): Intervention [#]: It is unlikely for a non-service delivery intervention to have Other: Financial Support for Beneficiaries expenditures. Prior to submission, please use the narrative box to explain your expenses.
- **Resolution**: Review the Other: Financial Support for Beneficiaries expenditure to confirm it is correct. If it is, please provide a justification in the narrative box under the expenditure entries.
- Please review Appendix B for a full list of unlikely combinations

	<u> </u>		
		Program Management	Categorization >
2	Intervention Name	Intervention name	Intervention name
3	Program Area	PM: IM Program Management-NSD 👻	C&T: HIV Drugs-NSD 👻
	Targeted Beneficiary	Non-Targeted Populations	AGYW
5	Cost Category	Program management expenditures	Expenditures against Intervention 2
5	Personnel: Salaries- Health Care Workers- Clinical	N//	A
7	Personnel: Salaries- Health Care Workers- Ancillary	N//	A
3	Personnel: Salaries- Other Staff		
9	Fringe Benefits		
10	Travel: International Travel		
11	Travel: Domestic Travel		
12	Equipment: Health Equipment		
13	Equipment: Non-Health Equipment		
14	Supplies: Pharmaceutical	N//	A
15	Supplies: Health- Non Pharmaceutical	N//	A
16	Supplies: Other Supplies		
17	Contractual: Contracted Health Care Workers- Clinical	N//	A
18	Contractual: Contracted Health Care Workers- Ancillary	N//	A
19	Contractual: Contracted Interventions	N//	A
20	Contractual: Other Contracts		
21	Construction		
22	Training		
23	Other: Financial Support for Beneficiaries		\$ 100,00
24	Other: Other		
25	Indirect Charges	\$ 2,500,00	00
26	Total Expenditure per Intervention (Sum of Cost Categories)	\$0.00	\$100,000.00
/ali	dation	0	
	ning 1: Intervention 2: It is unlikely for a non-service deliver		



Service Delivery / Construction

- The feedback indicates the unlikely combination of Program Area and Cost Category.
 - Service Delivery programs do not support administrative costs, to include Construction, even if the construction is for service delivery purposes (i.e., a clinic).
- Message (in Validation box): Intervention [#]: It is unlikely for a service delivery intervention to have Construction expenditures. Prior to submission, please use the narrative box to explain your expenses.
- **Resolution**: Review the Construction expenditure to confirm it is correct. If it is, please provide a justification in the narrative box under the expenditure entries.
- Please review Appendix B for a full list of unlikely combinations

	A		<u> </u>
1		Program Management	Categorization of Intervention 2
2	Intervention Name	Intervention name	Intervention name
3	Program Area	PM: IM Program Management-NSD 👻	C&T: HIV Drugs-SD 🚽
4	Targeted Beneficiary	Non-Targeted Populations	AGYW
5	Cost Category	Program management expenditures	Expenditures against Intervention 2
6	Personnel: Salaries- Health Care Workers- Clinical	N//	A
7	Personnel: Salaries- Health Care Workers- Ancillary	N//	A
8	Personnel: Salaries- Other Staff		
9	Fringe Benefits		
10	Travel: International Travel		
11	Travel: Domestic Travel		
12	Equipment: Health Equipment		
13	Equipment: Non-Health Equipment		
14	Supplies: Pharmaceutical	N//	A
15	Supplies: Health- Non Pharmaceutical	N//	A
16	Supplies: Other Supplies		
17	Contractual: Contracted Health Care Workers- Clinical	N//	A
18	Contractual: Contracted Health Care Workers- Ancillary	N//	A
19	Contractual: Contracted Interventions	N//	A
20	Contractual: Other Contracts		
21	Construction		\$ 160,00
22	Training		
23	Other: Financial Support for Beneficiaries		
24	Other: Other		
25	Indirect Charges	\$ 2,500,00	00
26	Total Expenditure per Intervention (Sum of Cost Categories)	\$0.00	\$160,000.00
Valio	dation	•	



Service Delivery / Training

- The feedback indicates the unlikely combination of Program Area and Cost Category.
 - Service Delivery programs do not support administrative costs, to include Training, even if the Training is for service delivery activities.
- Message (in Validation box): Intervention [#]: It is unlikely for a service delivery intervention to have Training expenditures. Prior to submission, please use the narrative box to explain your expenses.
- **Resolution**: Review the Training expenditure to confirm it is correct. If it is, please provide a justification in the narrative box under the expenditure entries.
- Please review Appendix B for a full list of unlikely combinations

			A
		Program Management	Categorization of Intervention 2
2	Intervention Name	Intervention name	Intervention name
3	Program Area	PM: IM Program Management-NSD 🔹	C&T: HIV Drugs-SD 🦏
ı	Targeted Beneficiary	Non-Targeted Populations	AGYW .
5	Cost Category	Program management expenditures	Expenditures against Intervention 2
6	Personnel: Salaries- Health Care Workers- Clinical	N/A	
7	Personnel: Salaries- Health Care Workers- Ancillary	N/A	
8	Personnel: Salaries- Other Staff		
9	Fringe Benefits		
0	Travel: International Travel		
1	Travel: Domestic Travel		
2	Equipment: Health Equipment		
3	Equipment: Non-Health Equipment		
4	Supplies: Pharmaceutical	N/A	
15	Supplies: Health- Non Pharmaceutical	N/A	
6	Supplies: Other Supplies		
17	Contractual: Contracted Health Care Workers- Clinical	N/A	
8	Contractual: Contracted Health Care Workers- Ancillary	N/A	
9	Contractual: Contracted Interventions	N/A	
20	Contractual: Other Contracts		
21	Construction		
22	Training		\$ 150,00
23	Other: Financial Support for Beneficiaries		
24	Other: Other		
25	Indirect Charges	\$ 2,500,000	
26	Total Expenditure per Intervention (Sum of Cost Categories)	\$0.00	\$150,000.00
/alii	dation	<u> </u>	

before submission

PEPFAR U.S. President's Energency Plan for AIDS Relief

Service Delivery / Travel: International Travel

- The feedback indicates the unlikely combination of Program Area and Cost Category.
 - Service Delivery programs should not allocate to International Travel given this travel is not usually conducted by Service Delivery personnel.
- Message (in Validation box): Intervention [#]: It is unlikely for a service delivery intervention to have Travel: International Travel expenditures. Prior to submission, please use the narrative box to explain your expenses.
- **Resolution**: Review the Travel: International Travel expenditure to confirm it is correct. If it is, please provide a justification in the narrative box under the expenditure entries.
- Please review Appendix B for a full list of unlikely combinations

	A	В		C	
1		Program Management		Categorization of Intervention 2	×
2	Intervention Name	Intervention name		Intervention name	
3	Program Area	PM: IM Program Management-NSD	Ŧ	C&T: HIV Drugs-SD	*
4	Targeted Beneficiary	Non-Targeted Populations	÷	AGYW	Ŧ
5	Cost Category	Program management expenditures		Expenditures against Intervention 2	:
5	Personnel: Salaries- Health Care Workers- Clinical		N/A		
7	Personnel: Salaries- Health Care Workers- Ancillary		N/A		
3	Personnel: Salaries- Other Staff				
9	Fringe Benefits				
10	Travel: International Travel			S	150,00
11	Travel: Domestic Travel				
12	Equipment: Health Equipment				
13	Equipment: Non-Health Equipment				
14	Supplies: Pharmaceutical		N/A		
15	Supplies: Health- Non Pharmaceutical		N/A		
16	Supplies: Other Supplies				
17	Contractual: Contracted Health Care Workers- Clinical		N/A		
18	Contractual: Contracted Health Care Workers- Ancillary		N/A		
19	Contractual: Contracted Interventions		N/A		
20	Contractual: Other Contracts				
21	Construction				
22	Training				s
23	Other: Financial Support for Beneficiaries				
24	Other: Other				
25	Indirect Charges	\$ 2,50	0,000		
26	Total Expenditure per Intervention (Sum of Cost Categories)	\$	0.00	\$150,	,000.00
/alio	dation	•			



Above Site Program / Health Supplies

- The feedback indicates the unlikely combination of Program Area and Cost Category.
 - Above site programs should not allocate to Health Supplies since these expenditures are allocated under the service delivery programs the supplies are used for, rather than procurement management needed for the supplies.
- Message (in Validation box): Intervention [#]: It is unlikely for Above Site Programs (ASP) to have Supplies: Pharmaceutical expenditures. Prior to submission, please use the narrative box to explain your expenses.
- **Resolution**: Review the Supplies expenditure to confirm it is correct. If it is, please provide a justification in the narrative box under the expenditure entries.
- Please review Appendix B for a full list of unlikely combinations

4		Program Management	Categorization A X
1	Intervention Name	Intervention name	Intervention name
2			
3	Program Area	PM: IM Program Management-NSD	ASP: Human resources for health-NSD
4	Targeted Beneficiary	Non-Targeted Populations	AGYW 👻
5	Cost Category	Program management expenditures	Expenditures against Intervention 2
6	Personnel: Salaries- Health Care Workers- Clinical	N//	N
7	Personnel: Salaries- Health Care Workers- Ancillary	N//	A
8	Personnel: Salaries- Other Staff		
9	Fringe Benefits		
10	Travel: International Travel		
11	Travel: Domestic Travel		
12	Equipment: Health Equipment		
13	Equipment: Non-Health Equipment		
14	Supplies: Pharmaceutical	N//	\$ 15,000
15	Supplies: Health- Non Pharmaceutical	N//	\$ 16,000
16	Supplies: Other Supplies		
17	Contractual: Contracted Health Care Workers- Clinical	N//	A
18	Contractual: Contracted Health Care Workers- Ancillary	N//	A
19	Contractual: Contracted Interventions	N//	A
20	Contractual: Other Contracts		
21	Construction		
22	Training		
23	Other: Financial Support for Beneficiaries		
24	Other: Other		
25	Indirect Charges	\$ 2,500,00	0
26	Total Expenditure per Intervention (Sum of Cost Categories)	\$0.00	\$31,000.00
Vali	dation	•	
Plea Wari	ning 1: Intervention 2: It is unlikely for Above Site Programs se review before submission. ning 2: Intervention 2: It is unlikely for Above Site Programs inditures. Please review before submission.		




HIV Testing Services / Pharmaceutical Supplies

- The feedback indicates the unlikely combination of Program Area and Cost Category.
 - HIV Testing Services do not require Health: Non-Pharmaceutical supplies, and thus should not be used to procure these supplies.
- Message (in Validation box): Intervention [#]: It is unlikely for HIV Testing Services (HTS) to have Supplies: Pharmaceutical expenditures. Prior to submission, please use the narrative box to explain your expenses.
- **Resolution**: Review the Supplies: Pharmaceutical expenditure to confirm it is correct. If it is, please provide a justification in the narrative box under the expenditure entries.
- Please review Appendix B for a full list of unlikely combinations

1 2	ntervention Name					
2	nuervenuon Name	Intervention name		Intervention name		
3 F	Program Area	PM: IM Program Management-NSD	٣	HTS: Community- based testing-SD	¥	
+ T	Targeted Beneficiary	Non-Targeted Populations	Ŧ	AGYW	Ŧ	
5 0	Cost Category	Program management expenditures		Expenditures against Intervention 2		
5	Personnel: Salaries- Health Care Workers- Clinical		N/A			
7	Personnel: Salaries- Health Care Workers- Ancillary		N/A			
3	Personnel: Salaries- Other Staff					
9	Fringe Benefits					
0	Travel: International Travel					
11	Travel: Domestic Travel					
12	Equipment: Health Equipment					
13	Equipment: Non-Health Equipment					
4	Supplies: Pharmaceutical		N/A	S 1	15,0	
15	Supplies: Health- Non Pharmaceutical		N/A		_	
6	Supplies: Other Supplies					
17	Contractual: Contracted Health Care Workers- Clinical		N/A			
8	Contractual: Contracted Health Care Workers- Ancillary		N/A			
19	Contractual: Contracted Interventions		N/A			
20	Contractual: Other Contracts					
21	Construction					
22	Training					
23	Other: Financial Support for Beneficiaries					
24	Other: Other					
25	Indirect Charges	\$ 2,50	0,000			
	Total Expenditure per Intervention (Sum of Cost Categories)	Ś	0.00	\$15,00	0.00	
Validation						

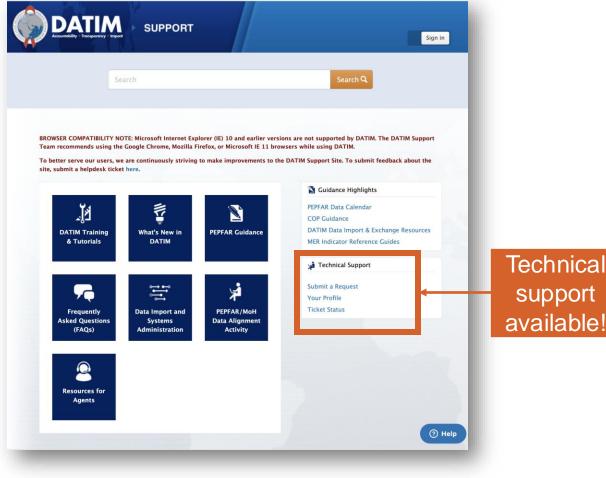


Additional Support



Technical Support In ZenDesk

 Users who have questions or problems in DATIM can submit a request for technical support in the box highlighted below, on the DATIM Support page: <u>https://datim.zendesk.com</u>.





Submit a Request

DATIM Countebility = Transportery - Import		Sign in
	Search	Search Q
	DATIM > Submit a request Submit a request Please choose from the issue topics below. On the next screen you will be asked for more details on each topic.	
	MER or SIMS Structured Datasets Expenditure Reporting (ER) Data Pack COP Data Pack OPU PEPFAR Virtual Academy	
		Return to DATIM Terms of Service



Submit a Request

ORT	Sign in
Search	Search Q
DATIM > Submit a request Submit a request Please choose from the issue topics below. On the next screen you will be asked for more details on each topic. Expenditure Reporting (ER) * Your email address*	
Description *	
DATIM user name *	
Please enter the DATIM user name you are logging in with and experiencing issues or require support.	



Appendix



Appendix A: Full List of Unlikely Combinations of Program Area and Beneficiary - Reviews



Complete List of Reviews for Very Unlikely Intervention Combinations: Prevention Program Area: VMMC

PROGRAM AREA	BENEFICAIRY	PROGRAM AREA	BENEFICAIRY
PREV: VMMC-SD	Pregnant and Breastfeeding Women	PREV: VMMC-NSD	Pregnant and Breastfeeding Women
PREV: VMMC-SD	OVC	PREV: VMMC-NSD	OVC
PREV: VMMC-SD	AGYW	PREV: VMMC-NSD	AGYW



Complete List of Reviews for Very Unlikely Intervention Combinations: Prevention Program Area: Medication assisted treatment

PROGRAM AREA	BENEFICIARY	PROGRAM AREA	BENEFICIARY
PREV: Medication assisted treatment-SD	AGYW	PREV: Medication assisted treatment-NSD	AGYW
PREV: Medication assisted treatment-SD	Pregnant and Breastfeeding Women	PREV: Medication assisted treatment-NSD	Pregnant and Breastfeeding Women
PREV: Medication assisted treatment-SD	Children	PREV: Medication assisted treatment-NSD	Children
PREV: Medication assisted treatment-SD	Non-Targeted Population	PREV: Medication assisted treatment-NSD	Non-Targeted Population
PREV: Medication assisted treatment-SD	OVC	PREV: Medication assisted treatment-NSD	OVC
PREV: Medication assisted treatment-SD	Military	PREV: Medication assisted treatment-NSD	Military



Complete List of Reviews for Very Unlikely Intervention Combinations: Socioeconomic Programs

PROGRAM AREA	BENEFICIARY	PROGRAM AREA	BENEFICIARY
SE: Case Management-SD	Non-Targeted Population	SE: Case Management-NSD	Non-Targeted Population
SE: Economic strengthening-SD	Non-Targeted Populations	SE: Economic strengthening-NSD	Non-Targeted Populations
SE: Education assistance-SD	Non-Targeted Populations	SE: Education assistance-NSD	Non-Targeted Populations
SE: Food & nutritrion-SD	Non-Targeted Populations	SE: Food & nutritrion-NSD	Non-Targeted Populations



Appendix B: Full List of Unlikely Combinations of Program Area and Cost Category – Reviews



Complete List of Very Unlikely Program Area/Cost Category Entries: Personnel: Salaries - Reviews

COST CATEGORY	PROGRAM AREA	COST CATEGORY	PROGRAM AREA
Personnel: Salaries- Health Care Workers- Clinical	C&T: HIV Clinical Services-NSD	Personnel: Salaries- Health Care Workers- Ancillary	C&T: HIV Clinical Services-NSD
Personnel: Salaries- Health Care Workers- Clinical	C&T: HIV Drugs-NSD	Personnel: Salaries- Health Care Workers- Ancillary	C&T: HIV Drugs-NSD
Personnel: Salaries- Health Care Workers- Clinical	C&T: HIV/TB-NSD	Personnel: Salaries- Health Care Workers- Ancillary	C&T: HIV/TB-NSD
Personnel: Salaries- Health Care Workers- Clinical	C&T: HIV Laboratory Services-NSD	Personnel: Salaries- Health Care Workers- Ancillary	C&T: HIV Laboratory Services-NSD
Personnel: Salaries- Health Care Workers- Clinical	HTS: Community-based testing-NSD	Personnel: Salaries- Health Care Workers- Ancillary	HTS: Community-based testing-NSD
Personnel: Salaries- Health Care Workers- Clinical	HTS: Facility-based testing-NSD	Personnel: Salaries- Health Care Workers- Ancillary	HTS: Facility-based testing-NSD
Personnel: Salaries- Health Care Workers- Clinical	PREV: Non-Biomedical HIV Prevention-NSD	Personnel: Salaries- Health Care Workers- Ancillary	PREV: Non-Biomedical HIV Prevention-NSD
Personnel: Salaries- Health Care Workers- Clinical	PREV: Condom & Lubricant Programming- NSD	Personnel: Salaries- Health Care Workers- Ancillary	PREV: Condom & Lubricant Programming-NSD
Personnel: Salaries- Health Care Workers- Clinical	PREV: Medication assisted treatment-NSD	Personnel: Salaries- Health Care Workers- Ancillary	PREV: Medication assisted treatment-NSD
Personnel: Salaries- Health Care Workers- Clinical	PREV: Not Disaggregated-NSD	Personnel: Salaries- Health Care Workers- Ancillary	PREV: Not Disaggregated-NSD
Personnel: Salaries- Health Care Workers- Clinical	PREV: PrEP-NSD	Personnel: Salaries- Health Care Workers- Ancillary	PREV: PrEP-NSD
Personnel: Salaries- Health Care Workers- Clinical	PREV: Violence Prevention and Response- NSD	Personnel: Salaries- Health Care Workers- Ancillary	PREV: Violence Prevention and Response-NSD
Personnel: Salaries- Health Care Workers- Clinical	PREV: VMMC-NSD	Personnel: Salaries- Health Care Workers- Ancillary	PREV: VMMC-NSD
Personnel: Salaries- Health Care Workers- Clinical	SE: Case Management-NSD	Personnel: Salaries- Health Care Workers- Ancillary	SE: Case Management-NSD
Personnel: Salaries- Health Care Workers- Clinical	SE: Economic strengthening-NSD	Personnel: Salaries- Health Care Workers- Ancillary	SE: Economic strengthening-NSD
Personnel: Salaries- Health Care Workers- Clinical	SE: Education assistance-NSD	Personnel: Salaries- Health Care Workers- Ancillary	SE: Education assistance-NSD
Personnel: Salaries- Health Care Workers- Clinical	SE: Food and nutrition-NSD	Personnel: Salaries- Health Care Workers- Ancillary	SE: Food and nutrition-NSD
Personnel: Salaries- Health Care Workers- Clinical	SE: Psychosocial support-NSD	Personnel: Salaries- Health Care Workers- Ancillary	SE: Psychosocial support-NSD



Complete List of Very Unlikely Program Area/Cost Category Entries: Travel - Reviews

COST CATEGORY	PROGRAM AREA
Travel: International Travel	C&T: HIV Clinical Services-SD
Travel: International Travel	C&T: HIV Drugs-SD
Travel: International Travel	C&T: HIV/TB-SD
Travel: International Travel	C&T: HIV Laboratory Services-SD
Travel: International Travel	HTS: Community-based testing-SD
Travel: International Travel	HTS: Facility-based testing-SD
Travel: International Travel	PREV: Non-Biomedical HIV Prevention-SD
Travel: International Travel	PREV: Condom & Lubricant Programming-SD
Travel: International Travel	PREV: Medication assisted treatment-SD
Travel: International Travel	PREV: Not Disaggregated-SD
Travel: International Travel	PREV: PrEP-SD
Travel: International Travel	PREV: Violence Prevention and Response-SD
Travel: International Travel	PREV: VMMC-SD
Travel: International Travel	SE: Case Management-SD
Travel: International Travel	SE: Economic strengthening-SD
Travel: International Travel	SE: Education assistance-SD
Travel: International Travel	SE: Food and nutrition-SD
Travel: International Travel	SE: Psychosocial support-SD



Complete List of Very Unlikely Program Area/Cost Category Entries: Supplies- Reviews

COST CATEGORY	PROGRAM AREA	COST CATEGORY	PROGRAM AREA
Supplies: Pharmaceutical	ASP: Human resources for health-NSD	Supplies: Health- Non Pharmaceutical	ASP: Human resources for health-NSD
Supplies: Pharmaceutical	ASP: Laboratory systems strengthening-NSD	Supplies: Health- Non Pharmaceutical	ASP: Laboratory systems strengthening-NSD
Supplies: Pharmaceutical	ASP: Surveys, Surveillance, Research, & Evaluation (SRE)-NSD	Supplies: Health- Non Pharmaceutical	ASP: Surveys, Surveillance, Research, & Evaluation (SRE)-NSD
Supplies: Pharmaceutical	ASP: Health Management Information Systems (HMIS)-NSD	Supplies: Health- Non Pharmaceutical	ASP: Health Management Information Systems (HMIS)-NSD
Supplies: Pharmaceutical	ASP: Laws, regulations & policy environment-NSD	Supplies: Health- Non Pharmaceutical	ASP: Laws, regulations & policy environment-NSD
Supplies: Pharmaceutical	ASP: Management of Disease Control Programs-NSD	Supplies: Health- Non Pharmaceutical	ASP: Management of Disease Control Programs-NSD
Supplies: Pharmaceutical	ASP: Procurement & supply chain management-NSD	Supplies: Health- Non Pharmaceutical	ASP: Procurement & supply chain management-NSD
Supplies: Pharmaceutical	ASP: Public financial management strengthening-NSD	Supplies: Health- Non Pharmaceutical	ASP: Public financial management strengthening-NSD
Supplies: Pharmaceutical	HTS: Community-based testing-NSD		
Supplies: Pharmaceutical	HTS: Community-based testing-SD		
Supplies: Pharmaceutical	HTS: Facility-based testing-NSD		
Supplies: Pharmaceutical	HTS: Facility-based testing-SD		



Complete List of Very Unlikely Program Area/Cost Category Entries: Contractual - Reviews

COST CATEGORY	PROGRAM AREA	COST CATEGORY	PROGRAM AREA
Contractual: Contracted Health Care Workers- Clinical	C&T: HIV Clinical Services-NSD	Contractual: Contracted Health Care Workers- Ancillary	C&T: HIV Clinical Services-NSD
Contractual: Contracted Health Care Workers- Clinical	C&T: HIV Drugs-NSD	Contractual: Contracted Health Care Workers- Ancillary	C&T: HIV Drugs-NSD
Contractual: Contracted Health Care Workers- Clinical	C&T: HIV/TB-NSD	Contractual: Contracted Health Care Workers- Ancillary	C&T: HIV/TB-NSD
Contractual: Contracted Health Care Workers- Clinical	C&T: HIV Laboratory Services-NSD	Contractual: Contracted Health Care Workers- Ancillary	C&T: HIV Laboratory Services-NSD
Contractual: Contracted Health Care Workers- Clinical	HTS: Community-based testing-NSD	Contractual: Contracted Health Care Workers- Ancillary	HTS: Community-based testing- NSD
Contractual: Contracted Health Care Workers- Clinical	HTS: Facility-based testing-NSD	Contractual: Contracted Health Care Workers- Ancillary	HTS: Facility-based testing-NSD
Contractual: Contracted Health Care Workers- Clinical	PREV: Non-Biomedical HIV Prevention-NSD	Contractual: Contracted Health Care Workers- Ancillary	PREV: Non-Biomedical HIV Prevention-NSD
Contractual: Contracted Health Care Workers- Clinical	PREV: Condom & Lubricant Programming-NSD	Contractual: Contracted Health Care Workers- Ancillary	PREV: Condom & Lubricant Programming-NSD
Contractual: Contracted Health Care Workers- Clinical	PREV: Medication assisted treatment- NSD	Contractual: Contracted Health Care Workers- Ancillary	PREV: Medication assisted treatment-NSD
Contractual: Contracted Health Care Workers- Clinical	PREV: Not Disaggregated-NSD	Contractual: Contracted Health Care Workers- Ancillary	PREV: Not Disaggregated-NSD
Contractual: Contracted Health Care Workers- Clinical	PREV: PrEP-NSD	Contractual: Contracted Health Care Workers- Ancillary	PREV: PrEP-NSD
Contractual: Contracted Health Care Workers- Clinical	PREV: Violence Prevention and Response-NSD	Contractual: Contracted Health Care Workers- Ancillary	PREV: Violence Prevention and Response-NSD
Contractual: Contracted Health Care Workers- Clinical	PREV: VMMC-NSD	Contractual: Contracted Health Care Workers- Ancillary	PREV: VMMC-NSD
Contractual: Contracted Health Care Workers- Clinical	SE: Case Management-NSD	Contractual: Contracted Health Care Workers- Ancillary	SE: Case Management-NSD
Contractual: Contracted Health Care Workers- Clinical	SE: Economic strengthening-NSD	Contractual: Contracted Health Care Workers- Ancillary	SE: Economic strengthening-NSD
Contractual: Contracted Health Care Workers- Clinical	SE: Education assistance-NSD	Contractual: Contracted Health Care Workers- Ancillary	SE: Education assistance-NSD
Contractual: Contracted Health Care Workers- Clinical	SE: Food and nutrition-NSD	Contractual: Contracted Health Care Workers- Ancillary	SE: Food and nutrition-NSD
Contractual: Contracted Health Care Workers- Clinical	SE: Psychosocial support-NSD	Contractual: Contracted Health Care Workers- Ancillary	SE: Psychosocial support-NSD



Complete List of Very Unlikely Program Area/Cost Category Entries: Contruction - Reviews

COST CATEGORY	PROGRAM AREA
Construction	C&T: HIV Clinical Services-SD
Construction	C&T: HIV Drugs-SD
Construction	C&T: HIV/TB-SD
Construction	C&T: HIV Laboratory Services-SD
Construction	HTS: Community-based testing-SD
Construction	HTS: Facility-based testing-SD
Construction	PREV: Non-Biomedical HIV Prevention-SD
Construction	PREV: Condom & Lubricant Programming-SD
Construction	PREV: Medication assisted treatment-SD
Construction	PREV: Not Disaggregated-SD
Construction	PREV: PrEP-SD
Construction	PREV: Violence Prevention and Response-SD
Construction	PREV: VMMC-SD
Construction	SE: Case Management-SD
Construction	SE: Economic strengthening-SD
Construction	SE: Education assistance-SD
Construction	SE: Food and nutrition-SD
Construction	SE: Psychosocial support-SD



Complete List of Very Unlikely Program Area/Cost Category Entries: Training - Reviews

COST CATEGORY	PROGRAM AREA
Training	C&T: HIV Clinical Services-SD
Training	C&T: HIV Drugs-SD
Training	C&T: HIV/TB-SD
Training	C&T: HIV Laboratory Services-SD
Training	HTS: Community-based testing-SD
Training	HTS: Facility-based testing-SD
Training	PREV: Non-Biomedical HIV Prevention-SD
Training	PREV: Condom & Lubricant Programming-SD
Training	PREV: Medication assisted treatment-SD
Training	PREV: Not Disaggregated-SD
Training	PREV: PrEP-SD
Training	PREV: Violence Prevention and Response-SD
Training	PREV: VMMC-SD
Training	SE: Case Management-SD
Training	SE: Economic strengthening-SD
Training	SE: Education assistance-SD
Training	SE: Food and nutrition-SD
Training	SE: Psychosocial support-SD



Complete List of Very Unlikely Program Area/Cost Category Entries: Other - Reviews

COST CATEGORY	PROGRAM AREA
Other: Financial Support for Beneficiaries	ASP: Human resources for health-NSD
Other: Financial Support for Beneficiaries	ASP: Health Management Information Systems (HMIS)-NSD
Other: Financial Support for Beneficiaries	ASP: Surveys, Surveillance, Research, and Evaluation (SRE)-NSD
Other: Financial Support for Beneficiaries	ASP: Laboratory systems strengthening-NSD
Other: Financial Support for Beneficiaries	ASP: Laws, regulations & policy environment-NSD
Other: Financial Support for Beneficiaries	ASP: Management of Disease Control Programs-NSD
Other: Financial Support for Beneficiaries	ASP: Procurement & supply chain management-NSD
Other: Financial Support for Beneficiaries	ASP: Public financial management strengthening-NSD
Other: Financial Support for Beneficiaries	C&T: HIV Clinical Services-NSD
Other: Financial Support for Beneficiaries	C&T: HIV/TB-NSD
Other: Financial Support for Beneficiaries	C&T: HIV Drugs-NSD
Other: Financial Support for Beneficiaries	C&T: HIV Laboratory Services-NSD
Other: Financial Support for Beneficiaries	HTS: Community-based testing-NSD
Other: Financial Support for Beneficiaries	HTS: Facility-based testing-NSD
Other: Financial Support for Beneficiaries	PREV: Non-Biomedical HIV Prevention-NSD
Other: Financial Support for Beneficiaries	PREV: Condom & Lubricant Programming-NSD
Other: Financial Support for Beneficiaries	PREV: Medication assisted treatment-NSD
Other: Financial Support for Beneficiaries	PREV: Not Disaggregated-NSD
Other: Financial Support for Beneficiaries	PREV: PrEP-NSD
Other: Financial Support for Beneficiaries	PREV: Violence Prevention and Response-NSD
Other: Financial Support for Beneficiaries	PREV: VMMC-NSD
Other: Financial Support for Beneficiaries	SE: Case Management-NSD
Other: Financial Support for Beneficiaries	SE: Economic strengthening-NSD
Other: Financial Support for Beneficiaries	SE: Education assistance-NSD
Other: Financial Support for Beneficiaries	SE: Food and nutrition-NSD
Other: Financial Support for Beneficiaries	SE: Psychosocial support-NSD



Complete List of Very Unlikely Program Area/Cost Category Entries: Other - Reviews

COST CATEGORY	PROGRAM AREA	COST CATEGORY	PROGRAM AREA
Other: Other	ASP: Health Management Information Systems (HMIS)-NSD	Other: Other	PREV: Non-Biomedical HIV Prevention-NSD
Other: Other	ASP: Human resources for health-NSD	Other: Other	PREV: Non-Biomedical HIV Prevention-SD
Other: Other	ASP: Laboratory systems strengthening-NSD	Other: Other	PREV: Medication assisted treatment-NSD
Other: Other	ASP: Laws, regulations & policy environment-NSD	Other: Other	PREV: Medication assisted treatment-SD
Other: Other	ASP: Management of Disease Control Programs-NSD	Other: Other	PREV: Not Disaggregated-NSD
Other: Other	ASP: Procurement & supply chain management-NSD	Other: Other	PREV: Not Disaggregated-SD
Other: Other	ASP: Public financial management strengthening-NSD	Other: Other	PREV: Violence Prevention and Response-NSD
Other: Other	ASP: Surveys, Surveillance, Research & Evaluation (SRE)- NSD	Other: Other	PREV: Violence Prevention and Response-SD
Other: Other	C&T: HIV Clinical Services-NSD	Other: Other	PREV: VMMC-NSD
Other: Other	C&T: HIV Clinical Services-SD	Other: Other	PREV: VMMC-SD
Other: Other	C&T: HIV Drugs-NSD	Other: Other	PREV: PrEP-NSD
Other: Other	C&T: HIV Drugs-SD	Other: Other	PREV: PrEP-SD
Other: Other	C&T: HIV Laboratory Services-NSD	Other: Other	SE: Case Management-NSD
Other: Other	C&T: HIV Laboratory Services-SD	Other: Other	SE: Case Management-SD
Other: Other	C&T: HIV/TB-NSD	Other: Other	SE: Economic strengthening-NSD
Other: Other	C&T: HIV/TB-SD	Other: Other	SE: Economic strengthening-SD
Other: Other	HTS: Community-based testing-NSD	Other: Other	SE: Education assistance-NSD
Other: Other	HTS: Community-based testing-SD	Other: Other	SE: Education assistance-SD
Other: Other	HTS: Facility-based testing-NSD	Other: Other	SE: Food and nutrition-NSD
Other: Other	HTS: Facility-based testing-SD	Other: Other	SE: Food and nutrition-SD
		Other: Other	SE: Psychosocial support-NSD
		Other: Other	SE: Psychosocial support-SD



Appendix C: Full List of Unlikely Combinations of Program Area and Cost Category – Errors



Complete List of Very Unlikely Program Area/Cost Category Entries: Personnel: Salaries - Errors

COST CATEGORY	PROGRAM AREA	COST CATEGORY	PROGRAM AREA
	ASP: Health Management		ASP: Health Management
	Information Systems (HMIS)-		Information Systems (HMIS)-
Personnel: Salaries- Health Care Workers- Clinical	NSD	Personnel: Salaries- Health Care Workers- Ancillary	NSD
	ASP: Human resources for		ASP: Human resources for
Personnel: Salaries- Health Care Workers- Clinical	health-NSD	Personnel: Salaries- Health Care Workers- Ancillary	health-NSD
	ASP: Laboratory systems		ASP: Laboratory systems
Personnel: Salaries- Health Care Workers- Clinical	strengthening-NSD	Personnel: Salaries- Health Care Workers- Ancillary	strengthening-NSD
	ASP: Laws, regulations & policy		ASP: Laws, regulations &
Personnel: Salaries- Health Care Workers- Clinical	environment-NSD	Personnel: Salaries- Health Care Workers- Ancillary	policy environment-NSD
Dereannel, Selerice, Health Care Workers, Clinical	ASP: Management of Disease	Dereenady Selection, Health Care Workers, Anailler,	ASP: Management of Disease
Personnel: Salaries- Health Care Workers- Clinical	Control Programs-NSD	Personnel: Salaries- Health Care Workers- Ancillary	Control Programs-NSD
Personnel: Salaries- Health Care Workers- Clinical	ASP: Procurement & supply chain management-NSD	Personnel: Salaries- Health Care Workers- Ancillary	ASP: Procurement & supply chain management-NSD
		Personnel. Salanes- Health Care Workers- Ancinary	ASP: Public financial
	ASP: Public financial		management strengthening-
Personnel: Salaries- Health Care Workers- Clinical		Personnel: Salaries- Health Care Workers- Ancillary	NSD
Personnel: Salaries- Health Care Workers- Clinical	PM: IM Close-out costs-NSD	Personnel: Salaries- Health Care Workers- Ancillary	PM: IM Close-out costs-NSD
	PM: IM Program Management-		PM: IM Program
Personnel: Salaries- Health Care Workers- Clinical	NSD	Personnel: Salaries- Health Care Workers- Ancillary	Management-NSD
	PM: USG Program Management-	· · · · · · · · · · · · · · · · · · ·	PM: USG Program
Personnel: Salaries- Health Care Workers- Clinical	NSD	Personnel: Salaries- Health Care Workers- Ancillary	Management-NSD



Complete List of Very Unlikely Program Area/Cost Category Entries: Personnel: Supplies - Errors

COST CATEGORY	PROGRAM AREA	COST CATEGORY	PROGRAM AREA
Supplies: Pharmaceutical	PM: IM Close-out costs-NSD	Supplies: Health- Non Pharmaceutical	PM: IM Close-out costs-NSD
Supplies: Pharmaceutical	PM: IM Program Management-NSD	Supplies: Health- Non Pharmaceutical	PM: IM Program Management-NSD
Supplies: Pharmaceutical	PM: USG Program Management-NSD	Supplies: Health- Non Pharmaceutical	PM: USG Program Management-NSD



Complete List of Very Unlikely Program Area/Cost Category Entries: Personnel: Contractual - Errors

COST CATEGORY	PROGRAM AREA	COST CATEGORY	PROGRAM AREA
Contractual: Contracted Health Care Workers- Clinical	ASP: Human resources for health-NSD	Contractual: Contracted Health Care Workers- Ancillary	ASP: Human resources for health-NSD
Contractual: Contracted Health Care Workers- Clinical	ASP: Health Management Information Systems (HMIS)- NSD	Contractual: Contracted Health Care Workers- Ancillary	ASP: Health Management Information Systems (HMIS)-NSD
Contractual: Contracted Health Care Workers- Clinical	ASP: Surveys, Surveillance, Research, and Evaluation (SRE)-NSD	Contractual: Contracted Health Care Workers- Ancillary	ASP: Surveys, Surveillance, Research, and Evaluation (SRE)-NSD
Contractual: Contracted Health Care Workers- Clinical	ASP: Laboratory systems strengthening-NSD	Contractual: Contracted Health Care Workers- Ancillary	ASP: Laboratory systems strengthening-NSD
Contractual: Contracted Health Care Workers- Clinical	ASP: Laws, regulations & policy environment-NSD	Contractual: Contracted Health Care Workers- Ancillary	ASP: Laws, regulations & policy environment-NSD
Contractual: Contracted Health Care Workers- Clinical	ASP: Management of Disease Control Programs-NSD	Contractual: Contracted Health Care Workers- Ancillary	ASP: Management of Disease Control Programs-NSD
Contractual: Contracted Health Care Workers- Clinical	ASP: Procurement & supply chain management-NSD	Contractual: Contracted Health Care Workers- Ancillary	ASP: Procurement & supply chain management-NSD
Contractual: Contracted Health Care Workers- Clinical	ASP: Public financial management strengthening-NSD	Contractual: Contracted Health Care Workers- Ancillary	ASP: Public financial management strengthening-NSD
Contractual: Contracted Health Care Workers- Clinical	PM: IM Close-out costs-NSD	Contractual: Contracted Health Care Workers- Ancillary	PM: IM Close-out costs-NSD
Contractual: Contracted Health Care Workers- Clinical	PM: IM Program Management-NSD	Contractual: Contracted Health Care Workers- Ancillary	PM: IM Program Management-NSD
Contractual: Contracted Health Care Workers- Clinical	PM: USG Program Management-NSD	Contractual: Contracted Health Care Workers- Ancillary	PM: USG Program Management-NSD
Contractual: Contracted Interventions	PM : IM Close-out costs-NSD	Contractual: Contracted Interventions	PM: USG Program Management-NSD
Contractual: Contracted Interventions	PM: IM Program Management-NSD		



Complete List of Very Unlikely Program Area/Cost Category Entries: Indirect Costs- Errors

COST CATEGORY	PROGRAM AREA	COST CATEGORY	PROGRAM AREA
Indirect Costs	ASP: Health Management Information Systems (HMIS)-NSD	Indirect Costs	PREV: Condom & Lubricant Programming-NSD
Indirect Costs	ASP: Human resources for health-NSD	Indirect Costs	PREV: Condom & Lubricant Programming-SD
Indirect Costs	ASP: Laboratory systems strengthening-NSD	Indirect Costs	PREV: Medication assisted treatment-NSD
Indirect Costs	ASP: Laws, regulations & policy environment-NSD	Indirect Costs	PREV: Medication assisted treatment-SD
Indirect Costs	ASP: Management of Disease Control Programs-NSD	Indirect Costs	PREV: Not Disaggregated-NSD
Indirect Costs	ASP: Procurement & supply chain management-NSD	Indirect Costs	PREV: Not Disaggregated-SD
Indirect Costs	ASP: Public financial management strengthening-NSD	Indirect Costs	PREV: Violence Prevention and Response-NSD
Indirect Costs	ASP: Surveys, Surveillance, Research, & Evaluation (SRE)-NSD	Indirect Costs	PREV: Violence Prevention and Response-SD
Indirect Costs	C&T: HIV Clinical Services-NSD	Indirect Costs	PREV: VMMC-NSD
Indirect Costs	C&T: HIV Clinical Services-SD	Indirect Costs	PREV: VMMC-SD
Indirect Costs	C&T: HIV Drugs-NSD	Indirect Costs	PREV: PrEP-NSD
Indirect Costs	C&T: HIV Drugs-SD	Indirect Costs	PREV: PrEP-SD
Indirect Costs	C&T: HIV Laboratory Services-NSD	Indirect Costs	SE: Case Management-NSD
Indirect Costs	C&T: HIV Laboratory Services-SD	Indirect Costs	SE: Case Management-SD
Indirect Costs	C&T: HIV/TB-NSD	Indirect Costs	SE: Economic strengthening-NSD
Indirect Costs	C&T: HIV/TB-SD	Indirect Costs	SE: Economic strengthening-SD
Indirect Costs	HTS: Community-based testing-NSD	Indirect Costs	SE: Education assistance-NSD
Indirect Costs	HTS: Community-based testing-SD	Indirect Costs	SE: Education assistance-SD
Indirect Costs	HTS: Facility-based testing-NSD	Indirect Costs	SE: Food and nutrition-NSD
Indirect Costs	HTS: Facility-based testing-SD	Indirect Costs	SE: Food and nutrition-SD
Indirect Costs	PREV: Non-Biomedical HIV Prevention-NSD	Indirect Costs	SE: Psychosocial support-NSD
Indirect Costs	PREV: Non-Biomedical HIV Prevention-SD	Indirect Costs	SE: Psychosocial support-SD

